

(formerly known Shrem Financial Private Limited) (Investment Manager to Shrem InvIT)

November 14, 2023

The Listing Department, National Stock Exchange of India Limited Exchange Plaza, C-1, Block G, Bandra Kurla Complex, Bandra (E), Mumbai - 400 051

Ref: Scrip Name: SHREMINVIT

Sub: Report for the half year ended September 30, 2023

Dear Sir/Madam,

Pursuant to the Regulation 23 of SEBI (Infrastructure Investment Trusts) Regulations, 2014, as amended, please find attached the report of Shrem InvIT for the half year ended September 30, 2023.

You are requested to take the same on record.

Thanking you

Yours faithfully,

For Shrem Infra Investment Manager Private Limited (formerly known Shrem Financial Private Limited) (Investment Manager to Shrem InvIT)

Nikhil Pareek Director

DIN: 07083015

Strenit InvIT

Shrem Infra Investment Manager Private Limited

(formerly known Shrem Financial Private Limited)
(Investment Manager to Shrem InvIT)

HALF YEARLY REPORT HALF YEAR ENDED SEPTEMBER 30, 2023

We, Shrem Infra Investment Manager Private Limited (formerly Shrem Financial Private Limited), Investment Manager ("IM") of Shrem InvIT ("InvIT/Trust") do hereby submit the half yearly report for the period ended September 30, 2023.

1. Investment Manager's brief report of activities of the InvIT and summary of the unaudited consolidated financial statements for the half year end:

The InvIT has been settled by Shrem Infra Invest Private Limited (Formerly Know Shrem Infra Structure Private Limited) (the "Sponsor") pursuant to the Trust Deed in Mumbai, India. as an irrevocable trust in accordance with the Trusts Act,1882. The InvIT has been registered with SEBI as an infrastructure investment trust under the SEBI (Infrastructure Investment Trust) Regulations, 2014 (Registration Number: IN/InvIT/20-21/0017). The InvIT is set-up for the purposes of carrying on the activity of an infrastructure investment trust and for making investments in the infrastructure projects SPVs or securities of Indian companies engaged in the infrastructure sector, as may be permitted, in accordance with the SEBI (Infrastructure Investment Trust) Regulations, 2014 ('the InvIT Regulations'). The InvIT is listed on National Stock Exchange since September 22, 2021.

At present the InvIT owns, operates, and maintains the portfolio of 34 operational SPVs. These 34 projects offer geographical diversification as they are spread across nine states viz. Madhya Pradesh, Maharashtra, Uttar Pradesh, Karnataka, Gujarat, Jharkhand, Andhra Pradesh, Odisha and Chhattisgarh. Further, these roads are operated and maintained pursuant to concessions granted by the NHAI, MoRTH and other State Authorities.

The summary of the unaudited standalone and consolidated financial results of the InvIT along with Limited Review Report are annexed herewith as "Annexure A".

2. Brief details of all the assets of the Trust, project-wise:

Project wise brief details of all the assets of the Trust are annexed herewith as "Annexure B".

3. Details of revenue during the period, project-wise from the underlying projects:

Details of Project wise revenue from the underlying assets are annexed herewith as "Annexure \mathbb{C} ".

4. Brief summary of the of the valuation as per full valuation report as at the end of the period:

Since the InvIT is privately listed, the valuation report required to be obtained annually as per the regulations 20 of the InvIT Regulations. Therefore, this clause is not applicable for the period ended September 30, 2023 However, We hereby enclosed Valuation report dated 30th June, 2023 herewith as "Annexure D".

Strem.

Shrem Infra Investment Manager Private Limited

(formerly known Shrem Financial Private Limited)
(Investment Manager to Shrem InvIT)

5. Any information or report pertaining to the specific sector or sub-sector that may be relevant for an investor to invest in units of the InvIT:

The InvIT is focusing only on infrastructure road assets. At present, infra road assets worth more than Rs. 2 Lakh Cores are available in the market (Source: Report issued by Care Edge Ratings dated September 28, 2023) which makes it a huge market to InvIT.

- 6. Details of changes during the period pertaining to:
- a. Addition and divestment of assets including the identity of the buyers or sellers, purchase or sale prices and brief details of valuation for such transactions.:

During the period under review, Shrem InvIT has completed the acquisition of below mentioned road projects (SPVs) from Dilip Buildcon Ltd. and its affiliates, by acquiring the balance 51% of the shareholding and debt:

- i. DBL Chandikhole Bhadrak Highways Limited, and
- ii. DBL Rewa Sidhi Highways Private Limited

Further, the InvIT as on date also acquired following road projects (SPVs)

- i. DBL Bangalore Nidagatta Highways Private Limited-100%
- ii. DBL Nidagatta Mysore Highways Private Limited- 49%
- iii. Pathrapali-Kathaghora Highways Private Limited- 49%
- b. Valuation of assets and NAV (as per the full valuation reports).:

Since the InvIT is privately listed, the valuation report is required to be obtained annually as per the regulations 20 of the InvIT Regulations. Therefore, this clause is not applicable for the period ended September 30, 2023. However, the InvIT has obtained the valuation report as on 30th June, 2023 for issuance of its units on preferential basis. The details of valuation of assets and NAV are provided here below:

(Rs. in Crore)

Particulars	Book Value	Fair Value
A. Assets	11,001.26	11,956.97
B. Liabilities (at book value)	5,972.93	5,990.10
C. Net Asset Value (A-B)	5,028.33	5,966.87
D. Number of units	55.61	55.61
E. NAV (C/D) (Per Unit)	90.42	107.29

c. Borrowings or repayment of borrowings (standalone and consolidated).

Details of Borrowings and its repayment of borrowings (standalone and consolidated) as on 30.09.2023 is given herewith:

Particulars	Opening Balance	Addition during the year	Repaid during the year	Rs. in Lakhs, Closing Balance
Secured Loan	6,09,950.95	1,26,890.91	20,877.30	7,15,964.5
Unsecured Loan	Jang Sangaran Sangar			-



(formerly known Shrem Financial Private Limited)
(Investment Manager to Shrem InvIT)

Consolidated: (Rs. in Lakhs)

Particulars	Opening Balance	Received during the year	Repaid during the year	Closing Balance
Secured Loan	6,09,950.95	1,26,890.91	20,877.30	7,15,964.56
Unsecured Loan	-	-		-

d. Credit rating:

Shrem InvIT enjoys a long-term debt rating of AAA (Stable) by India Ratings and Research, a Fitch Group company, which signifies highest safety. This inter alia is on account robust cashflow cover, cash pooling benefit and structural features of InvIT.

e. Sponsor, Investment Manager, Trustee, valuer, directors of the Trustee or Investment Manager or sponsor, etc.

There has been no change in Sponsor, Investment Manager, Trustee, valuer of the InvIT and directors of Trustee, Investment Manager and Sponsor, etc.

Nevertheless, kindly note that during the period under review the name of the Investment Manager and Sponsor is changed. Details are given below:

Details	Old name	New name	With effect from
Investment Manager	Shrem Financial Private Limited	Shrem Infra Investment Manager Private Limited	12.09.2023
Sponsor	Shrem Infra Structure Private Limited	Shrem Infra Invest Private Limited.	29.09.2023

The details of Board of Directors as on 30.09.2023:

Investment Manager:

Sr. No.	Name of Director	DIN	Date of appointment
1	Mr. Nitan Chhatwal	00115575	February 1, 2019
2	Mrs. Smita Nitan Chhatwal	00116943	February 1, 2019
3	Mr. Nikhil Pareek	07083015	January 30, 2020
4	Mr. Pradeep Singh	00304825	December 29, 2020
5	Mr. Suneet Shriniwas Maheshwari	00420952	December 29, 2020
6	Mr. Anurag Kumar Sachan	08197908	December 29, 2020



(formerly known Shrem Financial Private Limited)
(Investment Manager to Shrem InvIT)

Trustee:

Sr. No.	Name of Director	DIN	Date of appointment
1	Ms. Deepa Rath	09163254	May 1, 2021
2	Mr. Rajesh Kumar Dahiya	07508488	July 11, 2018
3	Mr. Ganesh Sankaran	07580955	April 18, 2019

Ms. Deepa Rath is the Managing Director & CEO w.e.f. May 1, 2021.

Sponsor:

Sr. No.	Name of Director	DIN	Date of appointment
1	Mr. Nitan Chhatwal	00115575	June 1, 2019
2	Mr. Smita Nitan Chhatwal	00116943	June 1, 2019
3	Ms. Krishani Nitan Chhatwal	02919669	February 23, 2017
4	Mr. Shyam Sunder Malani	03182609	March 21, 2014

f. Clauses in trust deed, investment management agreement or any other agreement entered into pertaining to activities of InvIT.

During the half year ended September 30, 2023, there was no changes in the clauses of trust deed, Investment Management Agreement or any other agreement entered into pertaining to activities of InvIT.

g. Any regulatory changes that has impacted or may impact cash flows of the underlying projects.

During the reporting period there were no regulatory changes which had impacted or may impact the cash flows of the underlying projects.

h. Change in material contracts or any new risk in performance of any contract pertaining to the InvIT.

During the year under review there were no change in material contract or any new risk in performance of any pertaining to the InvIT.

i. Any legal proceedings which may have significant bearing on the activities or revenues or cash flows of the InvIT.

During the year under review, there was no legal proceeding which may have significant bearing of the activities or revenues or cash flows of the InvIT.

j. Any other material change during the year.

Except otherwise specified, there were no material change during the period under review.

Streni

Shrem Infra Investment Manager Private Limited

(formerly known Shrem Financial Private Limited)
(Investment Manager to Shrem InvIT)

7. Revenue of the InvIT for the last 5 years, project-wise.

Project-wise revenue of the Trust from 16.09.2021 till 30.09.2023 is annexed herewith as "Annexure-E".

8. Update on development of under-construction projects, if any.

As on 30th September, 2023, there were no under construction project.

9. Details of outstanding borrowings and deferred payments of InvIT including any credit rating(s), debt maturity profile, gearing ratios of the InvIT on a consolidated and standalone basis as at the end of the half year:

Details of outstanding borrowings and deferred payments of InvIT including any credit rating(s), debt maturity profile, gearing ratios/ leverage ratio of the InvIT on a consolidated and standalone basis as at the end of the half year is annexed as "Annexure-F".

10. The total operating expenses of the InvIT along with detailed break-up, including all fees and charges paid to the Investment Manager and any other parties, if any during the year:

Details of the Total operating expenses of the InvIT along with detailed break-up, including all fees and charges paid to the Investment Manager and any other parties, if any during the half Year is provided in "Annexure-G".

11. Past performance of the InvIT with respect to unit price, distributions made and yield for the last 5 years, as applicable:

The InvIT has been listed since September 22, 2021.

Particulars	Half year 2023-24	FY 2022-23	Half year 2022-23	FY 2021-22
Unit Price at the beginning of the period (NSE Closing Price)	114.00	103.00	103.00	100.00
Unit Price at the end of the period (NSE Closing Price)	114.00	114.00	104.00	103.00
Highest Unit Price	114.00	114.00	104.00	104.25
Lowest Unit Price	114.00	101.00	101.00	100.00

Details of the distribution made in the past:

Particulars	Half year 2023-24	FY 2022-23	Half year 2022-23	FY 2021-22
Distributions made for the period	5.900	13.854	6.954	7.468
Yield (Annualised)	-	*26.52%	-	#21.13%

^{*}Note: Distribution Made on May 15, 2023 of Rs. 15,015 Lakhs has not been considered as the yield is required for March 31 and April 1.

^{*}Note: Distribution Made on May 06, 2022 of Rs. 13,292 Lakhs has not been considered as the yield is required for March 31 and April 1.



(formerly known Shrem Financial Private Limited)
(Investment Manager to Shrem InvIT)

12. Unit price quoted on the exchange at the beginning and end of the half year, the highest and lowest unit price and the average daily volume traded during the half year:

Unit price at the beginning of the half year i.e. 01.04.2023 (closing price)	114.00
Unit price at the end of the half year i.e. 30.09.2023 (closing price)	114.00
Highest price during the half year	114.00
Lowest price during the half year	114.00

Average Daily Volume Traded: During the half year ended 30th September,2023, the units of the Trust is not traded through market.

13. Details of all related party transactions during the half year, value of which exceeds five per cent. of value of the InvIT assets:

A summary of the Related Party Transactions during the half year under review, value of which exceeds the 5% of the value of InvIT (Assets):

Sr. No.	Transaction	Party involved				Amount in Lakhs	
1	Investment Made in NCD's	DBL Limit		Mysore	Highways	Private	1,04,906.00

14. Details regarding the monies lent by the InvIT to the holding company or the special purpose vehicle in which it has investment in:

Details regarding the monies lent by the InvIT to the special purpose vehicles (SPVs) in which it has investment is given here below.

Sr. No.	Name of the Special Purpose Vehicle	Outstanding as on 30.09.2023 (Amount in Lakhs)
1	DBL Ashoknagar Vidisha Tollways Limited	1,757.00
2	DBL Bankhlafata Dogawa Tollways Limited	1,291.00
3	DBL Betul Sarni Tollways Limited	15,255.80
4	DBL Hassan Periyapatna Tollways Limited	3,501.00
5	DBL Hata Dargawon Tollways Limited	4,125.00
6	DBL Hirekerur Ranibennur Tollways Limited	2,854.93
7	DBL Jaora Sailana Tollways Limited	1,930.00
8	DBL Mundargi Harapanahalli Tollways Limited	1,267.00
9	DBL Mundi Sanawad Tollways Limited	2,478.00
10	DBL Nadiad Modasa Tollways Limited	1,000.00
11	DBL Patan Rehli Tollways Limited	9,790.07
12	DBL Sardarpur Badnawar Tollways Limited	3,593.00
13	DBL Silwani Sultanganj Tollways Limited	1,200.00



(formerly known Shrem Financial Private Limited)
(Investment Manager to Shrem InvIT)

14	DBL Sitamau Suwasara Tollways Limited	500.00
15	DBL Tikamgarh Nowgaon Tollways Limited	2,327.00
16	Jalpa Devi Tollways Limited	38,325.00
17	DBL Uchera Nagod Tollways Limited	1,000.00
18	DBL Anandapuram Anakapalli Highways Private Limited	75,372.00
19	DBL Sangli Borgaon Highways Limited	46,706.00
20	DBL Bellary Byrapura Highways Private Limited	36,194.00
21	DBL Gorhar Khairatunda Highways Private Limited	32,356.00
22	DBL Kalmath Zaraph Highways Limited	14,710.00
23	DBL Lucknow Sultanpur Highways Limited	53,140.00
24	DBL Mahagaon Yavatmal Highways Private Limited	18,047.00
25	DBL Tuljapur Ausa Highways Limited	10,811.00
26	DBL Wardha Butibori Highways Private Limited	10,944.00
27	DBL Yavatmal Wardha Highways Private Limited	14,041.84
28	DBL Byrapura Challakere Highways Pvt Ltd	17,110.00
29	DBL Chandikhole Bhadrak Highways Ltd	63,589.00
30	DBL Rewa Sidhi Highways Pvt Ltd	41,667.00
31	DBL Bangalore Nidagatta Highways Pvt Ltd	94,715.00
32	DBL Nidagatta Mysore Highways Private Ltd	1,07,351.26
	Total	7,28,948.90

15. Details of issue and buyback of units during the year, if any:

During the period under review, the InvIT has not bought back any units.

16. Brief details of material and price sensitive information:

Except otherwise disclosed to the stock exchange from time to time, during the period under review, there were no material and price sensitive information to be disclosed for the InvIT.

17. Brief details of material litigations and regulatory actions, which are pending, against the InvIT, sponsor(s), Investment Manager, Project Manager(s), or any of their associates and the Trustee if any, as at the end of the year:

Brief details of material litigations and regulatory actions, which are pending, against the InvIT, sponsor(s), Investment Manager, Project Manager(s), or any of their associates and the Trustee if any, as at the end of the period are provided as "Annexure H".

18. Risk factors:

Details of the risk factors are attached as "Annexure I".



(formerly known Shrem Financial Private Limited)
(Investment Manager to Shrem InvIT)

19. Information of the contact person of the InvIT:

Ms. Ilaa J Udeshi Compliance Officer 1001, Viraj Towers, Junction off Andheri Kurla Road, Western Express Highway near Land Mark Building, Andheri (East), Mumbai – 400093.

Tel: 022 4228 5500

Email: complianceteam@shrem.in Website: www.shreminvit.com

For Shrem Infra Investment Manager Private Limited (formerly known Shrem Financial Private Limited) (Investment Manager to Shrem InvIT)

Nikhil Pareek Director

DIN: 07083015



2nd Floor, Kapur House. Paranjape B Scheme Road No.1, Vile Parle (E). Mumbai 400057 T: 91 22 2663 3500 www.mmchitale.com

Independent Auditor's Review Report on the Quarterly and Half-yearly Unaudited Standalone interim Financial Information of the Trust Pursuant to the Regulation 23 of the SEBI (Infrastructure Investment Trusts) Regulations, 2014, as amended

The Board of Directors of

Shrem Infra Investment Manager Private Limited (Formerly known as Shrem Financial Private Limited as Investment Manager of Shrem InvIT)

Introduction

- 1. We have reviewed the accompanying statement of unaudited standalone interim financial information of Shrem InvIT ("the Trust"), consisting of the statement of profit and loss, explanatory notes thereto and the additional disclosures as required in Chapter 4 of Master Circular No. SEBI/HO/DDHS-PoD-2/P/CIR/2023/115 dated July 6, 2023 ("SEBI Master Circular") for the quarter and half year ended September 30, 2023 (the statement of profit and loss, explanatory notes and additional disclosures together referred to as "the Statement") attached herewith, being submitted by Shrem Infra Investment Manager Private Limited (Formerly known as Shrem Financial Private Limited) ("Investment Manager") pursuant to the requirements of Regulation 23 of the Securities and Exchange Board of India (Infrastructure Investment Trusts) Regulations, 2014 as amended ("SEBI Regulations"), read with the SEBI Master Circular.
- 2. This Statement, which is the responsibility of the Investment Manager and have been approved by the Board of Directors of the Investment Manager, has been prepared in accordance with recognition and measurement principles laid down in Indian Accounting Standards 34 "Interim Financial Reporting" (Ind AS 34), as prescribed under Section 133 of the Companies Act, 2013 ("the Act") as amended read with relevant rules issued thereunder and other accounting principles generally accepted in India and in compliance with SEBI Master Circular. Our responsibility is to express a conclusion on the Statement based on our review.

Scope of Review

3. We conducted our review of the Statement in accordance with the Standard on Review Engagements (SRE) 2410 - "Review of Interim Financial Information Performed by the Independent Auditor of the Entity" issued by the Institute of Chartered Accountants of India. This standard requires that we plan and perform the review to obtain moderate assurance as to whether the Statement is free from material misstatement. A review of interim financial information consists of making inquiries, primarily of Investment Manager personnel responsible for financial and accounting matters, and applying analytical and other review procedures. A review is substantially less in scope than an audit conducted in accordance with Standards on Auditing and consequently does not enable us to obtain assurance that we would become aware of all significant matters that might be identified in an audit. Accordingly, we do not express an audit opinion.



Conclusion

4. Based on our review conducted as above, nothing has come to our attention that causes us to believe that the accompanying Statement prepared in accordance with recognition and measurement principles laid down in the aforesaid Indian Accounting Standards (Ind AS') specified under Section 133 of the Companies Act, 2013, as amended, read with relevant rules issued thereunder and other accounting principles generally accepted in India and has not disclosed the information required to be disclosed in terms of Regulation 23 of the SEBI (Infrastructure Investment Trusts) Regulations, 2014 as amended, read with the SEBI Master Circular, including the manner in which it is to be disclosed, or that it contains any material misstatement.

For Mukund M. Chitale & Co Chartered Accountants Firm Reg. No. 106655W

Shitale_

(S.M. Chitale) Partner M. No. 111383

UDIN: 23111383BGTWOB6602

Place: Mumbai

Date: October 26, 2023

SHREM INVIT

SEBI Registration Number IN /InvIT/20-21/ 0017

UNAUDITED STANDALONE INTERIM FINANCIAL INFORMATION FOR THE QUARTER AND SIX MONTHS ENDED 30TH SEPTEMBER 2023

(Rs.in Lakhs) Quarter ended 30th Quarter ended 30th Quarter ended 30th Six Months ended 30th Six Months ended 30th Year ended 31st **Particulars** September, 2023 June, 2023 September, 2022 September, 2023 September, 2022 March, 2023 Unaudited Unaudited Unaudited Unaudited Unaudited Audited Income Revenue from Operations 26,588.16 33,099.40 12.969.04 59.687.56 22.319.61 57.668.33 Other income 1,913.05 1,297.96 1,191.52 3,211.01 2,296.56 6.290.30 Total Income (I) 28,501.21 34,397.36 14,160,56 62,898.57 24,616.17 63,958.63 Expenses Investment Manager Fees 404.67 404.67 287.50 809.34 575.00 1,247.90 Finance costs 13,726,40 12,310.46 6.053.14 26,036.86 11,168.31 27,619.10 Impairment in value of investments 2,799.64 2,799.64 9,714.48 5.599.28 9,714.48 32,701.65 Other expenses 47.15 68.13 2.357.22 115.28 2.970.29 1.373.08 Total expenses (II) 16,977.86 15,582.90 18,412.34 32,560.76 24,428.08 62,941.73 Profit/(loss)before exceptional items and tax (I-II) 11,523.35 18,814.46 (4,251.78)30,337.81 188.09 1,016.90 (IV) Exceptional items Profit / (loss) before tax (l) - (ll) 11,523.35 18,814.46 (4.251.78)30,337.81 188.09 1,016.90 Tax expenses (a) Current tax (b) Deferred tax (credit)/charge Profit /(Loss) for the year / period after tax (V - VI) 11,523.35 18.814.46 (4.251.78)30.337.81 188.09 1,016.90 (VIII) Profit/(loss) from discontinued operations Tax expenses of discontinued operations (IX) Profit/(loss) from discontinued operations (after tax) (VIII- IX) Profit/(loss) for the year/period XI= (VII+X) 11,523.35 18,814.46 (4,251.78)30.337.81 188.09 1,016.90 Other Comprehensive Income A (i) Items that will not be reclassified to profit or loss (ii) Income tax relating to items that will not be reclassified to profit or loss B (i) Items that will be reclassified to profit or loss (ii) Income tax relating to items that will be reclassified to profit or loss Total Comprehensive Income (XI + XII) 11,523.35 18,814.46 (4,251.78)30.337.81 188.09 1.016.90 (XIV) Earnings per unit (Issue Price per Unit is Rs. 100)# (1) Basic (in Rs) 2.07 3.38 (1.09)5.45 0.05 0.23 (2) Diluted (in Rs) 2.07 3.38 (1.09)5.45 0.05 0.23

Earning per unit for the interim period is not annualized.

SHREM INVIT

SEBI Registration Number IN /InvIT/20-21/0017

Notes to Standalone Interim Financial information for the quarter and half year ended 30th September, 2023

- The unaudited Standalone Interim Financial Information for the quarter and half year ended 30th September, 2023 have been reviewed by the audit committee of Shrem Infra Investment Manager Pvt Ltd (Investment Manager to Shrem InvIT) and subsequently approved by Board of Directors of Investment Manager at its meeting held on 26th October ,2023.
- 2. The statutory auditors of the InvIT have carried out the Limited Review of the Standalone interim financial information.
- 3. The Unaudited Standalone interim Financial Information comprises of Standalone Statement of profit and loss, explanatory notes thereto and the additional disclosures as required in Chapter 4 of Master Circular No. SEBI/HO/DDHS-PoD-2/P/CIR/2023/115 dated July 6, 2023 ("SEBI Master Circular") for the quarter and half year ended 30th September, 2023 being submitted by the Business Trust pursuant to the requirement of Regulation 23 of the SEBI (Infrastructure Investment Trusts) Regulations 2014, as amended from time to time read with SEBI circular.
- 4. The Board of Directors of the Investment Manager have declared Ninth distribution of Rs. 2.3400 per unit which comprises of Rs. 0.5489 per unit as Interest and Rs. 0.5500 per unit as Dividend and Rs. 1.2411 per unit as Return of Capital in its meeting held on 26th October, 2023.
- Shrem InvIT acquired the equity share capital of the following companies ('Project SPVs') during the quarter ended September 30, 2023:-
 - 51% stake in DBL Rewa Sidhi Highways Private Limited (NHAI) on 01st August, 2023 (49% stake acquired as on 31st March, 2023)
 - 51% stake in DBL Chandikhole Bhadrak Highways Limited (NHAI) on 01st August, 2023 (49% stake acquired as on 24th February, 2023)
 - 49% stake in DBL Nidagatta Mysore Highways Private Limited (NHAI) on 03rd August, 2023.

The Trust acquired 3 SPV companies during the quarter, as stated in para 5 above for total consideration of Rs. 20,410.27 Lakhs . The goodwill / gain from bargain purchase has been computed considering the equity value of the Project SPVs as on the acquisition date.

6. Shrem InvIT has entered into a Term Sheet with Dilip Buildcon Limited (DBL) and DBL Infra Assets Limited (DIAL) to acquire 10 road assets (of which 9 road assets has been acquired by Shrem InvIT upto 30th September,2023) owned by DBL and DIAL for a proposed consideration of Rs.2,34,900 Lakhs. As per the Term Sheet the definitive agreements was executed on 3rd March, 2022 subject to necessary approvals from the lenders and the Authorities and the proposed consideration may undergo change based on outcome of final due diligence and other aspects in that regard

- 7. The trust has reviewed the future discounted cash flows of the intangible assets (Toll Collection Rights) and financial assets of its subsidiaries. The recoverable amount is higher than the carrying amount of the assets except for the nine project assets and accordingly impairment in value of investments of Rs. 2,799.64 Lakhs and Rs. 5,599.28 Lakhs has been recognised in the statement of profit and loss for the quarter and half year ended 30th September, 2023 respectively.
- 8. Investors can view the results of the Trust on the Trust's website www.shreminvit.com or on National Stock Exchange (www.nseindia.com

Additional Disclosures as Required by Paragraph 6 of Annexure A to the Sebi Circular No. CIR/IMD/DF/127/2016

9. Statement of Contingent liabilities and Commitments

Particulars	Quarter ended 30th September, 2023	Year ended 31st March 2023	
Commitments	Refer Note 6 of Financial information	Refer Note 6 of Financial information	
Contingent Liabilities	NIL	NIL	

10. Statement of earning per unit

Particulars	Quarter ended 30th September, 2023	Quarter ended 30th June, 2023	Quarter ended 30th September, 2022	Six Months ended 30th September, 2023	Six Months ended 30th September, 2022	Year ended 31st March, 2023
	Unaudited	Unaudited	Unaudited	Unaudited	Unaudited	Audited
Profit / (loss) after tax for the period / year ended (Amount in Rs Lakhs) Weighted Average number of units outstanding for computation of basic and diluted earning per	11,523.35	18,814.46	(4,251.78)	30,337.81	188.09	1,016.90
unit (no in Lakhs)	5,561.25	5,561.25	3,904.70	5,561.25	3,904.70	4.330.34
Earnings per unit (basic and diluted) (Rs.per unit)# # Earning per unit for the interim period is not annualized.	2.07	3.38	(1.09)	5.45	0.05	0.23



11. Related Parties Transactions

A. List of related parties of Shrem Invit

Reporting Enterprise

Shrem Invit

List of related parties as on 30th September 2023

1) List of related parties as per the requirements of Ind AS 24 - "Related Party Disclosures" and as per Regulation 2(1)(zv) of the SEBI InvIT Regulations

Related parties where control exists

Subsidiary Companies

Shrem Tollways Private Limited

Shrem Infraventure Private Limited

Shrem Roadways Private Limited

Survavanshi Infrastructure Private Limited

DBL Nadiad Modasa Tollways Private Limited (Formerly known as DBL Nadiad Modasa Tollways Limited)

DBL Jaora-Sailana Tollways Limited

DBL Bankhlafata-Dogawa Tollways Limited

DBL Mundargi Harapanahalli Tollways Private Limited (Formerly known as DBL Mundargi Harapanahalli Tollways Limited)

DBL Hssasn- Periyapatna Tollways Limited

DBL Hirekerur Ranibennur Tollways Private Limited (Formerly known as DBL Hirekerur Ranibennur Tollways Limited)

DBL Sardarpur Badnawar Tollways Limited

DBL Silwani - Sultanganj Tollways Limited

DBL Mundisanawad Tollways Limited

DBL Sitamau- Suwasara Tollways Limited

DBL Uchera-Nagod Tollways Limited

DBL Ashoknagar-Vidisha Tollways Private Limited(Formerly known as DBL Ashoknagar-Vidisha Tollways Limited)

DBL Betul-Sarni Tollways Private Limited (Formerly known as DBL Betul-Sarni Tollways Limited)

DBL Tikamgarh- Nowgaon Tollways Limited

DBL Hatadargawon Tollways Limited

DBL Patanrehli Tollways Limited

Jalpadevi Tollways Limited

DBL Anandapuram Anakapalli Highways Private Limited (From 31st October 2022)

DBL Gorhar Khairatunda Highways Private Limited (From 31st October 2022)

DBL Sangli Borgaon Highways Limited (From 31st October 2022)

DBL Bellary Byrapura Highways Private Limited (From 31st October 2022)

DBL Luknow Sultanpur Highways Limited

DBL Kalmath Zarap Highways Limited

DBL Yavatmal Wardha Highways Private Limited

DBL Mahagaon Yavatmal Highways Private Limited

DBL Wardha Butibori Highways Private Limited

DBL Tuljapur Ausa Highways Limited

DBL Byrapura Challakere Highways Pvt Ltd (From 31st March 2023)

DBL Chandikhole Bhadrak Highways Ltd (From O1st August 2023)

DBL Rewa Sidhi Highways Pvt Ltd (From O1st August 2023)



Associate Companies

DBL Bangalore Nidagatta Highways Pvt Ltd
DBL Nidagatta Mysore Highways Private Ltd.-NCD (From O3rd August 2023)

In

A) Parties to the InvIT

Shrem Infra Invest Private Limited (Formerly known as Shrem Infra Structure Private Limited) (Sponsor)

Shrem Infra Investment manger Private Limited (Formerly known as Shrem Financial Private Limited)(Investment Manager)

Axis Trustee Services Limited (Trustee)

Shrem Road Projects Private Limited (Project Manager)

B) Director of the parties to the trust specified in category II (A) above

(i) Shrem Infra Invest Private Limited (Sponsor)

Nitan Chhatwal Smita Nitan Chhatwal Krishani Nitan Chhatwal Shyam Sunder Malani

(ii) Shrem Infra Investment manger Private Limited (Investment Manager)

Nitan Chhatwal Smita Nitan Chhatwal Nikhil Pareek

(iii)Shrem Road Projects Pvt. Ltd. (Project Manager)

Piyush Sheetalchand Jain Vineet taparia

(iv) Axis Trustee Services Limited (Trustee)

Rajesh Kumar Dahiya (Director) Ganesh Sankaran (Director) Deepa Rath (MD & CEO)

C) Promoters of the parties to the trust specified in category II (A) above

(i) Shrem Infra Invest Private Limited (Sponsor)

Chhatwal Group Trust Shrem Impex Pvt Ltd

(ii) Shrem Infra Investment manger Private Limited (Investment Manager)

Chhatwal Group Trust Nitan Chhatwal Hitesh Chhatwal

(iii)Shrem Road Projects Pvt. Ltd. (Project Manager)

Chhatwal Group Trust Nitan Chhatwal Hitesh Chhatwal

d) Entity having significant Influence

Shrem Investment Private Limited R S Infra Advisors and Consultant LLP

e) Directors and KMP having significant Influence over entity

Shrem Enterprises Private Limited (formerly known as Shrem Offshore Wind Private Limited)



Sr No			2					
	Transactions	Name of Related Parties	Quarter ended 30th September, 2023	Quarter ended 30th June, 2023	Quarter ended 30th September, 2022	Six Months ended 30th September, 2023	Six Months ended 30th September, 2022	Year ended 31st Ma 2023
1	Income							
	Interest income on Loan and advance	Subsidiary						
	mercar meanie on Loan and advance	Shrem Roadways Private Limited	2					2
		DBL Ashoknagar Vidisha Tollways Private Limited	0.04		0.94	0.04	2.21	11
		DBL Uchera Nagod Tollways Limited	-	-	• • • • • • • • • • • • • • • • • • • •	0.04	0.34	,
		DBL Sitamau Suwasara Tollways Limited	-	7	0.15		0.18	Č
		Jalpa Devi Tollways Limited	8.03	6.72	14.12	14.75	94.46	9
		DBL Betul Sarni Tollways Private Limited	107.53	101.70	69.26	209.23	138.86	32
		DBL Hata Dargawon Tollways Limited DBL Silwani Sultanganj Tollways Limited	10.66	10.00	15.41	20.66	28.98	5
		DBL Mundi Sanawad Tollways Limited	11.07	10.04	2.41 18.66	0.25 21.11	3.53	
		DBL Sardarpur Badnawar Toliways Limited	73.42	79.39	75.24	152.81	41.38 152.34	7 30
		DBL Nadiad Modasa Tollways Private Limited	0.42	0.69	0.58	1.11	6.33	30
		DBL Patan Rehli Tollways Limited	20.06	19.56	60.38	39.62	129.70	20
		DBL Tikamgarh Nowgaon Tollways Limited	0.05		0.13	0.05	2.27	
		DBL Bankhlafata Dogawa Tollways Limited DBL Jaora Sailana Tollways Limited	7.19	5.03	3.09	12.22	4.22	
		DBL Mundargi Harapanahalli Tollways Private Limited	3.73	2.54	3.82	2.54	11.42	1
		DBL Hassan Periyapatna Tollways Limited	12.45	2.58 9.42	13.14	6.31	22.55	2
		DBL Hirekerur Ranibennur Tollways Private Limited	51.82	47.61	13.80	21.87	26.20	.3
		DBL Anandapuram Anakapalli Highways Private Limited	45.63	91.03	47.58	99.43 136.66	90.34	17
		DBL Sangli Borgaon Highways Limited	59.70	61.59	1927	121.29	2	14
		DBL Bellary Byrapura Highways Private Limited	0.21	1.61	190	1.82		3
		DBL Gorhar Khairatunda Highways Private Limited	0.08	0.05		0.13		
		DBL Mahagaon Yavatmal Highways Private Limited	1.60	2.49		4.09		
		DBL Lucknow Sultanpur Highways Limited DBL Kalmath Zaraph Highways Limited	7.37	11.99	2.97	19.36	3.27	2
		DBL Yavatmal Wardha Highways Private Limited	0.04		95.80	0.04	184.59	22
		DBL Tuljapur Ausa Highways Limited	4.21 0.83	0.16 3.05	**	4.37	0.42	
		DBL Wardha Butibori Highways Private Limited	18.27	6.91		3.88 25.18	11.07	1
		DBL Chandikhole Bhadrak Highways Private Ltd	262.00	283.72	_	545.72	-	10
		DBL Rewa Sidhi Highways Private Limited	1.91	0.01		1.92		10
		DBL BYRAPURA CHALLAKERE HIGHWAYS PVT LTD	0.60		- ***	0.60		87
		Associate DBL Bangalore Nidagatta Highways Private Ltd	11.86	8.85		20.71		
		DBL NIDAGATTA MYSORE HIGHWAYS PRIVATE LIMITED	99.82	-		99.82		0
			820.60	766.98	437.48	1,587.58	954.67	1,891
	Interest Income on NCDs	Subsidiary						
		DBL Ashoknagar Vidisha Tollways Private Limited	61.05	74.04	82.60	135.09	173.54	
								32
		Jalpa Devi Tollways Limited	1,374.01	1,390.18	1,612.61	2,764.19	3,194.34	
		DBL Betul Sarni Tollways Private Limited	330.35	392.76	414.66	723.11	3,194.34 835.64	6,16
		DBL Betul Sarni Tollways Private Limited DBL Hata Dargawon Tollways Limited	330.35 141.02	392.76 147.83	414.66 166.17	723.11 288.85	3,194.34 835.64 329.14	6,16 1,62 63
		DBL Betul Sarni Tollways Private Limited DBL Hata Dargawon Tollways Limited DBL Silwani Sultanganj Tollways Limited	330.35 141.02 42.37	392.76 147.83 42.51	414.66 166.17 63.00	723.11 288.85 84.88	3,194.34 835.64 329.14 125.84	6,16 1,62 63 21
		DBL Betul Sarni Tollways Private Limited DBL Hata Dargawon Tollways Limited DBL Silwani Sultanganj Tollways Limited DBL Sitamau Suwasara Tollways Limited	330.35 141.02 42.37 22.45	392.76 147.83 42.51 22.50	414.66 166.17 63.00 33.34	723.11 288.85 84.88 44.95	3,194.34 835.64 329.14 125.84 68.67	6,16 1,62 63 21: 11:
		DBL Betul Sarni Tollways Private Limited DBL Hata Dargawon Tollways Limited DBL Silwani Sultanganj Tollways Limited	330.35 141.02 42.37 22.45 70.94	392.76 147.83 42.51 22.50 92.16	414.66 166.17 63.00 33.34 115.48	723.11 288.85 84.88 44.95 163.10	3,194.34 835.64 329.14 125.84 68.67 238.70	6,16 1,62 63 21 11
		DBL Betul Sarni Tollways Private Limited DBL Hata Dargawon Tollways Limited DBL Silwani Sultanganj Tollways Limited DBL Sitamau Suwasara Tollways Limited DBL Mundi Sanawad Tollways Limited DBL Uchera Nagod Tollways Limited DBL Sardarpur Badnawar Tollways Limited	330.35 141.02 42.37 22.45	392.76 147.83 42.51 22.50	414.66 166.17 63.00 33.34 115.48 44.09	723.11 288.85 84.88 44.95 163.10 70.48	3,194.34 835.64 329.14 125.84 68.67 238.70 88.31	6,16 1,62 63 21 11: 44 15:
		DBL Betul Sarni Tollways Private Limited DBL Hata Dargawon Tollways Limited DBL Silwani Sultanganj Tollways Limited DBL Sitamau Suwasara Tollways Limited DBL Mundi Sanawad Tollways Limited DBL Uchera Nagod Tollways Limited DBL Sardarpur Badnawar Tollways Limited DBL Sardarpur Badnawar Tollways Limited DBL Patan Rehil Tollways Limited	330.35 141.02 42.37 22.45 70.94 35.28 38.16 372.99	392.76 147.83 42.51 22.50 92.16 35.19	414.66 166.17 63.00 33.34 115.48	723.11 288.85 84.88 44.95 163.10	3,194.34 835.64 329.14 125.84 68.67 238.70 88.31 134.24	6,16 1,62 63 21 11 44 15 25
		DBL Betul Sarni Tollways Private Limited DBL Hata Dargawon Tollways Limited DBL Silwani Sultangani Tollways Limited DBL Sitamau Suwasara Tollways Limited DBL Mundi Sanawad Tollways Limited DBL Uchera Nagod Tollways Limited DBL Sardarpur Badnawar Tollways Limited DBL Patan Rehii Tollways Limited DBL Tikamgarh Nowgaon Tollways Limited DBL Tikamgarh Nowgaon Tollways Limited	330.35 141.02 42.37 22.45 70.94 35.28 38.16 372.99 75.56	392.76 147.83 42.51 22.50 92.16 35.19 52.61 361.33 99.30	414.66 166.17 63.00 33.34 115.48 44.09 64.34	723.11 288.85 84.88 44.95 163.10 70.48 90.77	3,194,34 835,64 329,14 125,84 68,67 238,70 88,31 134,24 767,13	6,16 1,62 63 21 11 44 15 25 1,50
		DBL Betul Sarni Tollways Private Limited DBL Hata Dargawon Tollways Limited DBL Silwani Sultanganj Tollways Limited DBL Sitamau Suwasara Tollways Limited DBL Mundi Sanawad Tollways Limited DBL Uchera Nagod Tollways Limited DBL Sardarpur Badnawar Tollways Limited DBL Patan Rehli Tollways Limited DBL Tikamgarh Nowgaon Tollways Limited DBL Tikamgarh Nowgaon Tollways Limited DBL Nadiad Modasa Tollways Private Limited	330.35 141.02 42.37 22.45 70.94 35.28 38.16 372.99 75.56 37.16	392.76 147.83 42.51 22.50 92.16 35.19 52.61 361.33 99.30 50.85	414.66 166.17 63.00 33.34 115.48 44.09 64.34 390.69 129.34 68.64	723.11 288.85 84.88 44.95 163.10 70.48 90.77 734.31	3,194.34 835.64 329.14 125.84 68.67 238.70 88.31 134.24	6,16 1,62 63 21 11 44 15 25 1,50
		DBL Betul Sarni Tollways Private Limited DBL Silwani Sultanganj Tollways Limited DBL Silwani Sultanganj Tollways Limited DBL Sitamau Suwasara Tollways Limited DBL Mundi Sanawad Tollways Limited DBL Uchera Nagod Tollways Limited DBL Sardarpur Badnawar Tollways Limited DBL Patan Rehil Tollways Limited DBL Patan Rehil Tollways Limited DBL Tikamgarh Nowgaon Tollways Limited DBL Nadiad Modasa Tollways Private Limited DBL Bahkhlafata Dogawa Tollways Limited	330.35 141.02 42.37 22.45 70.94 35.28 38.16 372.99 75.56 37.16 67.28	392.76 147.83 42.51 22.50 92.16 35.19 52.61 361.33 99.30 50.85 68.82	414.66 166.17 63.00 33.34 115.48 44.09 64.34 390.69 129.34 68.64 113.55	723.11 288.85 84.88 44.95 163.10 70.48 90.77 734.31 174.87	3,194.34 835.64 329.14 125.84 68.67 238.70 88.31 134.24 767.13 279.14	6,16 1,62 63 21 11 44 15 25 1,50 50
		DBL Betul Sarni Tollways Private Limited DBL Silwani Sultangani Tollways Limited DBL Silwani Sultangani Tollways Limited DBL Sitamau Suwasara Tollways Limited DBL Uchera Nagod Tollways Limited DBL Uchera Nagod Tollways Limited DBL Sardarpur Badnawar Tollways Limited DBL Patan Rehil Tollways Limited DBL Tikamgarh Nowgaon Tollways Limited DBL Madiad Modasa Tollways Private Limited DBL Bankhlafata Dogawa Tollways Limited DBL Bankhlafata Dogawa Tollways Limited DBL Bankhlafata Dogawa Tollways Limited	330.35 141.02 42.37 22.45 70.94 35.28 38.16 372.99 75.56 37.16 67.28 68.84	392.76 147.83 42.51 22.50 92.16 35.19 52.61 361.33 99.30 50.85 68.82 72.45	414.66 166.17 63.00 33.34 115.48 44.09 64.34 390.69 129.34 68.64 113.55 93.35	723.11 288.85 84.85 44.95 163.10 70.48 90.77 734.31 174.87 88.01 136.10	3,194,34 835,64 329,14 125,84 68,67 238,70 88,31 134,24 767,13 279,14	6,16 1,62 63 21 11 44 15 25 1,50 50 25:
		DBL Betul Sarni Tollways Private Limited DBL Hata Dargawon Tollways Limited DBL Silwani Sultanganj Tollways Limited DBL Sitamau Suwasara Tollways Limited DBL Sitamau Suwasara Tollways Limited DBL Uchera Nagod Tollways Limited DBL Sardarpur Badnawar Tollways Limited DBL Patan Rehli Tollways Limited DBL Tikamgarh Nowgaon Tollways Limited DBL Nadiad Modasa Tollways Private Limited DBL Bankhlafata Dogawa Tollways Limited DBL Jaora Sailana Tollways Limited DBL Jaora Sailana Tollways Limited	330.35 141.02 42.37 22.45 70.94 35.28 38.16 372.99 75.56 37.16 67.28 68.84 42.77	392.76 147.83 42.51 22.50 92.16 35.19 52.61 361.33 99.30 50.85 68.82 72.45 40.87	414.66 166.17 63.00 33.34 115.48 44.09 64.34 390.69 129.34 68.64 113.55 93.35 62.47	723.11 288.85 84.88 44.95 163.10 70.48 90.77 734.31 174.87 88.01 136.10 141.28 83.64	3,194,34 835,64 329,14 125,84 68,67 238,70 88,31 134,24 767,13 279,14 138,17 222,98 197,23	6,16 1,62 63 21 11 44 15 25 1,50 50 25: 40 35:
		DBL Betul Sarni Tollways Private Limited DBL Silwani Sultanganj Tollways Limited DBL Silwani Sultanganj Tollways Limited DBL Sitamau Suwasara Tollways Limited DBL Mundi Sanawad Tollways Limited DBL Uchera Nagod Tollways Limited DBL Sardarpur Badnawar Tollways Limited DBL Patan Rehil Tollways Limited DBL Ratan Rehil Tollways Limited DBL Ratan Rehil Tollways Limited DBL Nadiad Modasa Tollways Private Limited DBL Bankhafata Dogawa Tollways Limited DBL Jaora Sailana Tollways Limited DBL Mundargi Harapanahalli Tollways Private Limited DBL Hassan Periyapatna Tollways Limited	330.35 141.02 42.37 22.45 70.94 35.28 38.16 372.99 75.56 37.16 67.28 68.84 42.77 116.59	392.76 147.83 42.51 22.50 92.16 35.19 52.61 361.33 99.30 50.85 68.82 72.45 40.87	414,66 166.17 63.00 33.34 115.48 44.09 64.34 390.69 129.34 68.64 113.55 93.35 62.47	723.11 288.85 84.85 44.95 163.10 70.48 90.77 734.31 174.87 88.01 136.10 141.28 83.64 227.99	3,194.34 835.64 329.14 125.84 68.67 238.70 88.31 134.24 767.13 279.14 138.17 222.98 197.23 122.38	6,16 1,62 63 21 11 44 15 25 1,50 50 25: 40 35:
		DBL Betul Sarni Tollways Private Limited DBL Hata Dargawon Tollways Limited DBL Silwani Sultanganj Tollways Limited DBL Sitamau Suwasara Tollways Limited DBL Sitamau Suwasara Tollways Limited DBL Uchera Nagod Tollways Limited DBL Sardarpur Badnawar Tollways Limited DBL Patan Rehli Tollways Limited DBL Tikamgarh Nowgaon Tollways Limited DBL Nadiad Modasa Tollways Private Limited DBL Bankhlafata Dogawa Tollways Limited DBL Jaora Sailana Tollways Limited DBL Jaora Sailana Tollways Limited	330.35 141.02 42.37 22.45 70.94 35.28 38.16 372.99 75.56 37.16 67.28 68.84 42.77	392.76 147.83 42.51 22.50 92.16 35.19 52.61 361.33 99.30 50.85 68.82 72.45 40.87 111.40 51.55	414.66 166.17 63.00 33.34 115.48 44.09 64.34 390.69 129.34 68.64 113.55 93.35 62.47	723.11 288.85 84.88 44.95 163.10 70.48 90.77 734.31 174.87 88.01 136.10 141.28 83.64 227.99	3,194.34 835.64 329.14 125.84 68.67 238.70 88.31 134.24 767.13 279.14 138.17 222.98 197.23 122.38 367.51 198.23	6.16 1,62 63 21: 11: 44 15: 25 1,50: 50: 25: 400 35: 22: 62: 34:
		DBL Betul Sarni Tollways Private Limited DBL Silwani Sultanganj Tollways Limited DBL Silwani Sultanganj Tollways Limited DBL Siltamau Suwasara Tollways Limited DBL Mundi Sanawad Tollways Limited DBL Uchera Nagod Tollways Limited DBL Sardarpur Badnawar Tollways Limited DBL Patan Rehil Tollways Limited DBL Patan Rehil Tollways Limited DBL Nadiad Modasa Tollways Private Limited DBL Bankhlafata Dogawa Tollways Limited DBL Jaora Sailana Tollways Limited DBL Jaora Sailana Tollways Limited DBL Hansan Periyapatan Tollways Private Limited DBL Harapanahalli Tollways Private Limited DBL Hirekerur Ranibennur Tollways Private Limited DBL Hirekerur Ranibennur Tollways Private Limited DBL Anandapuram Anakapalli Highways Private Limited DBL Sangli Borgaon Highways Limited	330.35 141.02 42.37 22.45 70.94 35.28 38.16 372.99 75.56 37.16 67.28 68.84 42.77 116.59 53.93	392.76 147.83 42.51 22.50 92.16 35.19 52.61 361.33 99.30 50.85 68.82 72.45 40.87	414,66 166.17 63.00 33.34 115.48 44.09 64.34 390.69 129.34 68.64 113.55 93.35 62.47	723.11 288.85 84.88 44.95 163.10 70.48 90.77 734.31 174.87 88.01 136.10 141.28 83.64 227.99 105.48 4,985.27	3,194.34 835.64 329.14 125.84 68.67 238.70 88.31 134.24 767.13 279.14 138.17 222.98 197.23 122.38	6,16 1,62 63 21 11 14 15 25 1,50 50 25: 40: 35: 22: 62: 34:
		DBL Betul Sarni Tollways Private Limited DBL Hata Dargawon Tollways Limited DBL Silwani Sultanganj Tollways Limited DBL Sitamau Suwasara Tollways Limited DBL Sitamau Suwasara Tollways Limited DBL Uchera Nagod Tollways Limited DBL Uchera Nagod Tollways Limited DBL Patan Rehil Tollways Limited DBL Patan Rehil Tollways Limited DBL Tikamgarh Nowgaon Tollways Limited DBL Nadiad Modasa Tollways Private Limited DBL Bankhlafata Dogawa Tollways Limited DBL Bankhlafata Dogawa Tollways Limited DBL Jaora Sailana Tollways Limited DBL Hirekerur Ranibennur Tollways Private Limited DBL Hirekerur Ranibennur Tollways Private Limited DBL Anandapuram Anakapalli Highways Private Limited DBL Sangli Borgaon Highways Limited DBL Sangli Borgaon Highways Limited DBL Bellary Byrapura Highways Private Limited DBL Bellary Byrapura Highways Limited	330.35 141.02 42.37 22.45 70.94 35.28 38.16 372.99 75.56 37.16 67.28 68.84 42.77 116.59 53.93 2,495.24 1,499.07	392.76 147.83 42.51 22.50 92.16 35.19 52.61 361.33 99.30 50.85 68.82 72.45 40.87 111.40 51.55 2,490.02	414,66 166.17 63.00 33.34 115.48 44.09 64.34 390.69 129.34 68.64 113.55 93.35 62.47	723.11 288.85 84.88 44.95 163.10 70.48 90.77 734.31 174.87 88.01 136.10 141.28 83.64 227.99 105.48 4,985.27 3,010.19	3,194.34 835.64 329.14 125.84 68.67 238.70 88.31 134.24 767.13 279.14 138.17 222.98 197.23 122.38 367.51 198.23	6,16 1,62 63 21 11 44 15 25 1,50 50 25; 40 35; 22; 62; 34,46;
		DBL Betul Sarni Tollways Private Limited DBL Silwani Sultanganj Tollways Limited DBL Silwani Sultanganj Tollways Limited DBL Sitamau Suwasara Tollways Limited DBL Mundi Sanawad Tollways Limited DBL Uchera Nagod Tollways Limited DBL Sardarpur Badnawar Tollways Limited DBL Patan Rehil Tollways Limited DBL Tikamgarh Nowgaon Tollways Limited DBL Nadiad Modasa Tollways Private Limited DBL Bankhlafata Dogawa Tollways Limited DBL Jaora Sailana Tollways Limited DBL Mundargi Harapanahalli Tollways Private Limited DBL Hassan Periyapatna Tollways Limited DBL Hirekerur Ranibennur Tollways Private Limited DBL Anandapuram Anakapalli Highways Private Limited DBL Sangli Borgaon Highways Limited DBL Bellary Byrapura Highways Private Limited DBL Bellary Byrapura Highways Private Limited DBL Bellary Byrapura Highways Private Limited DBL Gorbar Khairatunda Highways Private Limited	330.35 141.02 42.37 22.45 70.94 35.28 38.16 372.99 75.56 37.16 67.28 68.84 42.77 116.59 53.93 2,499.07 1,257.14	392.76 147.83 42.51 22.50 92.16 35.19 52.61 361.33 99.30 50.85 68.82 72.45 40.87 111.40 51.55 2,490.02 1,511.12 1,267.00 1,099.10	414.66 166.17 63.00 33.34 115.48 44.09 64.34 390.69 129.34 68.64 113.55 93.35 62.47 187.27 100.89	723.11 288.85 84.85 84.85 163.10 70.48 90.77 734.31 174.87 88.01 136.10 141.28 83.64 227.99 105.48 4.985.27 3,010.19 2,524.14 2,188.97	3,194.34 835.64 329.14 125.84 68.67 238.70 88.31 134.24 767.13 279.14 138.17 22.98 197.23 122.38 367.51 198.23	6,16 1,62 63 21 11 44 15 25 1,50 50 25: 40 35: 40 32: 62: 62: 62: 62: 2,46: 2,46: 2,10:
		DBL Betul Sarni Tollways Private Limited DBL Silwani Sultanganj Tollways Limited DBL Silwani Sultanganj Tollways Limited DBL Sitamau Suvasara Tollways Limited DBL Sitamau Suvasara Tollways Limited DBL Uchera Nagod Tollways Limited DBL Data Rehil Tollways Limited DBL Patan Rehil Tollways Limited DBL Tilkamgarh Nowgaon Tollways Limited DBL Madiad Modasa Tollways Private Limited DBL Bankhlafata Dogawa Tollways Limited DBL Bankhlafata Dogawa Tollways Limited DBL Bankhlafata Dogawa Tollways Limited DBL Hassan Periyapatha Tollways Private Limited DBL Hassan Periyapatha Tollways Private Limited DBL Hassan Periyapatha Tollways Private Limited DBL Sangli Borgaon Highways Limited DBL Sangli Borgaon Highways Limited DBL Gangli Borgaon Highways Limited DBL Gorhar Khairatunda Highways Private Limited DBL Gorhar Khairatunda Highways Private Limited DBL Gorhar Khairatunda Highways Private Limited DBL Lucknow Sultanpur Highways Limited	330.35 141.02 42.37 22.45 70.94 35.28 38.16 372.99 75.56 37.16 67.28 68.84 42.77 116.59 53.93 2,495.24 1,499.07 1,257.14 1,089.87 1,790.38	392.76 147.83 42.51 22.50 92.16 35.19 52.61 361.33 99.30 50.85 68.82 72.45 40.87 111.40 51.55 2,490.02 1,511.12 1,267.00 1,099.10 1,797.68	414.66 166.17 63.00 33.34 115.48 44.09 64.34 390.69 129.34 68.64 113.55 93.35 62.47 187.27 100.89	723.11 288.85 84.85 84.89 163.10 70.48 90.77 734.31 174.87 88.01 136.10 141.28 83.64 227.99 105.48 4,985.27 3,010.19 2,524.14 2,188.97	3,194.34 835.64 329.14 125.84 68.67 238.70 88.31 134.24 767.13 279.14 138.17 222.98 197.23 122.38 367.51 198.23	6,16 1,62: 63: 21(11: 44: 15: 25: 1,50: 25: 400: 35: 22: 62: 344: 4,06: 2,10: 1,813: 8,053:
		DBL Betul Sarni Tollways Private Limited DBL Hata Dargawon Tollways Limited DBL Silwani Sultanganj Tollways Limited DBL Sitamau Suwasara Tollways Limited DBL Sitamau Suwasara Tollways Limited DBL Uchera Nagod Tollways Limited DBL Uchera Nagod Tollways Limited DBL Sardarpur Badnawar Tollways Limited DBL Patan Rehil Tollways Limited DBL Tikamgarh Nowgaon Tollways Limited DBL Nadiad Modasa Tollways Private Limited DBL Bankhlafata Dogawa Tollways Limited DBL Bankhlafata Dogawa Tollways Limited DBL Jaora Sailana Tollways Limited DBL Hirekerur Ranibennur Tollways Private Limited DBL Hirekerur Ranibennur Tollways Private Limited DBL Sangli Borgaon Highways Limited DBL Bellary Byrapura Highways Limited DBL Gorhar Khairatunda Highways Private Limited DBL Gorhar Khairatunda Highways Private Limited DBL Lucknow Sultanpur Highways Limited DBL Lucknow Sultanpur Highways Limited	330.35 141.02 42.37 22.45 70.94 35.28 38.16 372.99 75.56 37.16 67.28 68.84 42.77 116.59 53.93 2,495.24 1,499.07 1,257.14 1,089.87 1,790.38 607.23	392.76 147.83 42.51 22.50 92.16 35.19 52.61 361.33 99.30 50.85 68.82 72.45 40.87 111.40 51.55 2,490.02 1,511.12 1,267.00 1,099.10 1,797.68 612.24	414.66 166.17 63.00 33.34 115.48 44.09 64.34 390.69 129.34 68.64 113.55 93.35 62.47 187.27 100.89	723.11 288.85 84.85 84.85 163.10 70.48 90.77 734.31 174.87 88.01 136.10 141.28 83.64 227.99 105.48 4,985.27 3,010.19 2,524.14 2,188.97 3,588.06	3,194.34 835.64 329.14 125.84 68.67 238.70 88.31 134.24 767.13 279.14 138.17 222.98 197.23 122.38 367.51 198.23	6.16 1.62 63 21: 11: 44 15: 25 1.50: 50: 25: 40: 35: 62: 62: 344 4,06: 2,46: 2,10: 1,81: 8,053 2,865
		DBL Betul Sarni Tollways Private Limited DBL Silwani Sultanganj Tollways Limited DBL Silwani Sultanganj Tollways Limited DBL Sitamau Suvasara Tollways Limited DBL Sitamau Suvasara Tollways Limited DBL Uchera Nagod Tollways Limited DBL Data Rehil Tollways Limited DBL Patan Rehil Tollways Limited DBL Tilkamgarh Nowgaon Tollways Limited DBL Madiad Modasa Tollways Private Limited DBL Bankhlafata Dogawa Tollways Limited DBL Bankhlafata Dogawa Tollways Limited DBL Bankhlafata Dogawa Tollways Limited DBL Hassan Periyapatha Tollways Private Limited DBL Hassan Periyapatha Tollways Private Limited DBL Hassan Periyapatha Tollways Private Limited DBL Sangli Borgaon Highways Limited DBL Sangli Borgaon Highways Limited DBL Gangli Borgaon Highways Limited DBL Gorhar Khairatunda Highways Private Limited DBL Gorhar Khairatunda Highways Private Limited DBL Gorhar Khairatunda Highways Private Limited DBL Lucknow Sultanpur Highways Limited	330.35 141.02 42.37 22.45 70.94 35.28 38.16 37.299 75.56 37.16 67.28 68.84 42.77 116.59 53.93 2,495.24 1,499.07 1,257.14 1,089.87 1,790.38 607.23	392.76 147.83 42.51 22.50 92.16 35.19 52.61 361.33 99.30 50.85 68.82 72.45 40.87 111.40 51.55 2,499.02 1,511.12 1,267.00 1,099.10 1,797.68 612.24 448.05	414,66 166.17 63.00 33.34 115.48 44.09 64.34 390.69 129.34 68.64 113.55 93.35 62.47 187.27 100.89	723.11 288.85 84.88 44.95 163.10 70.48 90.77 734.31 174.87 88.01 136.10 141.28 83.64 227.99 105.48 4,985.27 3,010.19 2,524.14 2,188.97 3,588.06 1,219.47	3,194.34 835.64 329.14 125.84 68.67 238.70 88.31 134.24 767.13 279.14 138.17 222.98 197.23 122.38 367.51 198.23	6.16 1.62: 63: 21: 11: 44: 15: 25: 1,50: 50: 25: 400: 35: 22: 62: 344: 4,06: 4,26: 2,10: 1,81: 8,05: 2,86: 2
		DBL Betul Sarni Tollways Private Limited DBL Silwani Sultanganj Tollways Limited DBL Silwani Sultanganj Tollways Limited DBL Silwani Sultanganj Tollways Limited DBL Mundi Sanawad Tollways Limited DBL Mundi Sanawad Tollways Limited DBL Sardarpur Badnawar Tollways Limited DBL Patan Rehil Tollways Limited DBL Ratan Rehil Tollways Limited DBL Radiad Modasa Tollways Private Limited DBL Bankhalfata Dogawa Tollways Limited DBL Jaora Sallana Tollways Limited DBL Jaora Sallana Tollways Limited DBL Hassan Perlyapatha Tollways Private Limited DBL Hirekerur Ranibennur Tollways Private Limited DBL Hirekerur Ranibennur Tollways Private Limited DBL Sangli Borgaon Highways Limited DBL Bellary Byrapura Highways Private Limited DBL Gorbar Khairatunda Highways Private Limited DBL Gorbar Khairatunda Highways Private Limited DBL Lucknow Sultanpur Highways Limited DBL Lalmath Zaraph Highways Limited DBL Kalmath Zaraph Highways Limited DBL Kalmath Zaraph Highways Limited	330.35 141.02 42.37 22.45 70.94 35.28 38.16 372.99 75.56 37.16 67.28 68.84 42.77 116.59 53.93 2,495.24 1,499.07 1,257.14 1,089.87 1,790.38 607.23 450.68 355.34	392.76 147.83 42.51 22.50 92.16 35.19 52.61 361.33 99.30 50.85 68.82 72.45 40.87 111.40 51.55 2,490.02 1,511.12 1,267.00 1,099.10 1,797.68 612.24 448.05 357.73	414.66 166.17 63.00 33.34 115.48 44.09 64.34 390.69 129.34 68.64 113.55 93.35 62.47 187.27 100.89	723.11 288.85 84.88 44.95 163.10 70.48 90.77 734.31 174.87 88.01 136.10 141.28 83.64 227.99 105.48 4,985.27 3,010.19 2,524.14 2,188.97 3,588.06 1,219.47 898.72 713.08	3,194,34 835,64 829,14 125,84 68,67 238,70 88,31 134,24 767,13 279,14 138,17 222,98 197,23 122,38 367,51 198,23	6.16 1,622 63: 211 11: 44 15: 25: 1,50: 50: 25: 400 35: 62: 62: 344 4,06: 2,46: 2,46: 2,10: 1,81: 8,05: 2,86: 1,88:
		DBL Betul Sarni Tollways Private Limited DBL Silwani Sultanganj Tollways Limited DBL Silwani Sultanganj Tollways Limited DBL Silwani Sultanganj Tollways Limited DBL Mundi Sanawad Tollways Limited DBL Mundi Sanawad Tollways Limited DBL Datan Rehil Tollways Limited DBL Sardarpur Badnawar Tollways Limited DBL Patan Rehil Tollways Limited DBL Ratan Rehil Tollways Limited DBL Jawas Tollways Trivate Limited DBL Jaora Sailana Tollways Limited DBL Jaora Sailana Tollways Limited DBL Jaora Sailana Tollways Limited DBL Hassan Periyapatan Tollways Private Limited DBL Hirekerur Ranibennur Tollways Private Limited DBL Hirekerur Ranibennur Tollways Private Limited DBL Sangil Borgaon Highways Limited DBL Sangil Borgaon Highways Limited DBL Gorhar Khairatunda Highways Private Limited DBL Gurkar Khairatunda Highways Private Limited DBL Lucknow Sultanpur Highways Limited DBL Kalmath Zaraph Highways Limited DBL Tavatanal Wardha Highways Private Limited DBL Tuljapur Ausa Highways Private Limited DBL Wardha Butibori Highways Private Limited DBL Byrapura Challakere Highways Private Limited DBL Byrapura Challakere Highways Private Limited	330.35 141.02 42.37 22.45 70.94 35.28 38.16 37.299 75.56 37.16 67.28 68.84 42.77 116.59 53.93 2,495.24 1,499.07 1,257.14 1,089.87 1,790.38 607.23	392.76 147.83 42.51 22.50 92.16 35.19 52.61 361.33 99.30 50.85 68.82 72.45 40.87 111.40 51.55 2,490.02 1,511.12 1,267.00 1,099.10 1,797.68 612.24 448.05 357.73 342.87	414,66 166.17 63.00 33.34 115.48 44.09 64.34 390.69 129.34 68.64 113.55 93.35 62.47 187.27 100.89	723.11 288.85 84.85 84.85 163.10 70.48 90.77 734.31 174.87 88.01 136.10 141.28 83.64 227.99 105.48 4,955.27 3,010.19 2,524.14 2,188.97 3,588.06 1,219.47 898.72 713.08 689.82	3,194.34 835.64 329.14 125.84 68.67 238.70 88.31 134.24 767.13 279.14 138.17 222.98 197.23 122.38 367.51 198.23	6.16 1.62: 63: 21: 11: 44 15: 25: 1.50: 50: 25: 40: 35: 62: 62: 344 4,06: 2,46: 2,10: 1,813 8,053 2,868 1,886 1,764 1,764
		DBL Betul Sarni Tollways Private Limited DBL Hata Dargawon Tollways Limited DBL Silwani Sultanganj Tollways Limited DBL Sitamau Suvasara Tollways Limited DBL Sitamau Suvasara Tollways Limited DBL Uchera Nagod Tollways Limited DBL Uchera Nagod Tollways Limited DBL Patan Rehil Tollways Limited DBL Patan Rehil Tollways Limited DBL Bathalafata Dogawa Tollways Limited DBL Bankhlafata Dogawa Tollways Limited DBL Bankhlafata Dogawa Tollways Limited DBL Bankhlafata Dogawa Tollways Limited DBL Hassan Periyapatna Tollways Limited DBL Hassan Periyapatna Tollways Limited DBL Hassan Periyapatna Tollways Private Limited DBL Hirekerur Ranibennur Tollways Private Limited DBL Sangli Borgaon Highways Limited DBL Sangli Borgaon Highways Limited DBL Bellary Byrapura Highways Private Limited DBL Gorhar Khairatunda Highways Private Limited DBL Lucknow Sultanpur Highways Limited DBL Kalmath Zaraph Highways Limited DBL Tuliapur Ausa Highways Limited DBL Tuliapur Ausa Highways Limited DBL Wardha Butibori Highways Private Limited DBL Malagaon Yavastmal Highways Private Limited	330.35 141.02 42.37 22.45 70.94 35.28 38.16 372.99 75.56 37.16 67.28 68.84 42.77 116.59 53.93 2,499.07 1,257.14 1,089.87 1,790.38 607.23 450.68 355.34	392.76 147.83 42.51 22.50 92.16 35.19 52.61 361.33 99.30 50.85 68.82 72.45 40.87 111.40 51.55 2,490.02 1,511.12 1,267.00 1,099.10 1,797.68 612.24 448.05 357.73	414.66 166.17 63.00 33.34 115.48 44.09 64.34 390.69 129.34 68.64 113.55 93.35 62.47 187.27 100.89	723.11 288.85 84.88 44.95 163.10 70.48 90.77 734.31 174.87 88.01 136.10 141.28 83.64 227.99 105.48 4,985.27 3,010.19 2,524.14 2,188.97 3,588.06 1,219.47 898.72 713.08 689.82 1,015.05	3,194.34 835.64 329.14 125.84 68.67 238.70 88.31 134.24 767.13 279.14 138.17 222.98 197.23 122.38 367.51 198.23	6.16 1.62: 63: 21: 11: 44: 15: 1.50: 50: 25: 400: 35: 22: 62: 344: 4,06: 2,100: 1,812: 8,053: 2,865: 2,865: 1,764: 1,790: 7
		DBL Betul Sarni Tollways Private Limited DBL Silwani Sultanganj Tollways Limited DBL Silwani Sultanganj Tollways Limited DBL Sitamau Suwasara Tollways Limited DBL Mundi Sanawad Tollways Limited DBL Uchera Nagod Tollways Limited DBL Uchera Nagod Tollways Limited DBL Sardarpur Badnawar Tollways Limited DBL Patan Rehil Tollways Limited DBL Tikamgarh Nowgaon Tollways Limited DBL Nadiad Modasa Tollways Private Limited DBL Bankhlafata Dogawa Tollways Limited DBL Jaora Sailana Tollways Limited DBL Mundargi Harapanahalli Tollways Private Limited DBL Hassan Periyapatna Tollways Limited DBL Hirekerur Ranibennur Tollways Private Limited DBL Sangli Borgaon Highways Limited DBL Sangli Borgaon Highways Limited DBL Bellary Byrapura Highways Private Limited DBL Gorhar Khairatunda Highways Private Limited DBL Kalmath Zaraph Highways Private Limited DBL Kalmath Zaraph Highways Private Limited DBL Kalmath Zaraph Highways Private Limited DBL Tuljapur Ausa Highways Limited DBL Wardha Butlion Highways Private Limited DBL Wardha Butlion Highways Private Limited DBL Byrapura Challakere Highways Private Limited DBL Mandagon Yavatmal Highways Private Limited DBL Chandikhole Bhadrak Highways Private Limited DBL Chandikhole Bhadrak Highways Private Limited	330.35 141.02 42.37 22.45 70.94 35.28 38.16 67.29 75.56 37.16 67.28 68.84 42.77 116.59 53.93 2,495.24 1,499.07 1,257.14 1,089.87 1,790.38 607.23 450.68 3355.34 565.20 598.92 1,921.64	392.76 147.83 42.51 22.50 92.16 35.19 52.61 361.33 99.30 50.85 68.82 72.45 40.87 111.40 51.55 2,490.02 1,511.12 1,267.00 1,797.68 612.24 448.05 357.73 342.87 449.84 596.70 1,877.51	414.66 166.17 63.00 33.34 115.48 44.09 64.34 390.69 129.34 68.64 113.55 93.35 62.47 187.27 100.89	723.11 288.85 84.85 84.85 163.10 70.48 90.77 734.31 174.87 88.01 136.10 141.28 83.64 227.99 105.48 4,955.27 3,010.19 2,524.14 2,188.97 3,588.06 1,219.47 898.72 713.08 689.82	3,194,34 835,64 829,14 125,84 68,67 238,70 88,31 134,24 767,13 279,14 138,17 222,98 197,23 122,38 367,51 198,23	6.16 1.622 633 211 11: 44 155: 25 1.506 500 255: 400 356: 622: 622: 344 4.061 2.465 2.101 1.813 8.055 2.868 1.886 1.764 1.790 7
		DBL Betul Sarni Tollways Private Limited DBL Hata Dargawon Tollways Limited DBL Silwani Sultanganj Tollways Limited DBL Sitamau Suvasara Tollways Limited DBL Sitamau Suvasara Tollways Limited DBL Uchera Nagod Tollways Limited DBL Uchera Nagod Tollways Limited DBL Patan Rehil Tollways Limited DBL Patan Rehil Tollways Limited DBL Bathalafata Dogawa Tollways Limited DBL Bankhlafata Dogawa Tollways Limited DBL Bankhlafata Dogawa Tollways Limited DBL Bankhlafata Dogawa Tollways Limited DBL Hassan Periyapatna Tollways Limited DBL Hassan Periyapatna Tollways Limited DBL Hassan Periyapatna Tollways Private Limited DBL Hirekerur Ranibennur Tollways Private Limited DBL Sangli Borgaon Highways Limited DBL Sangli Borgaon Highways Limited DBL Bellary Byrapura Highways Private Limited DBL Gorhar Khairatunda Highways Private Limited DBL Lucknow Sultanpur Highways Limited DBL Kalmath Zaraph Highways Limited DBL Tuliapur Ausa Highways Limited DBL Tuliapur Ausa Highways Limited DBL Wardha Butibori Highways Private Limited DBL Malagaon Yavastmal Highways Private Limited	330.35 141.02 42.37 22.45 70.94 35.28 38.16 372.99 75.56 37.16 67.28 68.84 42.77 116.59 53.93 2,495.24 1,499.07 1,257.14 1,089.87 1,790.38 607.23 450.68 355.34 346.94 565.20 598.92	392.76 147.83 42.51 22.50 92.16 35.19 52.61 361.33 99.30 50.85 68.82 72.45 40.87 111.40 51.55 2,490.02 1,511.12 1,267.00 1,099.10 1,797.68 612.24 448.05 357.73 342.87 449.84 596.70	414.66 166.17 63.00 33.34 115.48 44.09 64.34 390.69 129.34 68.64 113.55 93.35 62.47 187.27 100.89	723.11 288.85 84.85 84.85 163.10 70.48 90.77 734.31 174.87 88.01 136.10 141.28 83.64 227.99 105.48 4,985.27 3,010.19 2,524.14 2,188.97 3,588.06 1,219.47 898.72 713.08 669.82 1,015.05 1,195.65	3,194.34 835.64 329.14 125.84 68.67 238.70 88.31 134.24 767.13 279.14 138.17 222.98 197.23 122.38 367.51 198.23	6.16 1.622 633 211 11: 44 155: 25 1.506 500 255: 400 356: 622: 622: 344 4.061 2.465 2.101 1.813 8.055 2.868 1.886 1.764 1.790 7
		DBL Betul Sarni Tollways Private Limited DBL Silwani Sultanganj Tollways Limited DBL Silwani Sultanganj Tollways Limited DBL Sitamau Suwasara Tollways Limited DBL Mundi Sanawad Tollways Limited DBL Uchera Nagod Tollways Limited DBL Uchera Nagod Tollways Limited DBL Sardarpur Badnawar Tollways Limited DBL Patan Rehil Tollways Limited DBL Tikamgarh Nowgaon Tollways Limited DBL Nadiad Modasa Tollways Private Limited DBL Bankhlafata Dogawa Tollways Limited DBL Jaora Sailana Tollways Limited DBL Mundargi Harapanahalli Tollways Private Limited DBL Hassan Periyapatna Tollways Limited DBL Hirekerur Ranibennur Tollways Private Limited DBL Sangli Borgaon Highways Limited DBL Sangli Borgaon Highways Limited DBL Bellary Byrapura Highways Private Limited DBL Gorhar Khairatunda Highways Private Limited DBL Kalmath Zaraph Highways Private Limited DBL Kalmath Zaraph Highways Private Limited DBL Kalmath Zaraph Highways Private Limited DBL Tuljapur Ausa Highways Limited DBL Wardha Butlion Highways Private Limited DBL Wardha Butlion Highways Private Limited DBL Byrapura Challakere Highways Private Limited DBL Mandagon Yavatmal Highways Private Limited DBL Chandikhole Bhadrak Highways Private Limited DBL Chandikhole Bhadrak Highways Private Limited	330.35 141.02 42.37 22.45 70.94 35.28 38.16 67.29 75.56 37.16 67.28 68.84 42.77 116.59 53.93 2,495.24 1,499.07 1,257.14 1,089.87 1,790.38 607.23 450.68 3355.34 565.20 598.92 1,921.64	392.76 147.83 42.51 22.50 92.16 35.19 52.61 361.33 99.30 50.85 68.82 72.45 40.87 111.40 51.55 2,490.02 1,511.12 1,267.00 1,797.68 612.24 448.05 357.73 342.87 449.84 596.70 1,877.51	414.66 166.17 63.00 33.34 115.48 44.09 64.34 390.69 129.34 68.64 113.55 93.35 62.47 187.27 100.89 - - 2.072.67 720.27 488.80 456.83 465.15	723.11 288.85 84.85 84.85 163.10 70.48 90.77 734.31 174.87 88.01 136.10 141.28 83.64 227.99 105.48 4.985.27 3,010.19 2.524.14 2,188.97 3,588.06 1,219.47 898.72 713.08 699.82 1,015.05 1,195.62 3,799.15	3,194.34 835.64 329.14 125.84 68.67 238.70 88.31 134.24 767.13 279.14 138.17 222.98 197.23 122.38 367.51 198.23	321 6.16i 1.62i 63i 21i 11: 44 15; 25; 1,50s 503 25; 400 35; 22; 62; 344 4,06i 2,10i 1,813 8,053 2,863 1,764 1,799 1,799 7 2,682 1,199 1,880 1,799 1,799 1,880 1,880 1,80 1,
		DBL Betul Sarni Tollways Private Limited DBL Hata Dargawon Tollways Limited DBL Silwani Sultanganj Tollways Limited DBL Sitamau Suvasara Tollways Limited DBL Sitamau Suvasara Tollways Limited DBL Uchera Nagod Tollways Limited DBL Uchera Nagod Tollways Limited DBL Patan Rehil Tollways Limited DBL Patan Rehil Tollways Limited DBL Bathalafata Dogawa Tollways Limited DBL Bankhlafata Dogawa Tollways Private Limited DBL Hassan Periyapatna Tollways Limited DBL Hassan Periyapatna Tollways Private Limited DBL Hassan Periyapatna Tollways Private Limited DBL Bankhlafata Dilagoma Highways Private Limited DBL Sangli Borgaon Highways Limited DBL Gorhar Khairatunda Highways Private Limited DBL Gorhar Khairatunda Highways Private Limited DBL Kalmath Zaraph Highways Limited DBL Kalmath Zaraph Highways Limited DBL Tulipan Vausa Highways Limited DBL Tulipan Vausa Highways Limited DBL Wardha Butibori Highways Private Limited DBL Byrapura Challakere Highways Private Limited DBL Mahagaon Yavatmal Highways Private Limited DBL Chandikhole Bhadrak Highways Private Limited DBL Chandikhole Bhadrak Highways Private Limited DBL Rewa Sidhi Highways Private Limited	330.35 141.02 42.37 22.45 70.94 35.28 38.16 67.29 75.56 37.16 67.28 68.84 42.77 116.59 53.93 2,495.24 1,499.07 1,257.14 1,089.87 1,790.38 607.23 450.68 3355.34 565.20 598.92 1,921.64	392.76 147.83 42.51 22.50 92.16 35.19 52.61 361.33 99.30 50.85 68.82 72.45 40.87 111.40 51.55 2,490.02 1,511.12 1,267.00 1,797.68 612.24 448.05 357.73 342.87 449.84 596.70 1,877.51	414.66 166.17 63.00 33.34 115.48 44.09 64.34 390.69 129.34 68.64 113.55 93.35 62.47 187.27 100.89 - - 2.072.67 720.27 488.80 456.83 465.15	723.11 288.85 84.85 84.85 163.10 70.48 90.77 734.31 174.87 88.01 136.10 141.28 83.64 227.99 105.48 4.985.27 3,010.19 2.524.14 2,188.97 3,588.06 1,219.47 898.72 713.08 699.82 1,015.05 1,195.62 3,799.15	3,194.34 835.64 329.14 125.84 68.67 238.70 88.31 134.24 767.13 279.14 138.17 222.98 197.23 122.38 367.51 198.23	6.16 1.622 633 211 11: 44 155: 25 1.506 500 255: 400 356: 622: 622: 344 4.061 2.465 2.101 1.813 8.055 2.868 1.886 1.764 1.790 7

Sr No			Quarter ended 30th	Quarter ended 30th June,	Quarter ended 30th	Six Martha and ad 20th	61. M	
SF NO	Transactions	Name of Related Parties	September, 2023	2023	September, 2022	Six Months ended 30th September, 2023	Six Months ended 30th September, 2022	Year ended 31st March, 2023
			2005.0000000000000000000000000000000000	25050	September, 2022	September, 2023	September, 2022	2023
55.55	Dividend received							
	Dividend received	Subsidiary Suryavanshi Infrastructure Private Limited	133.69	405.50	2022			
		DBL Nadiad Modasa Tollways Private Limited	153.69	105.56	217.00 1,017.82	239.25	217.00	493.06
		DBL Hassan Periyapatna Tollways Limited		•	650.00		1,017.82	1,817.82
		DBL Uchera Nagod Tollways Limited	F0 11-11	400.00	458.00	400.00	650.00 458.00	2,040.00 708.00
		DBL Sitamau Suwasara Tollways Limited		130.00	39.05	130.00	39.05	109.05
		DBL Silwani Sultanganj Tollways Limited	25.00	100.00	156.18	125.00	156.18	156.19
		DBL Mundargi Harapanahalli Tollways Private Limited	9 .	•	756.65	770,510,500	756.65	1,681.65
		DBL Hirekerur Ranibennur Tollways Private Limited DBL Tuljapur Ausa Highways Limited	•	170	610.00	•	610.00	1,270.00
		DBL Yavatmal Wardha Highways Private Limited		2,750.00	-	2,750.00		
		DBL Wardha Butibori Highways Private Limited	2,900.00			2,900.00	-	3,300.00
		DBL Mahagaon Yavatmal Highways Private Limited		4,030.00		4,030.00	-	181
		DBL Jaora Sailana Tollways Limited		4,020.61 150.00	1.5	4,020.61	*	
		recount of the expression of the state of the sum of the sum of the sum of the state of the stat			•	150.00	55	250.00
			3,058.69	11,686.17	3,904.70	14,744.86	3,904.70	11,825.76
	Other Support Services	Subsidiary						
		DBL Tuljapur Ausa Highways Limited	14.90	14.90	20.11	29.81	40.23	82.91
		DBL Wardha Butibori Highways Private Limited	17.13	17.13	25.75	34.27	51.49	106.14
		DBL Yavatmal Wardha Highways Private Limited DBL Mahagaon Yavatmal Highways Private Limited	16.19	16.19	24.42	32.39	48.85	100.68
		DBL Kalmath Zaraph Highways Limited	18.50	18.50	27.05	36.99	54.11	111.52
		DBL Lucknow Sultanpur Highways Limited	13.22	13.22	26.99	26.45	53.98	111.27
		DBL Ashoknagar Vidisha Tollways Private Limited	26.44 1.07	26.44	40.91	52.87	81.81	168.63
		DBL Patan Rehli Tollways Limited	4.85	1.07	1.99	2.14	3.97	8.18
		DBL Sardarpur Badnawar Tollways Limited	0.74	4.85 0.74	9.02	9.71	18.05	37.20
		DBL Silwani Sultanganj Tollways Limited	1.88	1.88	1.42 3.80	1.48	2.84	5.86
		DBL Sitamau Suwasara Tollways Limited	1.24	1.24	2.18	3.76	7.59	15.65
		Suryavanshi Infrastructure Private Limited	1.25	1.25	1.81	2.48 2.49	4.36	8.99
		DBL Tikamgarh Nowgaon Tollways Limited	2.48	2,48	4.35	4.96	3.62 8.71	7.46 17.95
		DBL Uchera Nagod Tollways Limited	2.28	2.28	4.12	4.56	8.23	16.97
		DBL Mundi Sanawad Tollways Limited DBL Mundargi Harapanahalli Tollways Private Limited	2.09	2.09	3.60	4.18	7.21	14.86
		DBL Jaora Sailana Tollways Limited	4.99	4.99	8.28	9.98	16.56	34.13
		Jalpa Devi Tollways Limited	2.27	2.27	4.34	4.54	8.69	17.91
		DBL Hata Dargawon Tollways Limited	24.62 1.95	24.62	36.97	49.25	73.95	152.42
		DBL Bankhlafata Dogawa Tollways Limited	1.71	1.95	3.45	3.91	6.91	14.24
		DBL Betul Sami Tollways Private Limited	4.54	1.71 4.54	3.31	3.42	6.62	13.65
		DBL Nadiad Modasa Tollways Private Limited	2.47	2.47	8.06	9.08	16.12	33.23
		DBL Hassan Periyapatna Tollways Limited	7.57	7.57	4.96 11.59	4.94 15.15	9.92	20.44
		DBL Hirekerur Ranibennur Tollways Private Limited	5.68	5.68	9.00	11.36	23.19	47.79
		DBL Anandapuram Anakapalli Highways Private Limited	17.30	17.30	-	34.59	18.00	37.11
		DBL Sangli Borgaon Highways Limited	10.85	10.85	<u> </u>	21.70	()	293.00 385.61
		DBL Bellary Byrapura Highways Private Limited DBL Gorhar Khairatunda Highways Private Limited	7.28	7.28		14.57		286.48
		DBL Gornar Khairatunda Highways Private Limited DBL Byrapura Challakere Highways Pvt Ltd	5.63	5.62		11.25	(21)	167.61
		DBL Chandikhole Bhadrak Highways Ltd	13.25	13.25		26.49	(-)	
		DBL Rewa Sidhi Highways Private Limited	111.12 62.57	89.06 27.58	*	200.18 90.15	•	-
	*1	Associate		(53,000)		50.15	•	
		DBL NIDAGATTA MYSORE HIGHWAYS PRIVATE LIMITED	308.43					
		DBL Bangalore Nidagatta Highways Pvt Ltd	53.65	53.65	3	308.43		1.65
			770.14	404.66	287.50	107.30	575.00	224707
2	Expenses	Investment Manager				117 1.00	3/3.00	2,317.87
	Investment manager fees	Shrem Infra Investment manger Private Limited	404.67	404.67	287.50	809.33	575.00	1,247.90
			404.67	404.67	287.50	809.33	575.00	
3	Issue of Unit Capital	Directors and KMP having significant Influence over entity				000.00	373,00	1,247.90
		Shrem Enterprises Private Limited (formerly known as Shrem						
		Offshore Wind Private Limited)						83,723.73
								92 722 72

83,723.73

SSINENT MANAGES
PRIVATE OF THE PRIVATE O

Sr No	Transactions	Name of Related Parties	Quarter ended 30th September, 2023	Quarter ended 30th June, 2023	Quarter ended 30th September, 2022	Six Months ended 30th September, 2023	Six Months ended 30th September, 2022	Year ended 31st March, 2023
4	Loan Given to related parties	Subsidiary						
		DBL Betul Sarni Tollways Private Limited	135.00	E76.00	24400			VII.0 (\$2.000)
		DBL Ashoknagar Vidisha Tollways Private Limited	25.00	576.00	314.00	711.00 25.00	616.00 100.00	1,606.00 268.00
		DBL Bankhlafata Dogawa Tollways Limited	85.00	200.00	56.00	285.00	139.00	295.00
		DBL Hassan Periyapatna Tollways Limited	12.00	335.00	20.00	347.00	73.00	163.00
		DBL Hata Dargawon Tollways Limited DBL Hirekerur Ranibennur Tollways Private Limited	10.00	169.00		169.00	68.00	115.00
		DBL Jaora Sailana Tollways Limited	10.00	254.00	20.00	264.00	266.00	432.00
		DBL Mundargi Harapanahalli Tollways Private Limited	12.00	98.00	20.00	110.00	205.00 367.00	367.00
		DBL Mundi Sanawad Tollways Limited	15.00	135.00	66.00	150.00	114.00	382.00 114.00
		DBL Nadiad Modasa Tollways Private Limited DBL Patan Rehli Tollways Limited		120.00	00000000	120.00	154.00	236.00
		DBL Sardarpur Badnawar Tollways Limited	95.00 120.00	360.00 100.00	111.00	455.00	237.00	295.00
		DBL Silwani Sultanganj Tollways Limited	120.00	100.00	40.00	220.00	78.00	119.00
		DBL Tikamgarh Nowgaon Tollways Limited	30.00		82.00	30.00	64.00 152.00	147.00 152.00
		DBL Sitamau Suwasara Tollways Limited		1.50	6.00		28.00	28.00
		Jalpa Devi Tollways Limited Shrem Roadways Private Limited	1,150.00	1,100.00	*	2,250.00		-
		DBL Anandapuram Anakapalli Highways Private Limited	455.00	50.00			12.00	12.00
		DBL Sangli Borgaon Highways Limited	5.00	1,750.00		505.00 1,755.00		3,815.57
		DBL Bellary Byrapura Highways Private Limited	<u>-</u>	65.00	-	65.00	-	950.00 0.77
		DBL Gorhar Khairatunda highways Private Limited DBL Kalmath Zaraph Highways Limited	5.00	15.00	<u> </u>	20.00	2	0.66
		DBL Lucknow Sultanpur Highways Limited	5.00 55.00	205.00		5.00	1,345.00	1,435.00
		DBL Tuljapur Ausa Highways Limited	105.00	285.00 20.00	66.00	340.00	174.00	1,019.00
		DBL Wardha Butibori Highways Private Limited	52.00	375.00	1.0	125.00 427.00	92.00	242.00
		DBL Yavatmal Wardha Highways Private Limited	800.00	30.00		830.00	15.00	398.00 15.00
		DBL Mahagaon Yavatmal Highways Private Limited DBL Chandikhole Bhadrak Highways Ltd	100.00			100.00		273.00
		DBL Rewa Sidhi Highways Pvt Ltd	390.00 170.00		-	390.00		8,550.00
		DBL Uchera-Nagod Tollways Limited		<u>.</u>		170.00	*	0.33
		DBL Byrapura Challakere Highways Pvt. Ltd.	90.00	₩.		90.00	20	
		Associate						
		DBL Bangalore Nidagatta Highways Pvt Ltd	360.00	440.00		taracana an		
		DBL Nidagatta Mysore Highways Private Ltd	28,690.78	440.00		800.00 28,690.78	•	0.66
					070	20,030.76		
			32,971.78	6,477.00	938.00	39,448.78	4,299.00	21,430.99
5	Repayment Loan from Related parties	Subsidiary						
		DBL Ashoknagar Vidisha Tollways Private Limited DBL Betul Sarni Tollways Private Limited		•	103.00		103.00	301.00
		DBL Bankhlafata Dogawa Tollways Limited	500.00 289.77	156.00	145.00	500.00	415.00	715.00
		DBL Hassan Periyapatna Tollways Limited	203.77	156.00	139.00 383.00	445.77	769.00	769.00
		DBL Jaora Sailana Tollways Limited	12	138.00	303.00	138.00	383.00 378.00	473.00 604.00
		DBL Hata Dargawon Tollways Limited	135.50	70.50	100,00	206.00	100.00	253.00
		DBL Hirekerur Ranibennur Tollways Private Limited DBL Sitamau Suwasara Tollways Limited	(1	-	0.07		0.07	300.07
		DBL Mundargi Harapanahalli Tollways Private Limited		•	28.00 367.00		28.00	28.00
		DBL Mundi Sanawad Tollways Limited	55.00	75.00	16.00	130.00	367.00 262.00	382.00
		DBL Patan Rehli Tollways Limited	459.63	811.00	730.00	1,270.63	2,138.00	549.00 2,228.00
		DBL Nadiad Modasa Tollways Private Limited DBL Sardarpur Badnawar Tollways Limited	120.00	-	294.00	120.00	294.00	376.00
		DBL Silwani Sultanganj Tollways Limited		72.92			90.00	117.00
		DBL Tikamgarh Nowgaon Tollways Limited	<u> </u>	72.52	88.08	72.92	88.08	98.08
		DBL Uchera Nagod Tollways Limited	-	<u> </u>			132.00	214.00
		Jalpa Devi Tollways Limited Shrem Roadways Private Ltd	1,150.00	1,100.00	1,310.90	2,250.00	3,364.30	3,364.30
		Shrem Tollway Private Limited	•	3				12.00
	-	DBL Anandapuram Anakapalli Highways Private Limited		2,625.00	<u> </u>	2,625.00	12.00	
		DBL Sangli Borgaon Highways Limited	4	900,00	•	900.00	- 5	0.57
		DBL Bellary Byrapura Highways Private Limited DBL Gorhar Khairatunda highways Private Limited	65.00	88.05.55		65.00		0.77
	- 8	OBL Kalmath Zaraph Highways Limited	5.00	15.00		15.00	-	0.66
		OBL Lucknow Sultanpur Highways Limited	5.00	925.00	2,284.20 25.00	5.00 925.00	2,284.20	3,102.23
		OBL Mahagaon Yavatmal Highways Private Limited		105.00	-	105.00	93.00	194.00 168.00
		DBL Tuljapur Ausa Highways Limited DBL Wardha Butibori Highways Private Limited	50.00	150.00		200.00	478.89	495.89
		DBL Yavatmal Wardha Highways Private Limited	30.16	*	•		MENTA	AAV 243.00
		DBL Rewa Sidhi Highways Pvt Ltd	30.16	0.33	8. .	30.16	1/5/15/00	15.00
		DBL Chandikhole Bhadrak Highways Private Ltd	2,500.00	-		0.33 2,500.00	1181	1211 .
					950	2,500.00	 \ \ 	PRIVA
							[\Z	\$
							MEN LINE	151
							Marie	
							- SHR	031
							-	

Sr No	Transactions	Name of Related Parties	Quarter ended 30th September, 2023	Quarter ended 30th June, 2023	Quarter ended 30th September, 2022	Six Months ended 30th September, 2023	Six Months ended 30th September, 2022	Year ended 31st March 2023
		Associate		L. L				
		DBL Bangalore Nidagatta Highways Private Ltd	440.66	_		440.66		
		DBL Nidagatta Mysore Highways Private Ltd	18,645.52	•	-	18,645.52	-	1
6		**************************************	24,446.24	7,143.75	6,013.25	31,589.98	11,811.54	15,023.57
	Investment Made In Equity	Subsidiary					11,011.54	13,023.57
		DBL Ashoknagar Vidisha Tollways Private Limited	3 40 3	74	1,897.00		1,897.00	1,897.00
		DBL Bankhlafata-Dogawa Tollways Ltd	X. 3	.tr ≗ fi	3,758.00		3,758.00	3,758.00
		DBL Hassan Periyapatna Tollways Ltd			9,057.00	2	9,057.00	9,057.00
		DBL Hata Dargawon Tollways Limited	-		2,237.00	-	2,237.00	2,237.00
		DBL Hirekerur Ranibennur Tollways Private Limited		製 造 3	5,466.00	_	5,466.00	5,466.00
		DBL Jaora Sailana Tollways Ltd	-		6,186.00		6,186.00	6,186.00
		DBL Mundargi Harapanahalli Tollways Private Limited DBL Mundi Sanawad Tollways Ltd	が 事 員	•	6,113.00		6,113.00	6,113.00
		DBL Nadiad Modasa Tollways Private Limited	S#0		2,142.00		2,142.00	2,142.00
		DBL Patan Rehli Tollways Ltd		(10)	8,711.00	<u> </u>	8.711.00	8,711.00
		DBL Silwani Sultanganj Tollways Ltd	1540	((素)	9,414.00	7141	9,414.00	9,414.00
		DBL Silwani Sultanganj Toliways Ltd	-	2	4,623.00	0.40	4,623.00	4,623.00
		DBL Sitamau Suwasara Tollways Ltd DBL Tikamgarh Nowgaon Tollways Ltd	•	(₩)	2,186.00	-	2,186.00	2,186.00
		DBL Uchera Nagod Tollways Ltd	•	•	5,108.00		5,108.00	5,108.00
		DBL Volent Zame III by the III to I		•	7,446.00	-	7,446.00	7,446.00
		DBL Kalmath Zarap Highways Limited	(-)		•		7,110.00	10,336.00
		DBL Yavatmal Wardha Highways Private Limited		(# 0)				19,110.00
		DBL Mahagaon Yavatmal Highways Private Limited		: 	-	-	0	21,594.00
		DBL Wardha Butibori Highways Private Limited	7-	-		2.	ē	20,704.00
		DBL Luknow Sultanpur Highways Limited DBL Tuljapur Ausa Highways Limited	5.5	-	-		2	30,069.00
				7	-		8	16,206.00
		Jalpa Devi Tollways Limited	-	-	1,37,709.00	-	1,37,709.00	1,37,709.00
		DBL Betul Sarni Tollways Private Limited		-	4,151.00	-	4,151.00	4,151,00
		DBL Sardarpur Badnawar Tollways Limited			1,000.00	(2)	1,000.00	
		Suryavanshi Infrastructure Private Limited		-	1,680.00	12.	1,680.00	1,000.00
		DBL Anandapuram Anakapalli Highways Private Limited DBL Sangli Borgaon Highways Limiited	÷	-		-	1,680.00	1,680.00 11,465.90
		DBL Bellary Byrapura Highways Private Limited	•			-	<u> </u>	9,049.16
		DBL Gorhar Khairatunda Highways Private Limited	-	•	S#3	-	3	5,466.25
		DBL Byrapura Challakere Highways Pvt Ltd		-	2	-	-	4,517.34
		DBL Chandikhole Bhadrak Highways Ltd	•	<u>-</u>	-		12	9,072.44
		DBL Rewa Sidhi Highways Pvt Ltd	4,197.00	-	1,=1;	4,197.00		2,450.00
		DDL Newa Sidni Highways PVt Ltd	6,656.80	2		6,656.80	0.40	5,527.20
		Associate						5,527.20
		DBL Bangalore Nidagatta Highways Pvt Ltd						
		DBL Nidagatta Mysore Highways Private Ltd		-		*	(<u>#</u>)	8,149.68
		Inghways rhvate Ltd	9,556.47		r <u>a</u>	9,556.47	3. - 3	0,145.00
			20,410.27					



),*	
Sr No	Transactions	Name of Related Parties	Quarter ended 30th September, 2023	Quarter ended 30th June, 2023	Quarter ended 30th September, 2022	Six Months ended 30th September, 2023	Six Months ended 30th September, 2022	Year ended 31st Marci 2023
-	200 - 51111600 - 1							
7		Shrem Roadways Private Limited						
	Reduction in Equity	Shrem Infraventure Private Limited		-	88,788.68		88,788.68	88,788.68
		Shrem Tollway Private Limited			1,32,366.41	•	4 22 200 44	1,33,325.6
				-	2,21,155.09	·	1,32,366.41 2,21,155.09	1,32,366.4 3,54,480.70
8	Investment Made In NCD's	2020.0020						
		Subsidiary						
		DBL Anandapuram Anakapalli Highways Private Limited DBL Sangli Borgaon Highways Limiited	. . .	17 4 1	₩	<u>~</u>	250	82,717.0
		DBL Bellary Byrapura Highways Private Limited	3	(-)		*		49,221.00
		DBL Gorhar Khairatunda Highways Private Limited	-		5	•	(**) (41,237.00
		DBL Byrapura Challakere Highways Pvt Ltd	•	20,130.00		20,130.00	•	35,931.00
		DBL Chandikhole Bhadrak Highways Ltd		20,100.00		20,130.00	•	20,589.53
		DBL Rewa Sidhi Highways Pvt Ltd	•	-	₫	-		62,349.00
		Associate					17.	45,147.00
		DBL Bangalore Nidagatta Highways Pvt Ltd						
		DBL Nidagatta Mysore Highways Private Ltd		•		8.7		99,455.00
		Doe Hougaita Prysore Frighways Frivate Ltd	1,04,906.00		•	1,04,906.00		
			1,04,906.00	20,130.00		1,25,036.00		4,36,646.52
9	Redemption of Investment in NCD's							4,30,040.32
	,	Subsidiary						
		DBL Ashoknagar Vidisha Tollways Private Limited	370.00		0.222220	A278956000		
		DBL Hassan Periyapatna Tollways Limited	370.00	- J.	375.00	370.00	375.00	468.00
		DBL Hirekerur Ranibennur Tollways Private Limited	-		1,450.00 710.00	-	1,450.00	1,950.00
		DBL Mundargi Harapanahalli Tollways Private Limited		-	189.50		710.00	1,265.00
		DBL Patan Rehli Tollways Limited	550.00	210.00	259.00	760.00	189.50 259.00	539.50 259.00
		DBL Tikamgarh Nowgaon Tollways Limited DBL Bankhlafata Dogawa Tollways Limited		-			600.00	1,360.00
		DBL Betul Sami Tollways Private Limited	580,00	600.00	600.00	1,180.00	849.00	849.00
		DBL Hata Dargawon Tollways Limited	24000	896.00	•	896.00	700.00	1,537.00
		DBL Jaora Sailana Tollways Limited	210.00	400.00	250.00	210.00	250.00	450.00
		DBL Mundi Sanawad Tollways Limited	<u>.</u>	130.00	•	130.00	630.00	1,160.00
		DBL Nadiad Modasa Tollways Private Limited	455.00	550.00	•	550.00	460.00	975.00
		DBL Sardarpur Badnawar Tollways Limited	433.00	300.00	•	455.00		475.00
		DBL Silwani Sultanganj Tollways Limited	_	300.00	580.00	300.00	225.00	500.00
		DBL Sitamau Suwasara Tollways Limited	137.00	<u> </u>	314.50	137.00	580.00	580.00
		DBL Tikamgarh Nowgaon Tollways Ltd		575.00	5 14.50	575.00	710.50	710.50
		DBL Uchera Nagod Tollways Limited	•	•	260.00	373.00	260.00	200.00
		Jalpa Devi Tollways Limited	960.00	1,510.00	353.00	2,470.00	353.00	260.00
		DBL Anandapuram Anakapalli Highways Private Limited DBL Sangli Borgaon Highways Limiited	•	1,000.00		1,000.00	333.00	4,346.00 8,040.00
			971.02.17km	1,400.00		1,400.00	<u> </u>	2,920.00
		DBL Bellary Byrapura Highways Private Limited DBL Gorhar Khairatunda Highways Private Limited	1,700.00			1,700.00		3,343.00
			9 7 1	1,350.00		1,350.00	-	2,230,00
		DBL Tuljapur Ausa Highways Limited DBL Lucknow Sultanpur Highways Limited	-			n vaterate and the value	1,700.00	4,720.00
		DBL Kalmath Zaraph Highways Limited		4,600.00		4,600.00	4,273.00	8,274.00
		DBL Mahagaon Yavatmal Highways Private Limited	3,760.00	990.00	370.00	4,750.00	1,637.00	3,537.00
		DBL Wardha Butibori Highways Private Limited	7	•		-	3,583.00	6,083.00
		DBL Byrapura Challakere Highways Pvt Ltd			46.00		3,846.00	7,706.00
		DBL Yavatmal Wardha Highways Private Limited		23,699.53		23,699.53	CONTRACT TO THE	
		DBL Chandikhole Bhadrak Highways Ltd	- 2	2=43	2,500.00	•	2,500.00	2,597.00
		DBL Rewa Sidhi Highways Pvt Ltd	2	3,650,00				5,200.00
			_	3,030.00	-	3,650.00	•	•



Sr No	Transactions	Name of Related Parties	Quarter ended 30th September, 2023	Quarter ended 30th June, 2023	Quarter ended 30th September, 2022	Six Months ended 30th September, 2023	Six Months ended 30th September, 2022	Year ended 31st March 2023
718 41 2		Associate						
		DBL Bangalore Nidagatta Highways Pvt Ltd DBL Nidagatta Mysore Highways Private Ltd	5,100.00 7,600.00		•	5,100.00 7,600.00	•	:
		_	21,422.00	41,460,53	8,257.00	62,882.53	26,140.00	72,334.00
10	Return of Unit Capital	Sponsor					20,140.00	72,334.00
	The state of the s	Shrem Infra Invest Private Limited	25	3,034.35	6,341.89	3,034.35	13,800.91	24,284.90
		Directors and KMP having significant Influence over entity Shrem Enterprises Private Limited (formerly known as Shrem Offshore Wind Private Limited)		1,090.76		1000 75		1,561.97
		Section of Control of		1,050.70		1,090.76	390	1,501.57
		Nitan Chhatwal		8.32	16.14	8.32	35.12	61.93
		Smita Nitan Chhatwal	•	2.66	5.17	2.66	11.24	19.83
		Shrem Investment Private Limited Nitan Chhatwal (on behalf of CGT)	•	415.83	806.80	415.83	1,755.72	3,096.02
		Hitesh Chhatwal		363.46	705.18	363.46	1,534.59	2,706.07
		R S Infra Advisors and Consultant LLP	•	8.32	16.14	8.32	35.12	61.93
		- The state of the		348.27	675.72	348.27	1,470.47	2,593.01
2700	Dividend Paid to unitholders	·		5,271.97	8,567.04	5,271.97	18,643.17	34,385.67
11	Timesia i dia to dilitiolideis	Sponsor						
		Shrem Infra Invest Private Limited	4,695.24	2,551.38		7,246.62	<u> </u>	3,439.08
		Directors and KMP having significant Influence over entity				*		
		Shrem Enterprises Private Limited (formerly known as Shrem Offshore Wind Private Limited)	1,687.79	917.14	52	2,604.93		245.35
		Nitan Chhatwal	12.87					
		Smita Nitan Chhatwal	6.18	6.99	•	19.86		8.77
		Shrem Investment Private Limited	643.44	2.24 349.64		8.42	5	2.81
		Nitan Chhatwal (on behalf of CGT)	562.40	305.61		993.08 868.01	-	438.54
		Hitesh Chhatwal	12.87	6.99		19.86		383.31
		R S Infra Advisors and Consultant LLP	538.90	292.84	•	831.74	8	8.77
			8,159.69	4,432.83		12,592.52		367.29 4,893.92
12	Interest to unit holders	Sponsor						
		Shrem Infra Invest Private Limited	2,598.33	568.21	2,374.22	3,166.54	3,272.84	6,222.92
		Directors and KMP having significant Influence over entity						
		Shrem Enterprises Private Limited (formerly known as Shrem	934.02	204.26		46000000	3520	
		Offshore Wind Private Limited)				1,138.28		257.49
		Nitan Chhatwal	2.12	Rosso				237,43
		Smita Nitan Chhatwal	7.12 3.42	1.56	6.04	8.68	8.33	15.86
		Shrem Investment Private Limited	356.08	0.50 77.87	1.93	3.92	2.67	5.07
		Nitan Chhatwal (on behalf of CGT)	311.23	68.06	302.04	433.95	416.36	792.74
		Hitesh Chhatwal	7.12	1.56	264.00 6.04	379.29	363.92	692.90
		R S Infra Advisors and Consultant LLP	298.23	65.22	252.97	8.68 363.45	8.33	15.86
			4,515.55	987.24	3,207.25	5,502.79	348.72 4.421.16	663.95
13	Advance Taken from SPV	Subsidiary				3,302.73	4,421.16	8,666.79
		DBL Uchera-Nagod Tollways Limited	325.00	_	<u> </u>	325.00		
		DBL Silwani Sultanganj Tollways Limited	800.00	594.75	2	1,394,75	•	650.00
		DBL Sitamau Suwasara Tollways Limited	240.00	215.00		455.00	3	(-
		DBL Jaora Sailana Tollways Limited	140.00	•	i i	140.00		-
		DBL Nadiad Modasa Tollways Private Limited Shrem Roadways Private Limited	615.00		-	615.00		
		133	2,120.00	809.75		2,929.75		650.00
						2,323.75	-	1,300.00



, N	arration	Name of Related Parties	As at 30th September, 2023	As at 30th September,	(Rs.in Lakhs) As at 31st March, 202
Investments		In Equity	Unaudited	2022 Unaudited	Audited
(Company of the Company of the Compa		Shrem Infraventure Private Limited			6/00/2005
		Shrem Roadways Private Limited	11.19	1,33,336.80	11.1
		Shrem Tollway Private Limited	4.32	4.32	4.3
		DBL Ashoknagar Vidisha Tollways Private Limited	109.28	109.28	109.2
		DBL Bankhlafata Dogawa Tollways Limited	1,897.00	1,897.00	1,897.0
		DBL Hassan Periyapatna Tollways Limited	3,758.00	3,758.00	3,758.0
		DBL Hata Dargawon Tollways Limited	9,057.00	9,057.00	9,057.0
		DBL Hirekerur Ranibennur Tollways Private Limited	2,237.00	2,237.00	2,237.0
		DBL Jaora Sailana Tollways Limited	5,466.00	5,466.00	5,466.0
		DBL Mundargi Harapanahalli Tollways Private Limited	6,186.00	6,186.00	6,186.0
		DBL Mundi Sanawad Tollways Limited	6,113.00	6,113.00	6,113.
		DBL Nadiad Modasa Tollways Private Limited	2,142.00	2,142.00	2,142.0
		DBL Patan Rehli Tollways Limited	8,711.00	8,711.00	8,711.
		DBL Silwani Sultanganj Tollways Limited	9,414.00	9,414.00	9,414.
		DBL Sitamau Suwasara Tollways Limited	4,623.00	4,623.00	4,623.
		DBL Tikamgarh Nowgaon Tollways Limited	2,186.00	2,186.00	2,186.
		DBL Uchera Nagod Tollways Limited	5,108.00	5,108.00	5,108.
		Jalpa Devi Tollways Limited	7,446.00	7,446.00	7,446.0
		DBL Betul Sarni Tollways Private Limited	1,37,709.00	1,37,709.00	1,37,709.0
		DBL Sardarpur Badnawar Tollways Limited	4,151.00	4,151.00	4,151.0
		Suryavanshi Infrastructure Private Limited	1,000.00	1,000.00	1,000.0
		DBL Anandapuram Anakapalli Highways Private Limited	1,680.00	1,680.00	1,680.6
		DBL Sangli Borgaon Highways Limited	11,465.90	-	11,465.
		DBL Bellary Byrapura Highways Private Limited	9,049.16	2. 5 2.5	9,049.
		DBL Gorhar Khairatunda Highways Private Limited	5,466.25	•	5,466.2
		DBL Wardha Butibori Highways Private Limited	4,517.34	•	4,517.
		DBL Yavatmal Wardha Highways Private Limited	20,704.00	3 .	20,704.0
		DBL Kalmath Zaraph Highways Limited	19,110.00	-	19,110.0
		DBL Lucknow Sultanpur Highways Limited	10,336.00	±	10,336.0
		DBL Mahagaon Yavatmal Highways Private Limited	30,069.00	-	30,069.0
		DBL Tuljapur Ausa Highways Limited	21,594.00		21,594.0
		DBI Buranus Challeless History Davis	16,206.00	-	16,206.0
		DBL Byrapura Challakere Highways Pvt Ltd	9,072.44		9,072.4
		DBL Chandikhole Bhadrak Highways Ltd	6,647.00	-	2,450.0
		DBL Rewa Sidhi Highways Pvt Ltd	12,184.00		5,527.2
		Accordate			5,527.2
		Associate			
		DBL Bangalore Nidagatta Highways Pvt Ltd	8,149.68		8,149.6
		DBL Nidagatta Mysore Highways Private Ltd	9,556.47		0,115.0
			4,13,136.03	3,52,334.40	3,92,725.7
		In NCD's - Subsidiary			
		DBL Ashoknagar Vidisha Tollways Private Limited	1,732.00	2 405 00	12000000
		DBL Bankhlafata Dogawa Tollways Limited	1,291.00	2,195.00	2,102.0
		DBL Betul Sarni Tollways Private Limited	11,777.00	2,471.00	2,471.0
		DBL Hassan Periyapatna Tollways Limited	3,154.00	13,510.00	12,673.0
		DBL Hata Dargawon Tollways Limited	3,925.00	3,654.00	3,154.0
		DBL Hirekerur Ranibennur Tollways Private Limited		4,335.00	4,135.0
		DBL Jaora Sailana Tollways Limited	1,459.00	2,014.00	1,459.0
		DBL Mundargi Harapanahalli Tollways Private Limited	1,930.00	2,590.00	2,060.0
		DBL Mundi Sanawad Tollways Limited	1,157.00	1,507.00	1,157.0
		DBL Nadiad Modasa Tollways Private Limited	2,160.00	3,225.00	2,710.0
		DBL Patan Rehli Tollways Limited	1,000.00	1,930.00	1,455.0
		DBL Sardarpur Badnawar Tollways Limited	9,590.00	10,350.00	10,350.0
		DBL Silwani Sultanganj Tollways Limited	1,205.00	1,780.00	1,505.0
		DBL Sitamau Suwasara Tollways Limited	1,200.00	1,200.00	1,200.0
		DBL Tikamgarh Nowgaon Tollways Limited	500.00	636.50	637.0
		Jalpa Devi Tollways Limited	2,297.00	3,632.00	2,872.0
			38,325.00	44,788.00	40,795.0
		DBL Uchera Nagod Tollways Limited	1,000.00	1,000.00	1,000.0
		DBL Anandapuram Anakapalli Highways Private Limited	73,677.00	en e	74,677.0
		DBL Sangli Borgaon Highways Limited	44,901.00		46,301.0
		DBL Bellary Byrapura Highways Private Limited	36,194.00	_	37,894.0
		DBL Gorhar Khairatunda Highways Private Limited	32,351.00	<u> </u>	33,701.0
		DBL Kalmath Zaraph Highways Limited	14,710.00	21,360.00	40 400 0
		DBL Lucknow Sultanpur Highways Limited	52,900.00	61,501.00	19,460.0
		DBL Mahagaon Yavatmal Highways Private Limited	17,947.00	20,447.00	57,500.0
		DBL Tuljapur Ausa Highways Limited	10,756.00		17,947.0
		DBL Wardha Butibori Highways Private Limited	10,362.00	13,776.00	10,756.0
		DBL Yavatmal Wardha Highways Private Limited		14,222.00	10,362.0
		DBL Byrapura Challakere Highways Pvt Ltd	13,242.00	13,339.00	13,242.0
		DBL Chandikhole Bhadrak Highways Ltd	17,020.00		20,589.5
		DBL Rewa Sidhi Highways Pvt Ltd	57,149.00 41,497.00	•	57,149.0
			41,497,00		45,147.0
		Associate			
		DBI Rangalore Nidagetta History			
		DBL Bangalore Nidagatta Highways Pvt Ltd DBL Nidagatta Mysore Highways Private Ltd	94,355.00		99,455.0

2,45,462.50

6,35,915.53



Sr No	Narration	Name of Related Parties	As at 30th September, 2023	As at 30th September, 2022	As at 31st March, 2023
2	Trade Receivables & Interest		Unaudited	Unaudited	Audited
	Receivables	DRI Acharasas Vidinta Tallanda			
		DBL Ashoknagar Vidisha Tollways Private Limited DBL Bankhlafata Dogawa Tollways Limited	21.71	52.65	(0.35
		DBL Betul Sarni Tollways Private Limited	0.11	0.03	184.63
		DBL Hassan Periyapatna Tollways Limited	335.98	447.30	681.39
		DBL Hata Dargawon Tollways Limited	283.34 40.90	4470	23.85
		DBL Hirekerur Ranibennur Tollways Private Limited	264.63	44.52 0.43	48.78
		DBL Jaora Sailana Tollways Limited	56.26	130.94	34.05 133.89
		DBL Mundargi Harapanahalli Tollways Private Limited	141.13	130.54	15.91
		DBL Mundi Sanawad Tollways Limited	23.41	104.61	131.58
		DBL Nadiad Modasa Tollways Private Limited DBL Patan Rehli Tollways Limited	22.60	-	9.04
		DBL Sardarpur Badnawar Tollways Limited	3.45	0.03	791.68
		DBL Silwani Sultangani Tollways Limited	86.68	121.32	156.42
		DBL Sitamau Suwasara Tollways Limited	0.14	-	48.01
		DBL Tikamgarh Nowgaon Tollways Limited	0.22 28.70	J.,_	10.63
		DBL Uchera Nagod Tollways Limited	12.02	4.47 0.01	129.63
		Jalpa Devi Tollways Limited	86.46	17.00	12.12 45.99
		Suryavanshi Infrastructure Private Limited	19.60	0.03	2.40
		DBL Anandapuram Anakapalli Highways Private Limited	3,697.45	-	3,650.19
		DBL Sangli Borgaon Highways Limited	1,836.26		2,179.65
		DBL Bellary Byrapura Highways Private Limited	294.32	· ·	789.95
		DBL Gorhar Khairatunda Highways Private Limited DBL Wardha Butibori Highways Private Limited	1,254.95	-	1,453.55
		DBL Yavatmal Wardha Highways Private Limited	826.46	•	427.49
		DBL Byrapura Challakere Highways Pvt Ltd	268.41	208.33	466.04
		DBL Tuljapur Ausa Highways Limited	628.56		217.79
		DBL Kalmath Zaraph Highways Limited	199.26 197.79	420.56	377.96
		DBL Lucknow Sultanpur Highways Limited	2,951.53	3,072,95	59.83
		DBL Mahagaon Yavatmal Highways Private Limited	758.02	700.22	3,201.71 569.65
		DBL Chandikhole Bhadrak Highways Ltd	782.23	-	267.80
		DBL Rewa Sidhi Highways Pvt Ltd	1,809.73		48.24
		Associate			3.577
		DBL Bangalore Nidagatta Highways Pvt Ltd			
		DBL Nidagatta Mysore Highways Private Ltd	3,198.09	-	91.89
		Thungaria Trysore Triginvays Frivate Ltd	1,217.73		-
3	Loans and Advances		21,348.13	5,325.38	16,261.37
-57	Louis and Advances	DBL Betul Sarni Tollways Private Limited			
		DBL Hassan Periyapatna Tollways Limited	3,478.80	2,577.80	3,267.80
		DBL Ashoknagar Vidisha Tollways Private Limited	347.00	-	•
		DBL Hata Dargawon Tollways Limited	25.00	30.00	
		DBL Hirekerur Ranibennur Tollways Private Limited	200.00	343.00	237.00
		DBL Jaora Sailana Tollways Limited	1,395.93	1,265.93	1,131.93
		DBL Mundargi Harapanahalli Tollways Private Limited	110.00	202.00	138.00
		DBL Mundi Sanawad Tollways Limited	318.00	585.00	298.00
		DBL Patan Rehli Tollways Limited	200.07	1,047.70	1,015.70
		DBL Sardarpur Badnawar Tollways Limited	2,388.00	2,154.00	2,168.00
		DBL Silwani Sultanganj Tollways Limited		-	72.92
		DBL Tikamgarh Nowgaon Tollways Limited	30.00	82.00	
		DBL Uchera Nagod Tollways Limited	27	•	
		DBL Wardha Butibori Highways Private Limited DBL Yavatmal Wardha Highways Private Limited	582.00	-	155.00
		Jalpa Devi Tollways Limited	799.84	_	•
		DBL Bankhlafata Dogawa Tollways Limited	•	-	•
		DBL Nadiad Madosa Tollways Private Limited		5	156.00
		DBL Sitamau Suwasara Tollways Limited	(:•)	-	
		DBL Anandapuram Anakapalli Highways Private Limited	1,695.00	-	
		DBL Sangli Borgaon Highways Limited	1,805.00	5	3,815.00
		DBL Bellary Byrapura Highways Private Limited	1,003.00	ā	950.00
		DBL Gorhar Khairatunda Highways Private Limited	5.00		
		DBL Kalmath Zaraph Highways Limited	-	728.03	(0.00)
		DBL Lucknow Sultanpur Highways Limited	240.00	81.00	825.00
		DBL Mahagaon Yavatmal Highways Private Limited	100.00		105.00
		DBL Tuljapur Ausa Highways Limited	55.00		130.00
		DBL Chandikhole Bhadrak Highways Ltd DBL Rewa Sidhi Highways Pvt Ltd	6,440.00	1	8,550.00
		DBL Byrapura Challakere Highways Pvt Ltd	170.00	₩.	0.33
			90.00	(L T)	(*)
		Associate			
		DBL Bangalore Nidagatta Highways Pvt Ltd	360.00		0.66
		DBL Nidagatta Mysore Highways Private Ltd	10,045.26		-
					496
			30,879.90	9,096.46	23,016.34



Sr No	Narration	Name of Related Parties	As at 30th September, 2023	As at 30th September, 2022	As at 31st March, 2023
4	Advance taken	DBL Uchera-Nagod Tollways Limited	Unaudited	Unaudited	Audited
		DBL Silwani Sultanganj Tollways Limited	975.00		650.00
		DBL Sitamau Suwasara Tollways Limited	1,394.75	-	
		DBL Jaora Sailana Tollways Limited	455.00	-	
		DBL Nadiad Madosa Tollways Private Limited	140.00	<u> </u>	_
		Shrem Roadways Private Limited	615.00	-	620
		Smelli Roadways Private Limited	650.00		650.00
			4,229.75	-	1,300.00
5	Trade Payable	Investment Manager Shrem Infra Investment manger Private L Investment Manager		0.00	
				0.00	161.64
6	Interest Payable			0.00	161.64
	li	DBL Hassan Periyapatna Tollways Ltd DBL Mundargi Harapanahalli Tollways Private Limited		1.57	- 100
		DBL Nadiad Modasa Tollways Private Limited	€. 	0.54	-
		DBL Silwani Sultangani Tollways Limited		0.01	-
		DBL Sitamau Suwasara Tollways Limited		0.93	-
		DBL Kalmath Zaraph Highways Limited		6.36	
		DBL Wardha Butibori Highways Private Limited	7.85	1.94	-
				0.67	
7	Advance payable		`	12.02	
	Paragraphic	DBL Silwani Sultanganj Tollways Limited	12	0.00	
				0.08	





2nd Floor, Kapur House. Paranjape B Scheme Road No.1, Vile Parle (E). Mumbai 400057 T: 91 22 2663 3500 www.mmchitale.com

Independent Auditor's Review Report on the Quarterly and Half-Yearly Unaudited Consolidated Interim Financial Information of the Trust Pursuant to the Regulation 23 of the SEBI (Infrastructure Investment Trusts) Regulations, 2014, as amended

The Board of Directors of

Shrem Infra Investment Manager Private Limited (Formerly known as Shrem Financial Private Limited as Investment Manager of Shrem InvIT)

- 1) We have reviewed the accompanying statement of unaudited consolidated interim financial information of Shrem InvIT ("the Trust") and its subsidiaries (the Trust and its subsidiaries together referred to as "the Group") and its associates for the quarter and half year ended September 30, 2023 prepared in accordance with Chapter 4 of Master Circular No. SEBI/HO/DDHS-PoD-2/P/CIR/2023/115 dated July 6, 2023 ("SEBI Master Circular") being submitted by Shrem Infra Investment Manager Private Limited (Formerly known as Shrem Financial Private Limited) ("Investment Manager") pursuant to the requirements of Regulation 23 of the Securities and Exchange Board of India (Infrastructure Investment Trusts) Regulations, 2014 as amended ("SEBI Regulations"), read with the SEBI Master Circular.
- 2) This Statement, which is the responsibility of the Investment Manager and have been approved by the Board of Directors of the Investment Manager, has been prepared in accordance with recognition and measurement principles laid down in Indian Accounting Standards 34 "Interim Financial Reporting" (Ind AS 34), as prescribed under Section 133 of the Companies Act, 2013 ("the Act") read with relevant rules issued thereunder, other accounting principles generally accepted in India and in compliance with the SEBI Master Circulars. Our responsibility is to express a conclusion on the Statement based on our review.

Scope of Review

- 3) We conducted our review in accordance with the Standard on Review Engagements (SRE) 2410 "Review of Interim Financial Information Performed by the Independent Auditor of the Entity" issued by The Institute of Chartered Accountants of India. This standard requires that we plan and perform the review to obtain moderate assurance as to whether the Statement is free from material misstatement. A review of interim financial information consists of making inquiries, primarily of Investment Manager personnel responsible for financial and accounting matters, and applying analytical and other review procedures. A review is substantially less in scope than an audit conducted in accordance with Standards on Auditing and consequently does not enable us to obtain assurance that we would become aware of all significant matters that might be identified in an audit. Accordingly, we do not express an audit opinion.
- 4) The statement includes the result of the following entities:
 - 1) Shrem Infraventures Private Limited (Subsidiary Company)
 - 2) Shrem Roadways Private Limited (Subsidiary Company)
 - 3) Shrem Tollways Private Limited (Subsidiary Company)
 - 4) Suryavanshi Infrastructure Private Limited (Subsidiary Company)
 - 5) DBL Nadiad Modasa Tollways Private Limited (Subsidiary Company)
 - 6) DBL Jaora-Sailana Tollways Limited (Subsidiary Company)

Jens-



- 7) DBL Bankhlafata-Dogawa Tollways Limited (Subsidiary Company)
- 8) DBL Mundargi Harapanahalli Tollways Private Limited (Subsidiary Company)
- 9) DBL Hassan- Periyapatna Tollways Limited (Subsidiary Company)
- 10) DBL Hirekerur Ranibennur Tollways Private Limited (Subsidiary Company)
- 11) DBL Sardarpur Badnawar Tollways Limited (Subsidiary Company)
- 12) DBL Silwani Sultanganj Tollways Limited (Subsidiary Company)
- 13) DBL Mundisanawad Tollways Limited (Subsidiary Company)
- 14) DBL Sitamau- Suwasara Tollways Limited (Subsidiary Company)
- 15) DBL Uchera-Nagod Tollways Limited (Subsidiary Company)
- 16) DBL Ashoknagar-Vidisha Tollways Private Limited (Subsidiary Company)
- 17) DBL Betul-Sarni Tollways Private Limited (Subsidiary Company)
- 18) DBL Tikamgarh- Nowgaon Tollways Limited (Subsidiary Company)
- 19) DBL Hatadargawon Tollways Limited (Subsidiary Company)
- 20) DBL Patanrehli Tollways Limited (Subsidiary Company)
- 21) DBL Luknow Sultanpur Highways Limited (Subsidiary Company)
- 22) DBL Kalmath Zarap Highways Limited (Subsidiary Company)
- 23) DBL Yavatmal Wardha Highways Private Limited (Subsidiary Company)
- 24) DBL Mahagaon Yavatmal Highways Private Limited (Subsidiary Company)
- 25) DBL Wardha Butibori Highways Private Limited (Subsidiary Company)
- 26) DBL Tuljapur Ausa Highways Limited (Subsidiary Company)
- 27) Jalpadevi Tollways Limited (Subsidiary Company)
- 28) DBL Anandapuram Anakapalli Highways Private Limited (Subsidiary Company)
- 29) DBL Bellary Byrapura Highways Private Limited (Subsidiary Company)
- 30) DBL Gorhar Khairtunda Highways Private Limited (Subsidiary Company)
- 31) DBL Sangli Borgaon Highways Limited (Subsidiary Company)
- 32) DBL Byrapura Challakere Highways Private Limited (Subsidiary Company)
- 33) DBL Rewa Sidhi Highways Private Limited (Subsidiary Company)
- 34) DBL Chandikhole Bhadrak Highways Private Limited (Subsidiary Company)
- 35) DBL Nidagatta Mysore Highways Private Limited (Associate Company)
- 36) DBL Bangalore Nidagatta Highways Private Limited (Associate Company)

Conclusion

5) Based on our review conducted and procedure performed as stated in paragraph 3 above and based on the consideration of review reports of other auditors referred to in paragraph 6 and 7 below, nothing has come to our attention that causes us to believe that the accompanying Statement, prepared in accordance with the recognition and measurement principles laid down in the aforesaid Indian Accounting Standards (Ind AS') as prescribed under Section 133 of the Companies Act, 2013 ("the Act") and other accounting principles generally accepted in India, has not disclosed the information required to be disclosed in terms of Regulation 23 of the SEBI Regulations as amended, read with the SEBI Master Circular, including the manner in which it is to be disclosed, or that it contains any material misstatement.

Emphasis of Matter

6) We draw your attention to Note 7of the consolidated unaudited interim financial information which explain that the subsidiary Companies has created debentures redemption reserve as

Jung-



required under section 71(4) of the Companies Act, 2013 read with rule 18 (7) of Companies (Share Capital and Debentures) Rules, 2014 except for nine subsidiary companies which have not created debentures redemption reserve on account of losses and fourteen subsidiary companies which has partially created debentures redemption reserve due to inadequacy of profit.

Our conclusion is not modified in respect of this matter.

7) We did not review the interim financial information and other disclosures of Fourteen subsidiaries included in the consolidated unaudited interim financial information, whose interim financial information reflect total revenues of Rs.30,991.40 lakhs for the quarter ended September 30, 2023 and of Rs. 64,374.63 lakhs for the half year ended September 30, 2023 and total net profit / (loss) after taxes Rs.13,519.10 lakhs for the quarter ended September 30, 2023 and of Rs.26,444.62 lakhs for the half year ended September 30, 2023 and total comprehensive income / (loss) of Rs.13,519.10 lakhs for the quarter ended September 30, 2023 and of Rs.26,444.62 lakhs for the half year ended September 30, 2023, as considered in this statement. This interim financial information has been reviewed by other auditor whose report has been furnished to us by the investment manager and our conclusion on the information, in so far as it relates to the amounts and disclosures included in respect of this subsidiary, is based solely on the report of the other auditors and the procedures performed by us as stated in paragraph 3 above

The Statement also includes Group's share of profit / (loss) after tax of Rs.2,321.86 Lakhs for the quarter ended and Rs. 2,802.90 Lakhs for the half year ended 30th September 2023 and other comprehensive income / (loss) of Rs. Nil Lakhs for the quarter and half-year ended 30th September 2023 as considered in the statement, in respect of two associates. These unaudited interim financial information have been reviewed by other auditors whose reports have been furnished to us by the investment manager and our conclusion on the Statement, so far as it relates to the amounts and disclosure included in respect of these associates is based solely on the reports of other auditors and the procedures performed by us as stated in paragraph 3 above

Our conclusion on the statement is not modified in respect of the above matters.

For Mukund M. Chitale & Co Chartered Accountants Firm Reg. No. 106655W

(S.M. Chitale) Partner

M. No. 111383

UDIN: 23111383BGTWOC7916

Place: Mumbai

Date: October 26, 2023

SHREM INVIT

SEBI Registration Number IN /InvIT/20-21/ 0017

UNAUDITED CONSOLIDATED INTERIM FINANCIAL INFORMATION FOR THE QUARTER AND SIX MONTHS ENDED 30TH SEPTEMBER, 2023

	T					•	(Rs.in Lakhs)
	Particulars	Quarter ended 30th September 2023	Quarter ended 30th June 2023	Quarter ended 30th September 2022	Six Months ended 30th September, 2023	Six Months ended 30th September, 2022	Year ended 31st March 2023
		Unaudited	Unaudited	Unaudited	Unaudited	Unaudited	Audited
1)	Income	NO NAME OF THE				-	10.750 PM 10.550 PM
	Revenue from Operations	44,301.72	46,680.49	30,955.21	90,982.21	56,700.44	1,38,433.01
×	Other income	1,744.76	1,358.08	1,143.83	3,102.84	2,101.95	4,958.24
	Total Income (I)	46,046.48	48,038.57	32,099.04	94,085.05	58,802.39	1,43,391.25
II)	Expenses						70.
	Investment Manager Fees	404.67	404.67	287.50	809.34	575.00	1,247.90
	Cost of Construction/Operation and Management Expenses	2,949.04	5,197.37	3,813.85	8,146.41	5,036.96	17,134.79
	Employee benefits expense	4.83	4.34	4.32	9.17	8.21	15.55
	Finance costs	13,728.72	12,313.23	6,045.66	26,041.95	11,211.78	27,682.15
	Depreciation/Amortisation	1,455.11	1,439.35	1,454.56	2,894.46	2,893.35	5,770.78
	Impairment in value of investments	2,799.64	2,799.64	9,714.48	5,599.28	9,714.48	32,701.65
	Other expenses	4,816.27	3,915.50	5,367.67	8,731.77	8,394.76	13,612.36
	Total expenses (II)	26,158.28	26,074.10	26,688.03	52,232.38	37,834.54	98,165.18
III)	Profit/(loss)before exceptional items and tax (I-II)	19,888.20	21,964.47	5,411.01	41,852.67	20,967.85	45,226.07
(IV)	Exceptional items					3.000 People 1 005000	-
(V)	Profit / (loss) before tax (III) - (IV)	19,888.20	21,964.47	5,411.01	41,852.67	20,967.85	45,226.07
(VI)	Tax expenses			,		,	,
	(a) Current tax	(15.46)	59.96	46.46	44.50	76.33	133.49
	(b) Deferred tax (credit)/charge	(4,255.23)	(193.88)	(0.14)	(4,449.11)	(0.28)	(3,209.16)
	(c) tax of earlier period	-	84 10 8 5 8		<u>→</u>	-	(45.38)
(VII)	Profit (Loss) for the year / period after tax (V - VI)	24,158.89	22,098.39	5,364.69	46,257.28	20,891.80	48,347.12
	Less: Share of Profit / (loss) of Pre-acquisition Period	-		="	*	2 = 2	-
	Add: Share of Profit/(Loss) of Associates	1,473.41	1,329.49	-	2,802.90	-	339.54
VIII)	Net Profit (Loss) for the year / period	25,632.30	23,427.88	5,364.69	49,060.18	20,891.80	48,686.66
IX)	Profit / (loss) for the period attributable to:						15.6
	(a) Interst of the Parent	25,358.98	23,193.45	4,999.94	48,552.43	20,225.87	48,399.86
	(b) Non-controlling Interest	273.32	234.43	364.75	507.75	665.93	286.80
(X)	Other Comprehensive Income				Y	000.00	200.00
(,,)	A (i) Items that will not be reclassified to profit or loss					4	
	(ii) Income tax relating to items that will not be reclassified to pr		-			5501	
	B (i) Items that will be reclassified to profit or loss	-	-	020	, T	-	
	(ii) Income tax relating to items that will be reclassified to profit of	- 1	-	-	-	-	
	(ii) income tax relating to items that will be reclassified to profit t		-	-	<u>.</u>	•	±₹05
(XI)	Total Comprehensive Income (VIII + IX)	25,358.98	23,193.45	4,999.94	48,552.43	20,225.87	48,399.86
(XII)	Earnings per unit (Issue Price per Unit is Rs 100)#						
:::3579201	(1) Basic (in Rs)	4.56	4.17	1.28	8.73	5.18	11.18
	(2) Diluted (in Rs)	4.56	4.17	1.28	8.73	5.18	11.18
				1.20	0.73	5.16	11.18

[#] Earning per unit for interim period is not annualised.

SHREM INVIT

SEBI Registration Number IN /InvIT/20-21/0017

Notes to Consolidated Interim Financial information of Shrem InvIT ("the Trust") for Quarter and Half year ended 30th September, 2023

- The Unaudited Consolidated Interim Financial Information for the Quarter and Half year ended 30th September, 2023 has been reviewed by the audit committee of Shrem Infra Investment Manager Pvt Ltd (Investment Manager to Shrem InvIT) and subsequently approved by Board of Directors of Investment Manager at its meeting held on 26th October, 2023.
- 2. The statutory auditors of the InvIT have carried out the Limited Review of the consolidated Interim financial information.
- 3. The Unaudited Consolidated interim Financial Information comprises of Consolidated Statement of profit and loss, explanatory notes thereto and the additional disclosures as required in Chapter 4 of Master Circular No. SEBI/HO/DDHS-PoD-2/P/CIR/2023/115 dated July 6, 2023 ("SEBI Master Circular") for the quarter and half year ended 30th September, 2023 being submitted by the Business Trust pursuant to the requirement of Regulation 23 of the SEBI (Infrastructure Investment Trusts) Regulations 2014, as amended from time to time read with SEBI circular.
- 4. The Board of Directors of the Investment Manager have declared Ninth distribution of Rs. 2.3400 per unit which comprises of Rs. 0.5489 per unit as Interest and Rs. 0.5500 per unit as Dividend and Rs. 1.2411 per unit as Return of Capital in its meeting held on 26th October, 2023.
- 5. Shrem InvIT acquired the equity share capital of the following companies ('Project SPVs') during the quarter ended September 30, 2023:-
 - 51% stake in DBL Rewa Sidhi Highways Private Limited (NHAI) on 01st August, 2023 (49% stake acquired as on 31st March, 2023)
 - 51% stake in DBL Chandikhole Bhadrak Highways Limited (NHAI) on 01st August, 2023(49% stake acquired as on 24th February, 2023)
 - 49% stake in DBL Nidagatta Mysore Highways Private Limited (NHAI) on 03rd August, 2023

The Trust acquired 3 SPV companies during the quarter, as stated in para 5 above for total consideration of Rs. 20,410.27 Lakhs . The goodwill / gain from bargain purchase has been computed considering the equity value of the Project SPVs as on the acquisition date.

6. Shrem InvIT has entered into a Term Sheet with Dilip Buildcon Limited (DBL) and DBL Infra Assets Limited (DIAL) to acquire 10 road assets (of which 9 road assets has been acquired by Shrem InvIT upto 30th September,2023) owned by DBL and DIAL for a proposed consideration of Rs. 2,34,900 Lakhs. As per the Term Sheet the definitive agreements was executed on 3rd March, 2022 subject to necessary approvals from the lenders and the Authorities and the proposed consideration may undergo change based on outcome of final due diligence and other aspects in that regard.

7. As per clause 8.2 of Articles of Association (AoA) of the Company, the Company is obliged to create Debenture Redemption Reserve equivalent to 25% of outstanding amount of debenture or limits prescribed by Section 71 of the Companies Act, 2013 read with Rule 18(7) of Companies (Issue of share capital & debentures) Rules, 2014, whichever is higher. However, in case of inadequacy of profit, the Company may opt for creation of DRR as per Companies (Issue of share capital & debentures) Rules, 2014 to the extent of availability of profits.

However, during the quarter and half year ended 30th September, 2023, Nine subsidiaries could not create Debenture Redemption Reserve (DRR), Fourteen subsidiaries could partially create Debenture Redemption Reserve (DRR) due to loss or inadequate profits.

The aforesaid subsidiary companies shall ensure that whenever it generates adequate profit, it shall create Debenture Redemption Reserve.

- 8. The trust has reviewed the future discounted cash flows of the intangible assets (Toll Collection Rights) and financial assets of its subsidiaries, The recoverable amount is higher than the carrying amount of the assets except for the Nine project assets and accordingly impairment in value of investments of Rs. 2,799.64 Lakhs and Rs. 5,599.28 Lakhs has been recognised in the statement of profit and loss for the quarter and half year ended September 30, 2023 respectively.
- Investors can view the results of the Trust on the Trust's website www.shreminvit.com or on National Stock Exchange (www.nseindia.com)



SEBI Registration Number IN /InvIT/20-21/ 0017

UNAUDITED CONSOLIDATED INTERIM FINANCIAL INFORMATION FOR THE QUARTER AND SIX MONTHS ENDED 30TH SEPTEMBER, 2023

Additional Disclosures as Required by Paragraph 6 of Annexure A to the Sebi Circular No. CIR/IMD/DF/127/2016

10: Commitments and Contingent Liabilities

Particulars	As at September 30, 2023 (Unaudited)	As at March 31, 2023 (Audited)		
Capital Commitments	Refer Note 6 of Financial information	Refer Note 6 of Financial information		
Contingent Liabilities	NIL	NIL		

11: Statement of earning per unit

Particulars	Quarter ended 30th September 2023	Quarter ended 30th June 2023	Quarter ended 30th September 2022	Six Months ended 30th September, 2023	Six Months ended 30th September, 2022	Year ended 31st March 2023
Profit / (loss) for the period/year (Amount in Rs Lakhs) Weighted Average number of units outstanding for computation of basic and diluted earning per unit (no in Lakhs) Earnings per unit (basic and diluted) (Rs.per unit)#	Unaudited 25,358.98 5,561.25 4.56	Unaudited 23,193.45 5,561.25 4.17			Unaudited 20,225.87 3,904.70 5.18	Audited 48,399.86 4,330.34 11.18



12: Related Parties Transactions

A. List of related parties of Shrem InvIT

Reporting Enterprise

Shrem Invit

List of related parties as on 30th September 2023

1) List of related parties as per the requirements of Ind AS 24 - "Related Party Disclosures" and as per Regulation 2(1)(zv) of the SEBI InvIT Regulations

Associate Companies

DBL Chandikhole Bhadrak Highways Ltd (Associate till 31st July 2023)

DBL Bangalore Nidagatta Highways Pvt Ltd (Associate From 31st March 2023)

DBL Rewa Sidhi Highways Pvt Ltd (Associate till 31st July 2023)

DBL Nidagatta Mysore Highways Pvt Ltd (Associate From O3rd August 2023)

Related parties where control exists

11)

A) Parties to the InvIT

Shrem Infra Invest Private Limited (Formerly known as Shrem Infra Structure Private Limited) (Sponsor)

Shrem Infra Investment manger Private Limited (Formerly known as Shrem Financial Private Limited)(Investment Manager)

Axis Trustee Services Limited (Trustee)

Shrem Road Projects Private Limited (Project Manager)

B) Director of the parties to the trust specified in category II (A) above

(i) Shrem Infra Structure Private Limited (Sponsor)

Nitan Chhatwal Smita Nitan Chhatwal

Krishani Nitan Chhatwal Shyam Sunder Malani

(ii) Shrem Infra Investment manger Private Limited (Investment Manager)

Nitan Chhatwal Smita Nitan Chhatwal Nikhil Pareek

(iii) Shrem Road Projects Pvt. Ltd. (Project Manager)

Piyush Sheetalchand Jain

Vineet taparia

(iv) Axis Trustee Services Limited (Trustee)

Rajesh Kumar Dahiya (Director) Ganesh Sankaran (Director)

Deepa Rath (MD & CEO)

C) Promoters of the parties to the trust specified in category II (A) above

(i) Shrem Infra Structure Private Limited (Sponsor)

Chhatwal Group Trust

Shrem Impex Pvt Ltd

(ii) Shrem Infra Investment manger Private Limited (Investment Manager)

Chhatwal Group Trust

Nitan Chhatwal

Hitesh Chhatwal

(iii) Shrem Road Projects Pvt. Ltd. (Project Manager)

Chhatwal Group Trust Nitan Chhatwal

Hitesh Chhatwal

d) Entity having significant Influence

Shrem Investment Private Limited

R S Infra Advisors and Consultant LLP

e) Directors and KMP having significant influence over entity

Shrem Enterprises Private Limited (formerly known as Shrem Offshore Wind private Limited)





(b) Transactions with the related parties:

Sr No	Transactions	Name of Related Parties	Quarter ended 30th September 2023	Quarter ended 30th June 2023	Quarter ended 30th September 2022	Six Months ended 30th September, 2023	Six Months ended 30th September,	Year ended 31s March 2023
			Unaudited	Unaudited	Unaudited	Unaudited	2022 Unaudited	Audited
2000							Jimadica	Addited
1	Income Interest income on Loan and advance	Associate						
		DBL Bangalore Nidagatta Highways Pvt Ltd	11.86	8.85	141	20.71	•	0.00
		DBL Chandikhole Bhadrak Highways Ltd	98.74	283.72		382.46		109.80
		DBL Rewa Sidhi Highways Private Limited	0.13	0.01	-	0.14		0.00
		DBL Nidagatta Mysore Highways Pvt Ltd	99.82			99.82		
			210.55	292.58	348	503.13	•	109.80
	Interest Income on NCDs	Associate						
		DBL Chandikhole Bhadrak Highways Ltd	653.46	4 077 54				
		DBL Rewa Sidhi Highways Private Limited	464.13	1,877.51 1,428.64	29 4 00	2,530.97	0.21	158.00
		DBL Bangalore Nidagatta Highways Pvt Ltd	3,131.93	3,261.39	-	1,892.77	1000	48.24
		DBL Nidagatta Mysore Highways Pvt Ltd	2,260.21	3,201.35	920	6,393.32 2,260.21	-	91.89
			6,509.73	6,567.54		13,077.27		298.13
		· ·				13,077.27		298,13
	Other Support Service	Associate						
		DBL Chandikhole Bhadrak Highways Ltd (Upto	32.48	89.06		121.54		
		DBL Rewa Sidhi Highways Private Limited	19.45	27.58	-	47.03		
		DBL Bangalore Nidagatta Highways Pvt Ltd	53.65	53.65		107.30	16	
		DBL Nidagatta Mysore Highways Pvt Ltd	308.43	1.00		308.43		-
•	(was a second upon		414.01	170.29	¥	584.30		
2	Expenses	SAME TO A CONTROL OF THE SAME TO SAME						V=10
	Investment manager fees	Investment Manager						
		Shrem Infra Investment manger Private Limited	404.67	404.67	287.50	809.34	575.00	1,247.90
	Project Management Services	Project Manager	404.67	404.67	287.50	809.34	575.00	1,247.90
		Shrem Road Projects Private Limited	127.88	474.00				
		- The state of the	127.88	174.23 174.23	143.75	302.11	287.50	623.95
		-	127.00	174.23	143.75	302.11	287.50	623.95
3	Loan Given	Associate						
		DBL Chandikhole Bhadrak Highways Ltd				-		0.550.00
		DBL Bangalore Nidagatta Highways Pvt Ltd	360.00	440.00	-	800.00	-	8,550.00 0.66
		DBL Rewa Sidhi Highways Pvt Ltd	350	(*		1.		0.33
		DBL Nidagatta Mysore Highways Private Ltd	28,690.78			28,690.78		-
3		2 1	29,050.78	440.00	-	29,490.78	-	8,550.99
4	Loan Repayment	Associate						
		DBL Rewa Sidhi Highways Pvt Ltd	•	0.33	8	0.33	*	
		DBL Chandikhole Bhadrak Highways Ltd			T.		-	-
		DBL Bangalore Nidagatta Highways Private Ltd DBL Nidagatta Mysore Highways Private Ltd	440.66		53	440.66	*	-
		- Doe Hougaria Prysore Highways Private Ltd	18,645.52 19,086.18	0.33		18,645.52	-	-
			19,000.18	0.33	12	19,086.51		
5	Issue of Unit Capital	Directors and KMP having significant Influence over entity						
		Shrem Enterprises Private Limited		_	0.20	260		
		(formerly known as Shrem Offshore Wind private Limited)		======================================				83,723.73
			-	•)	16	•	•	83,723.73
6	Investment Made In Equity	T. COLUMN TO THE						
	missiment rade at Equity	Associate DBL Chandikhole Bhadrak Highways Ltd						
		DBL Bangalore Nidagatta Highways Pvt Ltd	•	-	10-21	-	•	2,450.00
		DBL Rewa Sidhi Highways Pvt Ltd			10.00	•	(*	8,149.68
		DBL Nidagatta Mysore Highways Private Ltd	9,556,47	-780	19 -0 0		7 -	5,527.20
			9,556.47			9,556.47 9,556.47		151555
						9,550.47	-	16,126.88
_								
7	Investment Made In NCD's	Associate						
		DBL Chandikhole Bhadrak Highways Ltd	#8					62,349.00
		DBL Bangalore Nidagatta Highways Pvt Ltd				* "	X=2	99,455.00
		DBL Rewa Sidhi Highways Pvt Ltd	contacts as a second				(+)	45,147.00
		DBL Nidagatta Mysore Highways Private Ltd	1,04,906.00	15		1,04,906.00	(*)	
			1,04,906.00	J. → 5.	-	1,04,906.00	-	2,06,951.00



Sr No	Transactions	Name of Related Parties	Quarter ended 30th September 2023	Quarter ended 30th June 2023	Quarter ended 30th September 2022	Six Months ended 30th September, 2023	Six Months ended 30th September, 2022	Year ended 31st March 2023
			Unaudited	Unaudited	Unaudited	Unaudited	Unaudited	Audited
8	Redemption of Investment in NCD's	Associate	*			-		100000000
		DBL Chandikhole Bhadrak Highways Ltd		S	•		-	5,200.00
		DBL Rewa Sidhi Highways Pvt Ltd	-	3,650.00		3,650.00	-	
		DBL Bangalore Nidagatta Highways Pvt Ltd	5,100.00	200		5,100.00		
		DBL Nidagatta Mysore Highways Private Ltd	7,600.00		2	7,600.00		
			12,700.00	3,650.00		16,350.00	-	5,200.00
9	Return of Unit Capital	Sponsor						
10.00	retern of othe capital							
		Shrem Infra Invest Private Limited		3,034.35	6,341.89	3,034.35	13,800.91	24,284.90
		Directors and KMP having significant Influence over entity						
		Shrem Enterprises Private Limited (formerly known as Shrem Offshore Wind Private Limited)	(A)	1,090.76	-	1,090.76	1749	1,561.97
		Nitan Chhatwal	<u> </u>	8.32	16.14			10720
		Smita Nitan Chhatwal	2	2.66	5.17	8.32	35.12	61.93
		Shrem Investment Private Limited	2	415.83	806.80	2.66	11.24	19.83
		Nitan Chhatwal (on behalf of CGT)	227	363.46		415.83	1,755.72	3,096.02
		Hitesh Chhatwal	ą.	8.32	705.18	363.46	1,534.59	2,706.07
		R S Infra Advisors and Consultant LLP	-		16.14	8.32	35.12	61.93
				348.27 5,271.97	675.72 8,567.04	348.27 5,271.97	1,470.47	2,593.01
				0,271.07	0,307.04	5,271.97	10,043.17	34,385.67
10	Dividend Paid to Unitholders	Sponsor						
		Shrem Infra Invest Private Limited	4,695.24	2,551.38		7,246.62	•	3,439.08
		Directors and KMP having significant Influence over entity						
		Shrem Enterprises Private Limited (formerly known as Shrem Offshore Wind Private Limited)	1,687.79	917.14		2,604.93		245.35
		Nitan Chhatwal	12.87	6.99		19.86		
		Smita Nitan Chhatwal	6.18	2.24		8.42	-	8.77
		Shrem Investment Private Limited	643.44	349.64	-	993.08	-	2.81
		Nitan Chhatwal (on behalf of CGT)	562.40	305.61	5	868.01		438.54
		Hitesh Chhatwal	12.87	6.99			•	383.31
		R S Infra Advisors and Consultant LLP	538.90	292.84		19.86 831.74	:5	8.77
			8,159.69	4,432.83		12,592.52		367.29 4,893.92
11	Interest to unit holder							1,033.32
••	interest to unit noider	Sponsor Shrem Infra Invest Private Limited	2,598.33	560.24		22220	0.204.226.0040	
		Sinem mila invest Private Limited	2,596.55	568.21	2,374.22	3,166.54	3,272.84	6,222.92
		Directors and KMP having significant Influence over entity						
		Shrem Enterprises Private Limited (formerly known as Shrem Offshore Wind Private Limited)	934.02	204.26	7527	1,138.28		257.49
		Nitan Chhatwal	7.12	1.56	6.04	8.68	8.33	45.00
		Smita Nitan Chhatwal	3.42	0.50	1.93	3.92		15.86
		Shrem Investment Private Limited	356.08	77.87	302.04	433.95	2.67	5.07
		Nitan Chhatwal (on behalf of CGT)	311.23	68.06	264.00		416.36	792.74
		Hitesh Chhatwal	7.12	1,56	6.04	379.29	363.92	692.90
		R S Infra Advisors and Consultant LLP	298.23	65.22	252.97	8.68	8.33	15.86
			4,515.55	987.24		363.45	348.72	663.95
			4,515.55	967.24	3,207.25	5,502.79	4,421.16	8,666.79



(c) Balances due from/to the related parties:

					(Rs.in Lakhs)
Sr No	Narration	Name of Related Parties	As at 30th September 2023	As at 30th September 2022	As at 31st March 2023
			Unaudited	Unaudited	Audited
1	Trade Payable	Project Manager			
(5)		Shrem Road Projects Private Limited	52.11	***	
		The state of the s	52.11	11.44	83.32
		Investment Manager			
		Shrem Infra Investment manger Private Limited	-		161.64
			52.11	11.44	244.96
2	Investment	In Equity			
-	interment.	Associate			
		DBL Bangalore Nidagatta Highways Pvt Ltd	8,149.68		
		DBL Chandikhole Bhadrak Highways Ltd	8,149.68	₹ c	8,149.68 2,450.00
		DBL Rewa Sidhi Highways Pvt Ltd	<u> </u>		5,527.20
		DBL Nidagatta Mysore Highways Private Ltd	9,556.47		5,527.20
		magana rijoore riigimayo riivate Eta	17,706.15		16,126.88
			-		10,120.00
		In NCD			
		Associate			
		DBL Bangalore Nidagatta Highways Pvt Ltd	94,355.00		99,455.00
		DBL Chandikhole Bhadrak Highways Ltd			57,149.00
		DBL Rewa Sidhi Highways Pvt Ltd	-	2.0	45,147.00
		DBL Nidagatta Mysore Highways Private Ltd	97,306.00		3.00
			1,91,661.00		2,01,751.00
3	Trade Receivables & Interest Receivables	Associate			
		DBL Chandikhole Bhadrak Highways Ltd	2	029	267.80
		DBL Bangalore Nidagatta Highways Pvt Ltd	3,198.09	100	91.89
		DBL Rewa Sidhi Highways Pvt Ltd	-	7/27	48.24
		DBL Nidagatta Mysore Highways Private Ltd	1,217.73	4	
			4,415.82		407.93
4	Loans and Advances	Associate			
		DBL Chandikhole Bhadrak Highways Ltd			8,550.00
		DBL Bangalore Nidagatta Highways Pvt Ltd	360.00	-	0.66
		DBL Rewa Sidhi Highways Pvt Ltd	•	_	0.33
		DBL Nidagatta Mysore Highways Private Ltd	10,045.26		5.55
			10,405.26	•	8,550.99



Shrem InviT Statement of Net Distributable Cash Flows (NDCFs) for the period from 01.07.2023 to 30.09.2023

Description	
Cash flows received from Portfolio Assets in form of Interest and Contribution Expenses	Amount (In Lakhs
Net cash hows received from the Portfolio Assets towards the repayment of the debt size of the	16,625.92
	22,242.12
Any other income received at the Shrem InvIT level and not captured above, including by the Alicia InvIT in InvIT level and not captured above.	3,058.69
Any other income received at the Shrem InvIT level and not captured above, including but not limited to interest/return on surplus cash invested by Shrem InvIT Amount set aside for contingencies no longer required	969.96
Total cash inflow at the Shrem InvIT Level (A)	718.25
	43,614.93
ess: Net cash outflow to Holdcos being subsidiaries of InvIT.	
ess: Net cash outflow to SPVs in the form of temporay advances	
ess: Any payment of fees, interest and expense incurred at the Shrem InvIT level, including, but not limited to the fees of the Investment Manager and Trustee	2,685.80
Never, including, but not limited to the fees of the Investment Manager and Trustee	14,463.10
ess: Amount set aside for creation of incremental DSRA on financing of powers wighting in a	24,400.20
ess: Amount set aside for creation of incremental DSRA on financing of new acquisition in accordance with Regulation 18(4) of the InvIT Regulations and investment policy	5,652.52
ess: Repayment of external debt at the Shrem InviT level and at the level of any of the grade bline and th	-,,,,,,,,
ess: Repayment of external debt at the Shrem InviT level and at the level of any of the underlying, portfolio assets/ special purpose vehicles (Excluding refinancing)	7,800.11
otal cash Outflows/ retention at the Shrem InviT level (B)	
	30,601.62
et Distributable Cash Flows (C)=(A-B)	
	13,013.32



Shrem InvIT Statement of Net Distributable Cash Flows (NDCFs) for the period from 01.07.2023 to 30.09.2023

ADDITIONAL DISCLOSURES AS REQUIRED BY PARAGRAPH 6 OF ANNEXURE A TO THE SEBI CIRCULAR NO. CIR/IMD/DF/127/2016

Statement of Net Distributable Cash Flows (NDCFs) of Shrem InvIT

(In Lakhs)

Description	Quarter ended 30th September, 2023	Quarter ended 30th June, 2023	Quarter ended 30th September, 2022	Six Months ended 30th September, 2023	Six Months ended 30th September, 2022	Year ended 31st March, 2023*
Cash flows received from Portfolio Assets in form of Interest and Contribution Expenses						HES WHEN BY
			100000000000000000000000000000000000000			
Net Cash flows received from the Portfolio Assets towards the repayment of the debt	16,625.92	24,442.29	9,462.39	41,068.21	18,643.35	39,690.16
issued to the Portfolio Assets by Shrem InvIT	0.000,000					
Cash flows received from the Portfolio Assets in form of Dividend	22,242.12	28,330.51	13,841.10	50,572.63	34,289.58	87,509.62
	3,058.69	11,456.17	3,904,70	14,514.86	3,904,70	
Any other income received at the Shrem InvIT level and not captured above, including but not limited to interest/return on surplus cash invested by Shrem InvIT	969.96			2,,,21100	3,304,70	12,055.76
Amount set aside for contingencies no longer required	TO BE SEED OF THE	984.43	931.22	1,954.38	1,673.40	4,017.44
otal cash inflow at the Shrem InviT Level (A)	718.25			718.25	-	14,053.08
	43,614.93	65,213.40	28,139.41	1,08,828.33	58,511.04	1,57,326.06
Less: Distribution made						2/31/020100
Less: Net cash outflow to Holdcos being subsidiaries of InvIT.						
Less: Net cash outflow to SPVs in the form of temporay advances.	2,685,80			•		0.03
Less: Any payment of fees, interest and expense incurred at the Shrem InvIT level,	2,000.00	4,851.68	508.93	7,547.48	1,588.93	15,192.01
including, but not limited to the fees of the Investment Manager and Trustee	14,463.10					
less: Amount set aside for creation of incremental DSRA on financing of new acquisition in	14,465.10	12,720.71	6,384.39	27,183.81	12,357.58	30,788.40
accordance with Regulation 18(4) of the inviT Regulations and investment policy	5,652.62	16,485.00				
Less: Repayment of external debt at the Shrem InvIT level and at the level of any of the underlying, portfolio assets/special purpose vehicles (Excluding refinancing)	-,	10,400,00		22,137.62	-	17,625.80
.ess: Amount set aside for other contingencies	7,800.11	13,077.19	5,490.00	20,877.30	12,353.00	28,535.03
otal cash Outflows/ retention at the Shrem InvIT level (B)		272.82	2,089.64	272.82	4,683.39	6,431.83
and the state of t	30,601.62	47,417.41	14,472.96	78,019.02	30,982.90	98,573.10
Net Distributable Cash Flows (C)=(A-B)					-	20,313.10
(3/ 1/1-/	13,013.32	17,795.99	13,666.45	30,809.31	27,528.13	58,752.96

^{*} Previous year figures has been reclassified/regrouped wherever necessary.



Statement of Net Distributable Cash Flows (NDCFs) of SPVs under Shrem InvIT for the period from 01.07.2023 to 30.09.2023 Statement of Net Distributable Cash Flows (NDCFs) of Shrem InvIT Jalpa Devi Tollways Limited (SPV)

Description	Quarter ended 30th September, 2023	Quarter ended 30th June, 2023	Quarter ended 30th September, 2022	Six Months ended 30th September, 2023	Six Months ended 30th September, 2022	(In Lakhs) Year ended 31st March, 2023*
Profit after tax as per Statement of profit and loss/income and expenditure (standalone)				2025	2022	
Add: Depreciation and amortisation as per Statement of profit and loss/income and	261.34	559.20	67.18	820.54	113.23	590.8
expenditure	857.33	****				200.0
Add/less: Loss/gain on sale of infrastructure assets	557,33	848.01	856.35	1,705.34	1,703.40	3,397.4
Add: Net proceeds (after applicable taxes) from sale of infrastructure assets adjusted for the following:					•	*
 related debts settled or due to be settled from sale proceeds; 				•		
directly attributable transaction costs; proceeds reinvested or planned to be reinvested as per Regulation 18(7)(a) of the InviT Regulations						
Add: Net proceeds (after applicable taxes) from sale of infrastructure assets not distributed pursuant to an earlier plan to re-invest, if such proceeds are not intended to be invested subsequently.	-					•
[Less: Capital expenditure, if any] Add/less: Any other item of non-cash expense / non cash income (net of actual cash flows	-	200 000 100				
for these items), including but not limited to						•
 any decrease/increase in carrying amount of an asset or a liability recognised in the statement of profit and loss account on measurement of the asset or the liability at fair value; 				•		*
Less: Amount set aside for creation of incremental DSRA on financing of new acquisition in accordance with Regulation 18(4) of the InvIT Regulations and investment policy				4		·
deferred tax, lease rents etc.;						-
unwinding of interest cost on interest free loan or other debentures; nortice recognifications in the second free loan or other debentures;				•		
 portion reserve for major maintenance of InviT assets which has not been accounted for in profit and loss statement; 					-	•
 reserve for debenture/ loan redemption (Excluding any reserve required by any law or as per lender's agreement)] 					-	· ·
any amount to be kept aside as required by lenders	-					-
Excess Liquidity Reserve credited post keeping aside buffer as required by lenders						
Net amount kept aside/utilised for mitigating other obligations and contingencies					-	
Less: Repayment of external debt (principal) / redeemable preference shares / debentures, etc. [(Excluding refinancing) / net cash set aside to comply with DSRA requirement under loan agreements]	(10.79)	(56.84)	20.86	(67.64)	(82.25)	(71.08)
Add/Less: Change in working capital excluding Interest payable to Trust	(229.95)	(43.13)	702.53	(273.08)	1.000.00	1041
Add: Interest on loans payable to Trust; Add: Change in Share Capital	82.07	3.80	16.98	85.87	1,675.30 181.45	3,542.70
Add: Net amount invested by the Trust in the project entity for service of debt or interest,				-	102.45	323.44
through internal accruals to the extent allowed under the InvIT Regulations.				200		
Add: Paid to the Trust for Interest and Contribution Expenses Add: Other items of Cash Receipts not eligible to be credited in Statement of Profit & Loss	1,356.92	1,489.92	1,821.07	2,846.84	3,416.28	6,510.62
The second of th					9,720.23	0,310.62
ess: Other items of Cash Payments not eligible to be debited in Statement of Profit & oss			1			-
add/less: Any other item of non-cash expense / non-cash income (net of actual cash flows or these items) or any other income/expense or adjustments not considered for the alculation of profit after tax, if deemed necessary by the Investment Manager, after the invIT Closing Date].					*	
ess: GST on Interest received and earmarked for mitigating obligation subsequently				-	-	
dd/Less: Net Amount received from/paid to Hold Co. for discharge of any dues					-	
otal Adjustments (B)	2,055.58	2 244 70		-		
et Distributable Cash Flows (C)=(A+B)	2,316.92	2,241.76 2,800.96	3,417.79 3,484.97	4,297.34	6,894.17	13,703.17
Ise of Opening Balance et Paid to InviT		-	3,404.97	5,117.88	7,007.41	14,293.98
	2,316.92	2,800.96	3,484.97	5,117.88	7,007.41	14,293.98
			AMENT MANA	1		

Statement of Net Distributable Cash Flows (NDCFs) of Shrem InvIT

Add/less: Any other item of non-cash expense / non-cash income (net of actual cash flows for these items) or any other income/expense or adjustments not considered for the calculation of profit after tax, if deemed necessary by the investment Manager, after

Less: GST on Interest received and earmarked for mitigating obligation subsequently Add/Less: Net Amount received from/paid to Hold Co. for discharge of any dues

the [InvIT Closing Date].

Total Adjustments (B)

Use of Opening Balance

Net Paid to InvIT

Net Distributable Cash Flows (C)=(A+B)

DBL Lucknow Sultanpur Highways Limited (SPV) (In Lakhs) Quarter ended Six Months ended Six Months ended Quarter ended 30th 30th September, Year ended 31st 30th September, 30th September, June, 2023 September, 2022 2023 2023 March 2023* 2022 Profit after tax as per Statement of profit and loss/income and expenditure (standalone) 2,112.16 2.111.69 1,676.40 Add: Depreciation and amortisation as per Statement of profit and loss/income and 4,223.84 3,205.27 7.889.79 expenditure Add/less: Loss/gain on sale of infrastructure assets Add: Net proceeds (after applicable taxes) from sale of infrastructure assets adjusted for the following: related debts settled or due to be settled from sale proceeds; directly attributable transaction costs; proceeds reinvested or planned to be reinvested as per Regulation 18(7)[a] of the invit Add: Net proceeds (after applicable taxes) from sale of infrastructure assets not distributed pursuant to an earlier plan to re-invest, if such proceeds are not intended to be invested subsequently. [Less: Capital expenditure, if any] Add/less: Any other item of non-cash expense / non cash income (net of actual cash flows for these items), including but not limited to any decrease/increase in carrying amount of an asset or a liability recognised in the statement of profit and loss account on measurement of the asset or the liability at fair value: Less: Amount set aside for creation of incremental DSRA on financing of new acquisition in accordance with Regulation 18(4) of the InvIT Regulations and investment policy deferred tax, lease rents etc.; unwinding of interest cost on interest free loan or other debentures; portion reserve for major maintenance of InvIT assets which has not been accounted for in profit and loss statement: mption (Excluding any reserve required by any law or reserve for debenture/ loan rede as per lender's agreement)] any amount to be kept aside as required by lenders Excess Liquidity Reserve credited post keeping aside buffer as required by lenders Net amount kept aside/utilised for mitigating other obligations and contingencies (261.96) 2.57 Less: Repayment of external debt (principal) / redeemable preference shares / (256.28) (1.94)(6.44) debentures, etc. [(Excluding refinancing) / net cash set aside to comply with DSRA requirement under loan agreements) Add/Less: Change in working capital excluding interest payable to Trust (4,852.01) 1,973.57 (4.744.64) (2,878.44) Add: Interest on loans payable to Trust; (3,391.60 (9,259.82) 2,946.81 1,149.06 3,024.68 4,095.88 Add: Change in Share Capital 4,373.76 8,818.97 Add: Net amount invested by the Trust in the project entity for service of debt or interest, through internal accruals to the extent allowed under the InvIT Regulations. 55.00 55.00 Add: Paid to the Trust for Interest and Contribution Expenses 41.00 3,889.25 Add: Other items of Cash Receipts not eligible to be credited in Statement of Profit & 400.44 3,923.59 3,038.46 6,943.10 Loss Less: Other items of Cash Payments not eligible to be debited in Statement of Profit & Loss

(2,077.80)

34.35

7.017.56

9,129.25

9,129,25



4,939.76

9,163.60

9,163.60

4.059.68

7,264.96

7,264.96

7,280.80

15.170.59

15.170.59

(1,275.96)

400.44

400.44

Statement of Net Distributable Cash Flows (NDCFs) of SPVs under Shrem InvIT for the period from 01.07.2023 to 30.09.2023 Statement of Net Distributable Cash Flows (NDCFs) of Shrem InvIT

DBL Yavatmal Wardha Highways Private Limited (SPV)

Description	Quarter ended 30th September, 2023	Quarter ended 30th June, 2023	Quarter ended 30th September, 2022	Six Months ended 30th September, 2023	Six Months ended 30th September, 2022	(In Lakhs) Year ended 31st March, 2023*
Profit after tax as per Statement of profit and loss/income and expenditure (standalone) (A)				2023	2022	
	1,938.38	1,970.87	1,762.35	3,909.26	2 500 84	-
Add: Depreciation and amortisation as per Statement of profit and loss/income and expenditure	-				3,590.84	7,497.1
Add/less: Loss/gain on sale of infrastructure assets					•	¥.
Add: Net proceeds (after applicable taxes) from sale of infrastructure assets adjusted for the following:	2				-	5
 related debts settled or due to be settled from sale proceeds; 						
directly attributable transaction costs;		-				
proceeds reinvested or planned to be reinvested as per Regulation 18(7)(a) of the InvIT Regulations					-	•
Add: Net proceeds (after applicable taxes) from sale of infrastructure assets not distributed pursuant to an earlier plan to re-invest, if such proceeds are not intended to be invested subsequently.		•		•	-	
[Less: Capital expenditure, if any]				•		
Add/less: Any other item of non-cash expense / non cash income (net of actual cash flows for these items), including but not limited to	•					*
any decrease/increase in carrying amount of an asset or a liability recognised in the statement of profit and loss account on measurement of the asset or the liability at fair value;	•			2		
Less: Amount set eside for creation of incremental DSRA on financing of new acquisition in accordance with Regulation 18(4) of the InvIT Regulations and investment policy		•		.*	•	<u> </u>
deferred tax, lease rents etc.;		•		*		
unwinding of interest cost on interest free loan or other debentures;					-	1
 portion reserve for major maintenance of InvIT assets which has not been accounted for in profit and loss statement; 		-		-		
 reserve for debenture/ loan redemption (Excluding any reserve required by any law or as per lender's agreement)] 		•		<u> </u>		
any amount to be kept aside as required by lenders	-	-		-		
Excess Liquidity Reserve credited post keeping aside buffer as required by lenders	-	*		•		-
Net amount kept aside/utilised for mitigating other obligations and contingencies	-				•	•
Less: Repayment of external debt (principal) / redeemable preference shares / debentures, etc. [(Excluding refinancing) / net cash set aside to comply with DSRA requirement under loan agreements]	9.20	8.38	(872.21)	17.58	(884.31)	(18.30)
Add/Less: Change in working capital excluding interest payable to Trust	(61.00)			•		
Add: Interest on loans payable to Trust;	(64.02)	(2,891.15)	1,401.53	(2,955.17)	(937.41)	(3,083.60)
Add: Change in Share Capital	246.59	881.90	208.33	1,128.49	714.73	1,485.57
Add: Net amount invested by the Trust in the project entity for service of debt or interest, through internal accruals to the extent allowed under the InviT Regulations.				-		
Add: Paid to the Trust for Interest and Contribution Expenses	769.84	30.00		799.84		
kdd: Other items of Cash Receipts not eligible to be credited in Statement of Profit & Loss	1,126.17	128.83	823.85	1,255.00	1,067.85	1,742.86
ess: Other items of Cash Payments not eligible to be debited in Statement of Profit & oss				* 1		_
add/less: Any other item of non-cash expense / non-cash income (net of actual cash flows or these items) or any other income/expense or adjustments not considered for the alculation of profit after tax, if deemed necessary by the investment Manager, after the nvIT Closing Date].		-		-		
ess: GST on Interest received and earmarked for mitigating obligation subsequently						
dd/Less: Net Amount received from/paid to Hold Co. for discharge of any dues	-				-	-
otal Adjustments (B)		-			_	
et Distributable Cash Flows (C)=(A+B)	2,087.78 4,026.17	(1,842.04)	1,561.49	245.75	(39.14)	126.53
se of Opening Balance	4,020.17	128.84	3,323.85	4,155.00	3,551.71	7,623.71
et Paid to InvIT	4,026.17	128.84			-	



Statement of Net Distributable Cash Flows (NDCFs) of SPVs under Shrem InvIT for the period from 01.07.2023 to 30.09.2023 Statement of Net Distributable Cash Flows (NDCFs) of Shrem InvIT

DBL Tuljapur Ausa Highways Limited (SPV)

						(in Lakhs)
Description	Quarter ended 30th September, 2023	Quarter ended 30th June, 2023	Quarter ended 30th September, 2022	Six Months ended 30th September, 2023	Six Months ended 30th September, 2022	Year ended 31s March, 2023*
Profit after tax as per Statement of profit and loss/income and expenditure (standalone) (A)	151244					
Add: Depreciation and amortisation as per Statement of profit and loss/income and expenditure	1,543.11	1,557.06	2,066.25	3,100.17	3,262.02	5,991.
Add/less: Loss/gain on sale of infrastructure assets		-				100
Add: Net proceeds (after applicable taxes) from sale of infrastructure assets adjusted for the following:	-	-				
 related debts settled or due to be settled from sale proceeds; 				-		
directly attributable transaction costs;		21				
 proceeds reinvested or planned to be reinvested as per Regulation 18(7)(a) of the InvIT Regulations 				*	-	
Add: Net proceeds (after applicable taxes) from sale of infrastructure assets not				-	_	
distributed pursuant to an earlier plan to re-invest, if such proceeds are not intended to be invested subsequently.						
[Less: Capital expenditure, if any]						
Add/less: Any other Item of non-cash expense / non cash income (net of actual cash flows for these items), including but not limited to						
 any decrease/increase in carrying amount of an asset or a liability recognised in the statement of profit and loss account on measurement of the asset or the liability at fair value; 				-		•
Less: Amount set aside for creation of incremental DSRA on financing of new acquisition in accordance with Regulation 18(4) of the inviT Regulations and investment policy						-
deferred tax, lease rents etc.;				-	2	
unwinding of interest cost on interest free loan or other debentures;				-		
 portion reserve for major maintenance of InvIT assets which has not been accounted for in profit and loss statement; 				-		
 reserve for debenture/ loan redemption (Excluding any reserve required by any law or as per lender's agreement)] 				•		
any amount to be kept aside as required by lenders						
Excess Liquidity Reserve credited post keeping aside buffer as required by lenders				-		-
Net amount kept aside/utilised for mitigating other obligations and contingencies	-				•	
ess: Repayment of external debt (principal) / redeemable preference shares /	23.69	(19.46)	(1.80)	4.23	37.59	41.10
repentures, etc. [[Excluding refinancing] / net cash set aside to comply with DSRA requirement under loan agreements]						4110
Add/Less: Change in working capital excluding interest payable to Trust	(1.757.56)					
Add: Interest on loans payable to Trust;	(1,767.56) 145.77	1,297.28 45.11	(2,461.28)	(470.28)	(1,753.83)	(1,954.50)
kdd: Change in Share Capital kdd: Net amount invested by the Trust in the project entity for service of debt or interest,		45.11	396.83	190.88	538.09	896.16
nrough internal accruals to the extent allowed under the inviT Regulations.						-
add: Paid to the Trust for Interest and Contribution Expenses	55.00 288.99	700.00		55.00		130.00
dd: Other items of Cash Receipts not eligible to be credited in Statement of Profit & Loss	200.00	736.53	224.20	1,025.52	1,089.11	1,991.07
ess: Other items of Cash Payments not eligible to be debited in Statement of Profit & oss				-		
dd/iess: Any other item of non-cash expense / non-cash income (net of actual cash flows or these items) or any other income/expense or adjustments not considered for the alculation of profit after tax, if deemed necessary by the Investment Manager, after the nvIT Closing Date].		-			-	
ess: GST on Interest received and earmarked for mitigating obligation subsequently					-	-
dd/Less: Net Amount received from/paid to Hold Co. for discharge of any dues		-			-	-
etal Adjustments (B)	(1,254.11)	3.050.47			2	
et Distributable Cash Flows (C)=(A+B) se of Opening Balance	288.99	2,059.47 3,616.53	(1,842.05)	805.35	(89.04)	1,103.83
et Paid to InvIT	288.99	3,616.53	224.20	3,905.52	3,172.98	7,094.94
			44.4U	3,905.52	3,172.98	7,094.94



Statement of Net Distributable Cash Flows (NDCFs) of SPVs under Shrem InvIT for the period from 01.07.2023 to 30.09.2023 Statement of Net Distributable Cash Flows (NDCFs) of Shrem InvIT DBL Wardha Butibori Highways Private Limited (SDV)

						(In Lakhs)
Description Profit after tay as one Statement of the Sta	Quarter ended 30th September, 2023	Quarter ended 30th June, 2023	Quarter ended 30th September, 2022	Six Months ended 30th September, 2023	Six Months ended 30th September, 2022	Year ended 3: March, 2023
Profit after tax as per Statement of profit and loss/income and expenditure (standalone) (A)	2,067.21	2.057.05				- 1910 191
Add: Depreciation and amortisation as per Statement of profit and loss/income and expenditure	2,007.21	2,067.25	2,851.75	4,134.46	4,551.69	8,545
Add/less: Loss/gain on sale of infrastructure assets						
Add: Net proceeds (after applicable taxes) from sale of infrastructure assets adjusted for the following:	-	-		•	-	
related debts settled or due to be settled from sale proceeds;					-	
 directly attributable transaction costs; proceeds reinvested or planned to be reinvested as per Regulation 18(7)(a) of the InvIT 				- :		
negulations					•	-
Add: Net proceeds (after applicable taxes) from sale of infrastructure assets not distributed pursuant to an earlier plan to re-invest, if such proceeds are not intended to be invested subsequently.		•		-		
[Less: Capital expenditure, if any]	- :			- 1		12
Add/less: Any other item of non-cash expense / non cash income (net of actual cash flows for these items), including but not limited to		•		•		2-
 any decrease/increase in carrying amount of an asset or a liability recognised in the statement of profit and loss account on measurement of the asset or the liability at fair value; 		-			-	
Less: Amount set aside for creation of incremental DSRA on financing of new acquisition in accordance with Regulation 18(4) of the InvIT Regulations and investment policy						
deferred tax, lease rents etc.;		31				
unwinding of interest cost on interest free loan or other debentures;						 :
portion reserve for major maintenance of InvIT assets which has not been accounted or in profit and loss statement;				•		•
reserve for debenture/loan redemption (Excluding any reserve required by any law or is per lender's agreement)]		-				
any amount to be kept aside as required by lenders Excess Equidity Reserve credited post keeping aside buffer as required by lenders	-				-	
2000						
Net amount kept aside/utilised for mitigating other obligations and contingencies		-				
ess: Repayment of external debt (principal) / redeemable preference shares / ebentures, etc. [(Excluding refinancing) / net cash set aside to comply with DSRA equirement under loan agreements]	(1.48)	17.76	63.00	16.28	(8.72)	(18.4
dd/Less: Change in working capital excluding interest payable to Trust	(2,597.84)	1,455.08		-		
dd: Interest on loans payable to Trust; dd: Change in Share Capital	480.11	114.90	(2.868.08)	(1,142.76)	(720.86)	(1,228.41
dd: Net amount invested by the Trust in the project entity for service of debt or sterest, through internal accruals to the extent allowed under the InviT Regulations.				595.01	5.07	243.50
dd: Paid to the Trust for Interest and Contribution Expenses	52.00	375.00		427.00		
dd: Other Items of Cash Receipts not eligible to be credited in Statement of Profit &	4.59	679.96	515.31	684.56	1,122.67	155.00 1,783.38
sss: Other items of Cash Payments not eligible to be debited in Statement of Profit &						
Id/less: Any other item of non-cash expense / non-cash income (net of actual cash				9		2
was for these items) or any other income/expense or adjustments not considered for e calculation of profit after tax, if deemed necessary by the Investment Manager, after e [InVIT Closing Date].						
ss: GST on Interest received and earmarked for mitigating obligation subsequently					-	
d/Less: Net Amount received from/paid to Hold Co. for discharge of any dues						
tal Adjustments (B)	(2.002.53)				100	520
t Distributable Cash Flows (C)=(A+B)	(2,062.62) 4.59	2,642.71	(2,290.44)	580.09	398.15	935.03
e of Opening Balance Paid to InvIT	4.59	4,709.96	561.30	4,714.55	4,959.85	9,480.56
The solution	4.59	4,709.96	561.30	471055		
			301.30	4,714.55	4,959.85	9,48



Statement of Net Distributable Cash Flows (NDCFs) of SPVs under Shrem InvIT for the period from 01.07.2023 to 30.09.2023 Statement of Net Distributable Cash Flows (NDCFs) of Shrem InvIT DBL Kalmath Zaraph Highways Limited (SPV)

						(In Lakhs)
Description	Quarter ended 30th September, 2023	Quarter ended 30th June, 2023	Quarter ended 30th September, 2022	Six Months ended 30th September, 2023	Six Months ended 30th September, 2022	Year ended 31 March, 2023*
Profit after tax as per Statement of profit and loss/income and expenditure (standalone) (A)						
Add: Depreciation and amortisation as per Statement of profit and loss/income and expenditure	1,480.25	531.64	1,160.46	2,011,89	2,200.64	4,853
Add/less: Loss/gain on sale of infrastructure assets						
Add: Net proceeds (after applicable taxes) from sale of infrastructure assets adjusted for the following:	- 2				•	-
related debts settled or due to be settled from sale proceeds; directly attributable transaction costs;					•	
ransaction costs; • proceeds reinvested or planned to be reinvested as per Regulation 18(7)(a) of the Invit Regulations		-		:		
Add: Net proceeds (after applicable taxes) from sale of infrastructure assets not distributed pursuant to an earlier plan to re-invest, if such proceeds are not intended to be invested subsequently.					-	
[Less: Capital expenditure, if any]		72				
Add/less: Any other item of non-cash expense / non cash income (net of actual cash flows for these items), including but not limited to					-	
any decrease/increase in carrying amount of an asset or a liability recognised in the					-	
ralue;						
ess: Amount set aside for creation of incremental DSRA on financing of new acquisition in accordance with Regulation 18(4) of the InVIT Regulations and investment policy				-	-	
deferred tax, lease rents etc.;		-		2		
unwinding of interest cost on interest free loan or other debentures;		•				
portion reserve for major maintenance of InvIT assets which has not been accounted or in profit and loss statement;		-		•		
reserve for debenture/ loan redemption (Excluding any reserve required by any law or specified experience)]		· ·			-	
any amount to be kept aside as required by lenders				-		
Excess Liquidity Reserve credited post keeping aside buffer as required by lenders		-		-	-	-
Net amount kept aside/utilised for mitigating other obligations and contingencies	•	· · ·		-		
ess: Repayment of external debt (principal) / redeemable preference shares / ebentures, etc. [(Excluding refinancing) / net cash set aside to comply with DSRA quirement under loan agreements]	(0.99)	28.60	(0.18)	27.61	6.51	(27.75
dd/Less: Change in working capital excluding interest payable to Trust	2.005.00				20	
id: Interest on loans payable to Trust;	2,085.33 195.41	25.70 344.24	1,495.86	2,111.02	(742.28)	(1,436.49)
d: Change in Share Capital	255.41	344.24	(1.94)	539.65	1,111.32	1,865.21
Id: Net amount invested by the Trust in the project entity for service of debt or terest, through internal accruals to the extent allowed under the InvIT Regulations.				•	-	•
d: Paid to the Trust for Interest and Contribution Expenses	775.06				78.00	83.00
d: Other items of Cash Receipts not eligible to be credited in Statement of Profit &	773.05	341.57	2,009.78	1,116.63	2.041.65	3,505.63
s: Other items of Cash Payments not eligible to be debited in Statement of Profit & is		•		*		
d/less: Any other item of non-cash expense / non-cash income (net of actual cash was for these items) or any other income/expense or adjustments not considered for		= 1		-		
calculation of profit after tax, if deemed necessary by the Investment Manager, after [InvIT Closing Date].						
s: GST on Interest received and earmarked for mitigating obligation subsequently				-		
I/Less: Net Amount received from/paid to Hold Co. for discharge of any dues	-	•				
al Adjustments (B)	3,054.80	700.44				
Distributable Cash Flows (C)=(A+B)	4,535.06	740.11 1,271.74	3,503,52	3,794.91	2,495.21	3,989.60
of Opening Balance Paid to InviT		- 1,74	4,663.98	5,806.80	4,695.85	8,852.69
	4,535.06	1,271.74	4,663.98	5,806.80		340



Statement of Net Distributable Cash Flows (NDCFs) of Shrem InvIT

DBL Mahagaon Yavatmal Highways Private Limited (SPV)

						(In Lakhs)
Description Description	Quarter ended 30th September, 2023	Quarter ended 30th June, 2023	Quarter ended 30th September, 2022	Six Months ended 30th September, 2023	Six Months ended 30th September, 2022	Year ended 31 March, 2023
Profit after tax as per Statement of profit and loss/income and expenditure (standalone) (A)	2,016.47					
Add: Depreciation and amortisation as per Statement of profit and loss/income and expenditure	2,020,47	2,059.67	1,836.30	4,076.14	3,487.52	7,499
Add/less: Loss/gain on sale of infrastructure assets	(341)					
Add: Net proceeds (after applicable taxes) from sale of infrastructure assets adjusted for the following:	•			-		
related debts settled or due to be settled from sale proceeds; directly attributable transaction costs;				- :		
proceeds reinvested or planned to be reinvested as per Regulation 18(7)(a) of the InvIT Regulations					(2)	
Add: Net proceeds (after applicable taxes) from sale of infrastructure assets not distributed pursuant to an earlier plan to re-invest, if such proceeds are not intended to be invested subsequently.				•		
[Less: Capital expenditure, if any]						
Add/less: Any other item of non-cash expense / non-cash issues / non-cash	-					
any decrease/increase in carrying amount of an asset or a liability recognised in the	-					
value;						
Less: Amount set aside for creation of incremental DSRA on financing of new acquisition in accordance with Regulation 18(4) of the InvIT Regulations and investment policy					-	•
deferred tax, lease rents etc.;						
 unwinding of interest cost on interest free loan or other debentures; 						
 portion reserve for major maintenance of InvIT assets which has not been accounted for in profit and loss statement; 						-
reserve for debenture/ loan redemption (Excluding any reserve required by any law or as per lender's agreement)]						
any amount to be kept aside as required by lenders	-			-	4	
Excess Liquidity Reserve credited post keeping aside buffer as required by lenders	-			-		
Net amount kept aside/utilised for mitigating other obligations and contingencies						
ces: Repayment of external debt (principal) / redeemable preference shares / lebentures, etc. [(Excluding refinancing) / net cash set aside to comply with DSRA	(1.12)	3.48	50.93	2.37	(6.01)	(4.89
equirement under loan agreements] dd/Less: Change in working capital excluding interest payable to Trust				VA.		
dd: Interest on loans payable to Trust	(2,848.89)	1,929.44	(2.587.46)	(919.45)	(749.86)	12.005
dd: Change in Share Capital	733.54	133.01	700.22	866.55	844.80	1,381.87
dd: Net amount invested by the Trust in the project entity for service of debt or sterest, through internal accruals to the extent allowed under the InvIT Regulations.					-	1,502.67
dd: Paid to the Trust for Interest and Contribution Expenses	100.00			100.00		
dd: Other items of Cash Receipts not eligible to be credited in Statement of Profit &	4.32	1,054.79	178.22	1,059.11	1,196.36	105.00 2,663.97
ess: Other items of Cash Payments not eligible to be debited in Statement of Profit &				*		
dd/less: Any other item of non-cash expense / non-cash income (net of actual cash ows for these items) or any other income/expense or adjustments not considered for e calculation of profit after tax, if deemed necessary by the Investment Manager, after e [InvIT Closing Date].				-	•	
ss: GST on Interest received and earmarked for mitigating obligation subsequently				-		
ld/Less: Net Amount received from/paid to Hold Co. for discharge of any dues	-			-		-
tal Adjustments (B)	/2.012.551			S=	2	
et Distributable Cash Flows (C)=(A+B)	(2,012.15)	3,120.73	(1,658.08)	1,108.58	1,285.29	1,240.51
se of Opening Balance	4.32	5,180.40	178.22	5,184.72	4,772.80	8,740.42
t Paid to InvIT	4.32	5,180.40	178.22	5,184.72	4,772.80	8,740.42



Statement of Net Distributable Cash Flows (NDCFs) of Shrem InvIT

DBL Hassan Periyapatna Tollways Limited (SPV)

(In Lakhs) Quarter ended Six Months ended Six Months ended Description Quarter ended 30th 30th September, Quarter ended 30th Year ended 31st 30th September, 30th September. June, 2023 September, 2022 2023 2023 March, 2023* 2022 Profit after tax as per Statement of profit and loss/income and expenditure (standalone) (A) 364.75 287.54 Add: Depreciation and amortisation as per Statement of profit and loss/income and 412.84 652.28 818.09 2,436.21 expenditure Add/less: Loss/gain on sale of infrastructure assets Add: Net proceeds (after applicable taxes) from sale of infrastructure assets adjusted for the following: related debts settled or due to be settled from sale proceeds; directly attributable transaction costs; proceeds reinvested or planned to be reinvested as per Regulation 18(7)(a) of the InvIT Regulations Add: Net proceeds (after applicable taxes) from sale of infrastructure assets not distributed pursuant to an earlier plan to re-invest, if such proceeds are not intended to be invested subsequently. [Less: Capital expenditure, if any] Add/less: Any other item of non-cash expense / non cash income (net of actual cash flows for these items), including but not limited to any decrease/increase in carrying amount of an asset or a liability recognised in the statement of profit and loss account on measurement of the asset or the liability at fair value: Less: Amount set aside for creation of incremental DSRA on financing of new acquisition in accordance with Regulation 18(4) of the InvIT Regulations and investment policy deferred tax, lease rents etc.; unwinding of interest cost on interest free loan or other debentures; portion reserve for major maintenance of inviT assets which has not been accounted for in profit and loss statement: reserve for debenture/ loan redemption (Excluding any reserve required by any law or as per lender's agreement)] any amount to be kept aside as required by lenders Excess Liquidity Reserve credited post keeping aside buffer as required by lenders Net amount kept aside/utilised for mitigating other obligations and contingencies (4.57) 28.44 Less: Repayment of external debt (principal) / redeemable preference shares / [22.24] 23.88 16.40 12.55 debentures, etc. [{Excluding refinancing} / net cash set aside to comply with DSRA requirement under loan agreements) Add/Less: Change in working capital excluding interest payable to Trust (622.04) (795.65)2.073.97 Add: Interest on loans payable to Trust; (1,417.70) 1,383.15 1,542.79 249.86 Add: Change in Share Capital (1.57) 370.69 190.88 330.83 Add: Net amount invested by the Trust in the project entity for service of debt or interest, through internal accruals to the extent allowed under the InvIT Regulations. 12.00 335.00 Add: Paid to the Trust for Interest and Contribution Expenses 347.00 53.00 143.00 23 91 Add: Other items of Cash Receipts not eligible to be credited in Statement of Profit & 408.90 30.99 945.00 Loss Less: Other items of Cash Payments not eligible to be debited in Statement of Profit & Add/less: Any other item of non-cash expense / non-cash income (net of actual cash flows for these items) or any other income/expense or adjustments not considered for the calculation of profit after tax, if deemed necessary by the Investment Manager, after the [InviT Closing Date]. Less: GST on Interest received and earmarked for mitigating obligation subsequently Add/Less: Net Amount received from/paid to Hold Co. for discharge of any dues Total Adjustments (B) (357.66) (287.48) Net Distributable Cash Flows (C)=(A+B) 2,459.06 (645.15) 2.094.84 2,974.16 7.08 Use of Opening Balance 0.05 2,871.90 7.14 2,912.93 5,410.37 Net Paid to Invit 7.08 0.05 2,871.90 7.14 2.912.93 5,410.37

MENT MANAGER PRINCIPLE

Statement of Net Distributable Cash Flows (NDCFs) of Shrem InviT

DBL Hirekerur Ranibennur Tollways Limited (SPV)

						(In Lakhs)
Description Description	Quarter ended 30th September, 2023	Quarter ended 30th June, 2023	Quarter ended 30th September, 2022	Six Months ended 30th September, 2023	Six Months ended 30th September, 2022	Year ended 31 March, 2023
Profit after tax as per Statement of profit and loss/income and expenditure (standalone) (A)						
Add: Depreciation and amortisation as per Statement of profit and loss/income and expenditure	245.32	186.34	300.63	431.66	606.16	1,688
Add/less: Loss/gain on sale of infrastructure assets		Ý.			- 1	
Add: Net proceeds (after applicable taxes) from sale of infrastructure assets adjusted for the						
Tollowing:	_					
 related debts settled or due to be settled from sale proceeds; 	-					
directly attributable transaction costs;						
 proceeds reinvested or planned to be reinvested as per Regulation 18(7)(a) of the InvIT Regulations 				•	·	
Add: Net proceeds (after applicable taxes) from sale of infrastructure assets not distributed pursuant to an earlier plan to re-invest, if such proceeds are not intended to be invested subsequently.				•	•	
[Less: Capital expenditure, if any]						
Add/less: Any other item of non-cash expense / non cash income (net of actual cash flows for these items), including but not limited to						
 any decrease/increase in carrying amount of an asset or a liability recognised in the statement of profit and loss account on measurement of the asset or the liability at fair value; 	7					-
Less: Amount set aside for creation of incremental DSRA on financing of new acquisition in accordance with Regulation 18(4) of the InviT Regulations and investment policy						
deferred tax, lease rents etc.;					25	
unwinding of interest cost on interest free loan or other department						
portion reserve for major maintenance of invit assets which has not been accounted for in profit and loss statement;				-	•	
 reserve for debenture/ loan redemption (Excluding any reserve required by any law or as per lender's agreement)] 				-		<u>.</u>
any amount to be kept aside as required by lenders				2.1		72
Excess Liquidity Reserve credited post keeping aside buffer as required by lenders				*		
Net amount kept aside/utilised for mitigating other obligations and contingencies	-					
ess: Repayment of external debt (principal) / redeemable preference shares / debentures,	(0.62)	33.49	(15.47)	32.87	(14.74)	(31.58
te [[excuding rennancing] / net cash set aside to comply with DSRA requirement under loan greements]						(54.55
add/Less: Change in working capital excluding interest payable to Trust	(473.73)	(607.03)	-			2
dd: Interest on loans payable to Trust: dd: Change in Share Capital	219.03	113.26	1,015.06	(1,080.76)	261.31	429.48
dd: Net amount invested by the Trust in the project entity for service of debt or interest,	-		10.23)	332.30	201.35	337.01
prough internal accruals to the extent allowed under the InvIT Regulations.						
dd: Paid to the Trust for Interest and Contribution Expenses	10.00	254.00	19.93	264.00	265.93	265.93
dd: Other items of Cash Receipts not eligible to be credited in Statement of Profit & Loss	0.11	19.99	375.81	20.10	386.45	739.29
ess: Other items of Cash Payments not eligible to be debited in Statement of Profit & Loss		_	-	2.		- 720
dd/less: Any other item of non-cash expense / non-cash income (net of actual cash flows for						
ese tiems) or any other income/expense or adjustments not considered for the						
profit after tax, if deemed necessary by the Investment Manager, after the (InvIT Closing ste).						
ss: GST on Interest received and earmarked for mitigating obligation subsequently						
ld/Less: Net Amount received from/paid to Hold Co. for discharge of any dues						
tal Adjustments (B)	-					
t Distributable Cash Flows (C)=(A+B)	(245.21)	(186.29)	1,395.18	(431.50)	1,100.30	1,740.12
se of Opening Balance	0.11	0.05	1,695.81	0.16	1,705.46	3,428.23
t Paid to InvIT	0.11	0.05	1,695.81	-		
		Viva	1,695.81	0.16	1,706.46	3,428.23



Statement of Net Distributable Cash Flows (NDCFs) of Shrem Invit

DBL Mundargi Harapanahalli Tollways Limited (SPV)

Description	Quarter ended 30th September, 2023	Quarter ended 30th June, 2923	Quarter ended 30th September, 2022	Six Months ended 30th September, 2023	Six Months ended 30th September, 2022	(In Lakhs) Year ended 31s March, 2023*
Profit after tax as per Statement of profit and loss/income and expenditure (standalone) (A)					2022	
Add: Depreciation and amortisation as per Statement of profit and loss/income and	287.04	214.14	682,96	501.18	1,024.67	1,559.6
expenditure					1,024.07	1,559.
Add/less: Loss/gain on sale of infrastructure assets					4	- E
Add: Net proceeds (after applicable taxes) from sale of infrastructure assets adjusted for the following:					•	
related debts settled or due to be settled from sale proceeds; directly attributable transaction costs;						
proceeds reinvested or planned to be reinvested as per Regulation 18(7)(a) of the InvIT Regulations						:
Add: Net proceeds (after applicable taxes) from sale of infrastructure assets not distributed pursuant to an earlier plan to re-invest, if such proceeds are not intended to be invested subsequently.				·		
[Less: Capital expenditure, if any]	-				20	
Add/less: Any other item of non-cash expense / non cash income (net of actual cash flows for these items), including but not limited to				P		
 any decrease/increase in carrying amount of an asset or a liability recognised in the statement of profit and loss account on measurement of the asset or the liability at fair value; 	-			-		-
Less: Amount set aside for creation of incremental DSRA on financing of new acquisition in accordance with Regulation 18(4) of the InvIT Regulations and investment policy				-	14.1	
deferred tax, lease rents etc.;					-	
 unwinding of interest cost on interest free loan or other debentures; 						
portion reserve for major maintenance of InvIT assets which has not been accounted for in profit and loss statement;						-
reserve for debenture/ loan redemption (Excluding any reserve required by any law or as per lender's agreement)]				•	-	-
any amount to be kept aside as required by lenders						
Excess Liquidity Reserve credited post keeping aside buffer as required by lenders					- :	
Net amount kept aside/utilised for mitigating other obligations and contingencies	•					
ess: Repayment of external debt (principal) / redeemable preference shares /	(7.53)	195.31	(420.86)	187.78	(422.37)	(194.94)
epointures, etc. [[Excluding refinancing] / net cash set aside to comply with DSRA equirement under loan agreements]						(224,34)
add/Less: Change in working capital excluding interest payable to Trust	(381.45)	(566.81)	4 857 55		-	941
dd: Interest on loans payable to Trust; dd: Change in Share Capital	89.95	43.45	1,031.57	(948.26) 133.40	273.54	743.50
dd: Net amount invested by the Trust in the project entity for service of debt or			(0.54)	133.40	70.31	128.82
recrest, inrough internal accruals to the extent allowed under the inviT Regulations.	12.00	98.00			-	4
dd: Paid to the Trust for Interest and Contribution Expenses	0.01	15.95	203.25	110.00	347.00	362.00
dd: Other items of Cash Receipts not eligible to be credited in Statement of Profit &			203.25	15.96	213.04	428.32
ess: Other items of Cash Payments not eligible to be debited in Statement of Profit &						
dd/less: Any other item of non-cash expense / non-cash income (net of actual cash						
ows for these items) or any other income/expense or adjustments not considered for recalculation of profit after tax, if deemed necessary by the Investment Manager, after e [InvIT Closing Date].						
ess: GST on Interest received and earmarked for mitigating obligation subsequently		-			-	
dd/Less: Net Amount received from/paid to Hold Co. for discharge of any dues					= 2	
tal Adjustments (B)	(287.03)	(24.4.46)				
et Distributable Cash Flows (C)=(A+B)	0,01	(214.10)	813.43	(501.13)	481.52	1,467.70
	-	0.04	1,496.39	0.05	1,506.19	
se of Opening Balance of Paid to Invit	0.01	0.04			2,000,25	3,027.38



Statement of Net Distributable Cash Flows (NDCFs) of Shrem Invit

Suryavanshi Infrastructure Private Limited (SPV)

	0	STATE OF THE STATE OF				(In Lakhs)
Description	Quarter ended 30th September, 2023	Quarter ended 30th June, 2023	Quarter ended 30th September, 2022	Six Months ended 30th September, 2023	Six Months ended 30th September, 2022	Year ended 31st March, 2023*
Profit after tax as per Statement of profit and loss/income and expenditure (standalone) [A]	98.57	122.43				
Add: Depreciation and amortisation as per Statement of profit and loss/income and expenditure		122.43	93.51	220.99	213.88	370.0
Add/less: Loss/gain on sale of infrastructure assets	45.88	45.38	45.88	91.26	91.25	***
Add: Net proceeds (after applicable taxes) from sale of infrastructure assets adjusted for the following:	-			-	-	182.0
 related debts settled or due to be settled from sale proceeds; 	-			2		
directly attributable transaction costs; Discounts reinvested as alamandary to the control of the con				- :-	•	
proceeds reinvested or planned to be reinvested as per Regulation 18(7)(a) of the InvIT Regulations				- 1	-	
Add: Net proceeds (after applicable taxes) from sale of infrastructure assets not distributed pursuant to an earlier plan to re-invest, if such proceeds are not intended to be invested subsequently.					-	- X
[Less: Capital expenditure, if any]				260		
Add/less: Any other item of non-cash expense / non cash income (net of actual cash flows for these items), including but not limited to	-					
any decrease/increase in carrying amount of an asset or a liability recognised in the						27
statement of profit and loss account on measurement of the asset or the liability at fair value;						
Less: Amount set aside for creation of incremental DSRA on financing of new acquisition in accordance with Regulation 18(4) of the InvIT Regulations and investment policy						
deferred tax, lease rents etc.;						
unwinding of interest cost on interest free loan or other debentures;						
 portion reserve for major maintenance of InVIT assets which has not been accounted for in profit and loss statement; 				•		
reserve for debenture/ loan redemption (Excluding any reserve required by any law or is per lender's agreement))	122				-	
any amount to be kept aside as required by lenders						
Excess Liquidity Reserve credited post keeping aside buffer as required by lenders	*				- :	· ·
Net amount kept aside/utilised for mitigating other obligations and contingencies				-		
ess: Repayment of external debt (principal) / redeemable preference shares / lebentures, etc. ((Excluding refinancing) / net cash set aside to comply with DSRA equirement under loan agreements)	4.45	(24.06)	125.61	(19.61)	(38,43)	(13.16)
dd/Less: Change in working capital excluding interest payable to Trust	(15.21)	(20.40)				
dd: Interest on Ioans payable to Trust; dd: Change in Share Capital	143,21	(38.19)	(47.99)	(53.39)	(57.08)	(53.19)
dd: Net amount invested by the Trust in the project entity for service of debt or iterest, through internal accruals to the extent allowed under the InvIT Regulations.	-					· ·
dd: Paid to the Trust for Interest and Contribution Expenses dd: Other items of Cash Receipts not eligible to be credited in Statement of Profit &	2.29	24.16	37.89	26.45	65.39	
755				20.13	65.39	88.53
ess: Other items of Cash Payments not eligible to be debited in Statement of Profit &						
dd/less: Any other item of non-cash expense / non-cash income (net of actual cash ows for these items) or any other income/expense or adjustments not considered for cash of the cash of t				*	1,21	
e calculation of profit after tax, if deemed necessary by the Investment Manager, after e [InvIT Closing Date].						
ss: GST on Interest received and earmarked for mitigating obligation subsequently						
d/Less: Net Amount received from/paid to Hold Co. for discharge of any dues					-	-
tal Adjustments (B)				4		
t Distributable Cash Flows (C)=(A+B)	37.41 135.98	7.29	161.38	44.70	61.14	204.19
e of Opening Balance t Paid to InviT	133.50	129.72	254.89	265.69	275.02	574.21



Statement of Net Distributable Cash Flows (NDCFs) of Shrem InvIT

DBL Ashoknagar – Vidisha Tollways Limited (SPV)

	Ouarter and at	The state of the s				(In Lakhs)
Description	Quarter ended 30th September, 2023	Quarter ended 30th June, 2023	Quarter ended 30th September, 2022	Six Months ended 30th September, 2023	Six Months ended 30th September, 2022	Year ended 31st March, 2023*
Profit after tax as per Statement of profit and loss/income and expenditure (standalone) (A)					2022	
	29.18	44.50				1
Add: Depreciation and amortisation as per Statement of profit and loss/income and expenditure	13720	44.30	30.09	73.68	67.41	109.9
Add/less: Loss/gain on sale of infrastructure assets	21.65	21.41	21.65	43.05	22.531	
Add: Net proceeds (after applicable taxes) from sale of infrastructure assets adjusted for	•			43.00	43.06	85.8
the following:					-	
 related debts settled or due to be settled from sale proceeds; 						120
directly attributable transaction costs:						
 proceeds reinvested or planned to be reinvested as per Regulation 18(7)(a) of the InvIT Regulations 				•	-	
Add: Net proceeds (after applicable taxes) from sale of infrastructure assets not						
distributed pursuant to an earlier plan to re-invest, if such proceeds are not intended to be invested subsequently.						
[Less: Capital expenditure, if any]	-					
Add/less: Any other item of non-cash expense / non cash income (net of actual cash	-				- :	
nows for these items), including but not limited to						
 any decrease/increase in carrying amount of an asset or a liability recognised in the statement of profit and loss account on measurement of the asset or the liability at fair 					•	20
value;						
less: Amount set aside for creation of incremental DSRA on financing of new acquisition					2	
n accordance with Regulation 18(4) of the InvIT Regulations and investment policy						25-5-51
deferred tax, lease rents etc.;					-	
unwinding of interest cost on interest free loan or other debentures;						
portion reserve for major maintenance of InviT assets which has not been accounted						-
or in prom and loss statement;		-	4			
reserve for debenture/ loan redemption (Excluding any reserve required by any law or is per lender's agreement)]						· .
any amount to be kept aside as required by lenders				12		
Excess Liquidity Reserve credited post keeping aside buffer as required by lenders						
Net amount kept aside/utilised for mitigating other obligations and contingencies				-		
Action Control (1977)	(8.10)	6.68				
ess: Repayment of external debt (principal) / redeemable preference shares / ebentures, etc. [(Excluding refinancing) / net cash set aside to comply with DSRA equirement under loan agreements]		0.08	47.49	(1.42)	(4.01)	(9.43)
dd/Less: Change in working capital excluding interest payable to Trust	-			-		
dd: Interest on loans payable to Trust;	280.75 21.52	[89.87]	296.14	190.88	144.46	85.75
dd: Change in Share Capital	21.52	14.65	52.65	36.16	115.33	219.77
dd: Net amount invested by the Trust in the project entity for service of debt or terest, through internal accruals to the extent allowed under the InvIT Regulations.						-
dd: Paid to the Trust for Interest and Contribution Expenses	25.00			25.50	542223	_ 1
Id: Other Items of Cash Receipts not eligible to be credited in Statement of Profit &	56.09	60.70	96.66	25.00 116.78	70.00	238.00
55				110.78	180.05	403.43
ss: Other items of Cash Payments not eligible to be debited in Statement of Profit &						
d/less: Any other item of non-cash expense / non-cash income [net of actual cash						
WS for these items) or any other income/expense or adjustments and association in				380		
e calculation of profit after tax, if deemed necessary by the investment Manager, after [Invit Closing Date].						
ss: GST on Interest received and earmarked for mitigating obligation subsequently						
d/Less: Net Amount received from/paid to Hold Co. for discharge of any dues					2	
tal Adjustments (B)	396.90	13.57	E14 F0			-
t Distributable Cash Flows (C)=(A+B) te of Opening Balance	426.09	58.07	514.58 544.67	410.48	548.89	1,023.41
Paid to InviT	192		27101	484.16	516.30	1,133.32
	426.09	58.07	544.67	484.16	616.30	+



Statement of Net Distributable Cash Flows (NDCFs) of Shrem InvIT

DBL Nadiad Modasa Tollways Limited (SPV)

						(In Lakhs)
Description Description	Quarter ended 30th September, 2023	Quarter ended 30th June, 2023	Quarter ended 30th September, 2022	Six Months ended 30th September, 2023	Six Months ended 30th September, 2022	Year ended 31s March, 2023*
Profit after tax as per Statement of profit and loss/income and expenditure (standalone) (A)	154.12	213.62	garas			
Add: Depreciation and amortisation as per Statement of profit and loss/income and expenditure	237.22	213.62	12.99	367.74	118.93	294.7
Add/less: Loss/gain on sale of infrastructure assets	-					
Add: Net proceeds (after applicable taxes) from sale of infrastructure assets adjusted for the following:				•	-	
 related debts settled or due to be settled from sale proceeds; 				251 (6)	4	
 directly attributable transaction costs; proceeds reinvested or planned to be reinvested as per Regulation 18(7)(a) of the invit Regulations. 					- :	
Add: Net proceeds (after applicable taxes) from sale of infrastructure assets not distributed pursuant to an earlier plan to re-invest, if such proceeds are not intended to be invested subsequently.			-	-		
[Less: Capital expenditure, if any]				-	4	
Add/less: Any other item of non-cash expense / non cash income (net of actual cash flows for these items), including but not limited to				•	•	
 any decrease/increase in carrying amount of an asset or a liability recognised in the statement of profit and loss account on measurement of the asset or the liability at fair value; 	•			-		•
Less: Amount set aside for creation of incremental DSRA on financing of new acquisition in accordance with Regulation 18(4) of the invIT Regulations and investment policy					-	
deferred tax, lease rents etc.;						
 unwinding of interest cost on interest free loan or other dependence; 						100000
 portion reserve for major maintenance of InvIT assets which has not been accounted for in profit and loss statement; 						
e reserve for debenture/ loan redemption (Excluding any reserve required by any law or				- 14		
as per lender's agreement)] any amount to be kept aside as required by lenders						
Excess Liquidity Reserve credited post keeping aside buffer as required by lenders				- :		
Net amount kept aside/utilised for mitigating other obligations and contingencies				•	-	
ess: Repayment of external debt (principal) / redeemable preference shares / lebentures, etc. [(Excluding refinancing) / net cash set aside to comply with DSRA equirement under loan agreements]	(1.71)	56.84	(42.43)	55.13	(42.81)	(58.98)
add/Less: Change in working capital excluding interest payable to Trust	1,015.42	(417.48)			-	
dd: Interest on loans payable to Trust:	22.16	17.98	1,341.27	597.94	966.65	2,042.85
dd: Change in Share Capital	- 1	17.50	(0.01)	40.15	115.04	163.28
dd: Net amount invested by the Trust in the project entity for service of debt or iterest, through internal accruals to the extent allowed under the InvIT Regulations.				-		
dd: Paid to the Trust for Interest and Contribution Expenses	38.03	120.00		120.00	154.00	236.00
dd: Other items of Cash Receipts not eligible to be credited in Statement of Profit &	38,03	46.68	199,75	84.71	205.60	333.55
ess: Other items of Cash Payments not eligible to be debited in Statement of Profit &					•	
dd/less: Any other item of non-cash expense / non-cash income (net of actual cash lows for these items) or any other income/expense or adjustments not considered for packable items for the first form.					72	
e calculation of profit after tax, if deemed necessary by the Investment Manager, after e [InvIT Closing Date].						
ss: GST on Interest received and earmarked for mitigating obligation subsequently			-			
Id/Less: Net Amount received from/paid to Hold Co. for discharge of any dues						
tal Adjustments (B)	1,073.91	(175.98)		-		2
et Distributable Cash Flows (C)=(A+B)	1,228.03	37.64	1,498.57 1,511.56	897.93	1,398.48	2,716.69
se of Opening Balance It Paid to InviT	1,228.03	37.04	1,511.56	1,265.67	1,517.41	3,011.41
		37.64				



Statement of Net Distributable Cash Flows (NDCFs) of Shrem InvIT DBL Betul - Sarni Tollways Limited (SPV)

						(in Lakhs)
Description	Quarter ended 30th September, 2023	Quarter ended 30th June, 2023	Quarter ended 30th September, 2022	Six Months ended 30th September, 2023	Six Months ended 30th September, 2022	Year ended 31st March, 2023*
Profit after tax as per Statement of profit and loss/income and expenditure (standalone) (A)						
Add: Depreciation and amortisation as per Statement of profit and loss/income and expenditure	(122.65)	(119.64)	(171.73)	(242.30)	(305.65)	(596.8
Add/less: Loss/gain on sale of infrastructure assets	218,34	215.96	218.34	434.30	434.30	955.5
Add: Net proceeds (after applicable taxes) from sale of infrastructure assets adjusted for the following:				•		866.2
related debts settled or due to be settled from sale proceeds; directly attributable transaction costs;						
e proceeds reinvested or planned to be reinvested as per Regulation 18(7)(a) of the invit Regulations					-	
Add: Net proceeds (after applicable taxes) from sale of infrastructure assets not distributed pursuant to an earlier plan to re-invest, if such proceeds are not intended to be invested subsequently.				12	•	
[Less: Capital expenditure, if any]						
Add/less: Any other item of non-cash expense / non cash income (net of actual cash flows for these items), including but not limited to				-	-	
 any decrease/increase in carrying amount of an asset or a liability recognised in the statement of profit and loss account on measurement of the asset or the liability at fair value; 					•	
Less: Amount set aside for creation of incremental DSRA on financing of new acquisition in accordance with Regulation 18(4) of the InvIT Regulations and investment policy					•	
deferred tax, lease rents etc.;				(**		
unwinding of interest cost on interest free loan or other debentures;					-	
portion reserve for major maintenance of InvIT assets which has not been accounted for in profit and loss statement;						
 reserve for debenture/ loan redemption (Excluding any reserve required by any law or as per lender's agreement)] 				(+)		
any amount to be kept aside as required by lenders Excess Liquidity Reserve credited post keeping aside buffer as required by lenders					-	
Net amount kept aside/utilised for mitigating other obligations and contingencies		100000				
Less: Repayment of external debt (principal) / redeemable preference shares / debentures, etc. [[Excluding refinancing] / net cash set aside to comply with DSRA requirement under loan agreements]	(5.57)	(0.55)	99.53	(6.11)	(14.19)	(8.67)
Add/Less: Change in working capital excluding interest payable to Trust	(60.29)	115.12	(752.45)			(4±)
Add: Interest on loans payable to Trust; Add: Change in Share Capital	335.17	98.43	(762.40) 447.28	54.83 433.60	(197.33)	(1,186.32)
Add: Net amount invested by the Trust in the project entity for service of debt or nterest, through internal accruals to the extent allowed under the InviT Regulations.			777.50	433.60	561.95	1,562.34
Add: Paid to the Trust for Interest and Contribution Expenses	•	576.00	169.00	576.00	169.00	859.00
add: Other items of Cash Receipts not eligible to be credited in Statement of Profit &	208,74	1,084.03	164.84	1,292.77	952,42	1,723.20
ess: Other items of Cash Payments not eligible to be debited in Statement of Profit & oss						
add/less: Any other item of non-cash expense / non-cash income (net of actual cash lows for these items) or any other income/expense or adjustments not considered for the calculation of profit after tax, if deemed necessary by the Investment Manager, after the [Invit Closing Date].					-	
ess: GST on Interest received and earmarked for mitigating obligation subsequently					_	
dd/Less: Net Amount received from/paid to Hold Co. for discharge of any dues					-	•
otal Adjustments (B)	696.40	2,089.00	325.50			
et Distributable Cash Flows (C)=(A+B) (se of Opening Balance	573.74	1,969.35	336.58 164.85	2,785.39 2,543.09	1,906.15	3,815.77
et Paid to InviT		-		2,5 45,05	1,600.50	3,218.96
	573.74	1,969.35	164.85	2,543.09	1,600.50	3,218.96



Statement of Net Distributable Cash Flows (NDCFs) of Shrem Invit

DBL Bankhlafata - Dogawa Tollways Limited (SPV)

Description	Quarter ended 30th September, 2023	Quarter ended 30th June, 2023	Quarter ended 30th September, 2022	Six Months ended 30th September, 2023	Six Months ended 30th September, 2022	Year ended 31s March, 2023*
Profit after tax as per Statement of profit and loss/income and expenditure (standalone) (A)	124.97					
Add: Depreciation and amortisation as per Statement of profit and loss/income and expenditure	124.97	106.76	115.85	231.73	222.98	403.5
Add/less: Loss/gain on sale of infrastructure assets						
Add: Net proceeds (after applicable taxes) from sale of infrastructure assets adjusted for	# F					
the following:						
related debts settled or due to be settled from sale proceeds;					12	
directly attributable transaction costs;						
 proceeds reinvested or planned to be reinvested as per Regulation 18(7)(a) of the InvIT Regulations 					•	· ·
Add: Net proceeds (after applicable taxes) from sale of infrastructure assets not distributed pursuant to an earlier plan to re-invest, if such proceeds are not intended to be invested subsequently.				•	-	*
[Less: Capital expenditure, if any]					12.	
Add/less: Any other item of non-cash expense / non cash income (net of actual cash flows for these items), including but not limited to				· ·		
 any decrease/increase in carrying amount of an asset or a liability recognised in the statement of profit and loss account on measurement of the asset or the liability at fair value; 	•			-		
Less: Amount set aside for creation of incremental DSRA on financing of new acquisition in accordance with Regulation 18(4) of the invit Regulations and investment policy				-		
deferred tax, lease rents etc.;						
 unwinding of interest cost on interest free loan or other debentures; 				-	* 1	-
 portion reserve for major maintenance of invit assets which has not been accounted for in profit and loss statement; 					-	
 reserve for debenture/ loan redemption (Excluding any reserve required by any law or as per lender's agreement)] 						•
any amount to be kept aside as required by lenders						
Excess Equidity Reserve credited post keeping aside buffer as required by lenders				-		-
Net amount kept aside/utilised for mitigating other obligations and contingencies						
ess: Repayment of external debt (principal) / redeemable preference shares /	(18.37)	17.63	0.73	(0.74)	0.14	(14.81)
equirement under loan agreements]						(14.01)
add/Less: Change in working capital excluding interest payable to Trust	673.40	(500.00)				167
idd: Interest on loans payable to Trust;	073.40	(582.87) 73.85	566.42	90.53	177.41	527.87
dd: Change in Share Capital		73.03	-	73.85	110.43	378.99
dd: Net amount invested by the Trust in the project entity for service of debt or iterest, through internal accruals to the extent allowed under the InvIT Regulations.						
dd: Paid to the Trust for Interest and Contribution Expenses	146.81	200.00		200.00		155.00
dd: Other items of Cash Receipts not eligible to be credited in Statement of Profit & oss	10.01	187.36	232.13	334.17	325.28	331.10
ess: Other items of Cash Payments not eligible to be debited in Statement of Profit &						
dd/less: Any other item of non-cash expense / non-cash income (net of actual cash		4			3.0	
ows for these items) or any other income/expense or adjustments not considered for e calculation of profit after tax, if deemed necessary by the investment Manager, after e [InvIT Closing Date].						
ss: GST on Interest received and earmarked for mitigating obligation subsequently				-		
ld/Less: Net Amount received from/paid to Hold Co. for discharge of any dues				-	-	
tal Adjustments (B)					3	
et Distributable Cash Flows (C)=(A+B)	801.85	(104.03)	799.28	697.81	613.25	1.770.44
se of Opening Balance	926.81	2.73	915.13	929.54	835.23	1,379.16 1,782.68
t Paid to InvIT	926.81	222	*	-		.,,,,,,,,,,,,,,,,,,,,,,,,,,,,,,,,,,,,,,
	SEUIOZ.	2.73	915.13	929.54	836.23	1,782.68



Statement of Net Distributable Cash Flows (NDCFs) of Shrem InvIT

Less: GST on Interest received and earmarked for mitigating obligation subsequently

Add/Less: Net Amount received from/paid to Hold Co. for discharge of any dues

Total Adjustments (B)

Net Distributable Cash Flows (C)=(A+B)
Use of Opening Balance
Net Paid to InviT

		ENTER THE REAL PROPERTY.				(In Lakhs)
Description	Quarter ended 30th September, 2023	Quarter ended 30th June, 2023	Quarter ended 30th September, 2022	Six Months ended 30th September, 2023	Six Months ended 30th September, 2022	Year ended 31st March, 2023*
Profit after tax as per Statement of profit and loss/income and expenditure (standalone) (A)						
Add: Depreciation and amortisation as per Statement of profit and loss/income and expenditure	46.65	73.95	(14.84)	120.60	(8.87)	49.19
Add/less: Loss/gain on sale of infrastructure assets Add: Net proceeds (after applicable taxes) from sale of infrastructure assets adjusted for the following:	23.36	23.11	23.36	46.48	46,48	92.70
related debts settled or due to be settled from sale proceeds;				-		18
directly attributable transaction costs;					- :	
 proceeds reinvested or planned to be reinvested as per Regulation 18(7)(a) of the inviT Regulations 						
Add: Net proceeds (after applicable taxes) from sale of infrastructure assets not distributed pursuant to an earlier plan to re-invest, if such proceeds are not intended to be invested subsequently.					•	-
[Less: Capital expenditure, if any]	- :				-	
Add/less: Any other item of non-cash expense / non cash income (net of actual cash flows for these items), including but not limited to				-		(2)
 any decrease/increase in carrying amount of an asset or a liability recognised in the statement of profit and loss account on measurement of the asset or the liability at fair value; 	-				-	
Less: Amount set aside for creation of incremental DSRA on financing of new acquisition in accordance with Regulation 18(4) of the InvIT Regulations and investment policy				•	-	
deferred tax, lease rents etc.;						
unwinding of interest cost on interest free loan or other debentures;				- :+		-
 portion reserve for major maintenance of InviT assets which has not been accounted for in profit and loss statement; 						-
 reserve for debenture/ loan redemption (Excluding any reserve required by any law or as per lender's agreement)] 				-	•	
any amount to be kept aside as required by lenders	-			(+)		
Excess Liquidity Reserve credited post keeping aside buffer as required by lenders					-	
Net amount kept aside/utilised for mitigating other obligations and contingencies	(6.86)					
Less: Repayment of external debt (principal) / redeemable preference shares / debentures, etc. [(Excluding refinancing) / net cash set aside to comply with DSRA requirement under loan agreements]	(0.00)	4,96	16.07	(1.90)	(4.94)	(7.38)
Add/Less: Change in working capital excluding interest payable to Trust	241.79	(391.11)	280.91	(1.40.77)		
Add: Interest on loans payable to Trust;	40.55	186.03	44.50	(149.33)	(3.70)	(28.61)
Add: Change in Share Capital Add: Net amount invested by the Trust in the project entity for service of debt or	-			-	255.75	473.39
nterest, through internal accruals to the extent allowed under the InviT Regulations.	-					
dd: Paid to the Trust for Interest and Contribution Expenses	304.54	98.50	245.44	98.50	68.00	107.00
dd: Other items of Cash Receipts not eligible to be credited in Statement of Profit & oss	331.34	23.04	342.41	328.18	387.49	728.68
ess: Other items of Cash Payments not eligible to be debited in Statement of Profit & oss				*	-	
add/less: Any other item of non-cash expense / non-cash income (net of actual cash ows for these items) or any other income/expense or adjustments not considered for he calculation of profit after tax, if deemed necessary by the investment Manager, after he [invit Closing Date].				•	-	

603.38 650.04

650.04



707.26 692.41 548.51

669.11

1,365.77 1,414.97

1,414.97

733.08

724.20

724.20

(54.88)

19.07

Statement of Net Distributable Cash Flows (NDCFs) of Shrem InvIT

DBL Sardarpur Badnawar Tollways Limited (SPV)

		THE RESIDENCE				(In Lakhs)
Description	Quarter ended 30th September, 2023	Quarter ended 30th June, 2023	Quarter ended 30th September, 2022	Six Months ended 30th September, 2023	Six Months ended 30th September, 2022	Year ended 31 March, 2023
Profit after tax as per Statement of profit and loss/income and expenditure (standalone) (A)	(73.16)	(78.28)	(101.44)	2		
Add: Depreciation and amortisation as per Statement of profit and loss/income and expenditure		1	(101.44)	(151.44)	(199.98)	(400
Add/less: Loss/gain on sale of infrastructure assets	33.05	32.69	33.06	65.75	65.75	131
Add: Net proceeds (after applicable taxes) from sale of infrastructure assets adjusted for the following:						- 18 - 18 - 18 - 18 - 18 - 18 - 18 - 18
 related debts settled or due to be settled from sale proceeds; 	•					
 directly attributable transaction costs; proceeds reinvested or planned to be reinvested as per Regulation 18(7)(a) of the InviT Regulations 				:	- :	
Add: Net proceeds (after applicable taxes) from sale of infrastructure assets not distributed pursuant to an earlier plan to re-invest, if such proceeds are not intended to be invested subsequently.				•	-	
[Less: Capital expenditure, if any]	-				-	
Add/less: Any other item of non-cash expense / non cash income (net of actual cash flows for these items), including but not limited to				•	-	
 any decrease/increase in carrying amount of an asset or a liability recognised in the statement of profit and loss account on measurement of the asset or the liability at fair value; 	₹					-
Less: Amount set aside for creation of incremental DSRA on financing of new acquisition in accordance with Regulation 18(4) of the InvIT Regulations and investment policy						
deferred tax, lease rents etc.;			ASSESSMENT OF THE PARTY OF THE	14		
unwinding of interest cost on interest free loan or other debentures;						
 portion reserve for major maintenance of InvIT assets which has not been accounted for in profit and loss statement; 				•	•	
reserve for debenture/ loan redemption (Excluding any reserve required by any law or as per lender's agreement)]				-		
any amount to be kept aside as required by lenders						
Excess Liquidity Reserve credited post keeping aside buffer as required by lenders					-	-
Net amount kept aside/utilised for mitigating other obligations and contingencies	- 1					
ess: Repayment of external debt (principal) / redeemable preference shares / lebentures, etc. [[Excluding refinancing] / net cash set aside to comply with DSRA equirement under loan agreements]	E0.0	(3.06)	17.57	(3.03)	(0.88)	(0.23
add/Less: Change in working capital excluding interest payable to Trust	(166.48)	221.42			-	
dd: Interest on loans payable to Trust; dd: Change in Share Capital	86.55	27.23	(110.49) 121.30	54.94	195.01	388.96
dd: Net amount invested by the Trust in the project entity for service of dolor			224.00	113.78	168.10	369.77
sterest, through internal accruals to the extent allowed under the InvIT Regulations.						
dd: Paid to the Trust for Interest and Contribution Expenses	120.00 53.73	100.00 262.62	40.00	220.00	40.00	63.00
dd: Other items of Cash Receipts not eligible to be credited in Statement of Profit &		202,62	67.34	316.35	261.04	501.30
ess: Other items of Cash Payments not eligible to be debited in Statement of Profit &						25
dd/less: Any other item of non-cash expense / non-cash income (net of actual cash				-		
ows for these items) or any other income/expense or adjustments not considered for e calculation of profit after tax, if deemed necessary by the Investment Manager, after e (InVIT Closing Date).						
ss: GST on interest received and earmarked for mitigating obligation subsequently				-	-	
ld/Less: Net Amount received from/paid to Hold Co. for discharge of any dues						
tal Adjustments (B)	126.88	662.00		•		2
et Distributable Cash Flows (C)=(A+B) se of Opening Balance	53.72	640.90 562.62	168.78	767.78	729.03	1,453.94
e or opening salance			67.34	616.34	529.05	1,053.31
t Paid to InvIT	53.72	562.62	67.34			



Statement of Net Distributable Cash Flows (NDCFs) of Shrem InvIT

DBL Silwani – Sultanganj Tollways Limited (SPV)

						(In Lakhs)
Description	Quarter ended 30th September, 2023	Quarter ended 30th June, 2023	Quarter ended 30th September, 2022	Six Months ended 30th September, 2023	Six Months ended 30th September, 2022	Year ended 3 March, 2023
Profit after tax as per Statement of profit and loss/income and expenditure (standalone) (A)	82.85	190.86	105 72			
Add: Depreciation and amortisation as per Statement of profit and loss/income and expenditure		120.00	106.73	273.71	267.89	51
Add/less: Loss/gain on sale of infrastructure assets	17.92	17.77	17.99	35.69	35.78	7
Add: Net proceeds (after applicable taxes) from sale of infrastructure assets adjusted for the following:	-			•	33.70	7
related debts settled or due to be settled from sale proceeds; directly attributable transaction costs;	•					
 proceeds reinvested or planned to be reinvested as per Regulation 18(7)(a) of the invit. 						
Regulations Add: Net proceeds (after applicable taxes) from sale of infrastructure assets not distributed pursuant to an earlier plan to re-invest, if such proceeds are not intended to be invested subsequently.					*	
[Less: Capital expenditure, if any]				(¥	8	
Add/less: Any other item of non-cash expense / non cash income (net of actual cash flows for these items), including but not limited to	-			-	-	
 any decrease/increase in carrying amount of an asset or a liability recognised in the statement of profit and loss account on measurement of the asset or the liability at fair value; 	•			*		
Less: Amount set aside for creation of incremental DSRA on financing of new acquisition in accordance with Regulation 18(4) of the InviT Regulations and investment policy				-		
deferred tax, lease rents etc.;					383	
unwinding of interest cost on interest free loan or other debentures;			-			
portion reserve for major maintenance of InvIT assets which has not been accounted or in profit and loss statement;				-	-	-
reserve for debenture/ loan redemption (Excluding any reserve required by any law or is per lender's agreement)]				-	-	
any amount to be kept aside as required by lenders						2
Excess Liquidity Reserve credited post keeping aside buffer as required by lenders				-	-	
Net amount kept aside/utilised for mitigating other obligations and contingencies	•					
ess: Repayment of external debt (principal) / redeemable preference shares / ebentures, etc. [[Excluding refinancing] / net cash set aside to comply with DSRA	0.54	3.06	32.47	3.70	1.05	(10.6
equirement under loan agreements]		- 1				
dd/Less: Change in working capital excluding interest payable to Trust dd: Interest on loans payable to Trust;	723.60	[394.01]	667.95	329.59	700.00	
dd: Change in Share Capital	•	14.12	(0.95)	14.12	399.26 42.00	921.8
dd: Net amount invested by the Trust in the project entity for service of debt or iterest, through internal accruals to the extent allowed under the InvIT Regulations.	-				12.00	112.4
dd: Paid to the Trust for Interest and Contribution Expenses		120.25		120.25	64.00	137.00
dd: Other items of Cash Receipts not eligible to be credited in Statement of Profit &	60.02	85.49	114.92	145.51	175.07	223,09
ss: Other items of Cash Payments not eligible to be debited in Statement of Profit &					240	
dd/less: Any other item of non-cash expense / non-cash income (not of actual and				948		
ws for these items) or any other income/expense or adjustments not considered for e calculation of profit after tax, if deemed necessary by the Investment Manager, after g [InvIT Closing Date].						
ss: GST on Interest received and earmarked for mitigating obligation subsequently						
d/Less: Net Amount received from/paid to Hold Co. for discharge of any dues						
tal Adjustments (B)	802.17	/ara and				10.00
t Distributable Cash Flows (C)=(A+B)	385.02	(153.31)	832.37	648.86	717.16	1,455.06
e of Opening Balance t Paid to Invit	2	37.55	939.10	922.57	985.05	1,969.00
CERTO TO HINN	885.02	37.55	939.10	022.57		-
			-33,10	922.57	985.05	1,969.0



Statement of Net Distributable Cash Flows (NDCFs) of Shrem InvIT

A CONTRACTOR OF THE PARTY OF TH			The second second second		(in Lakhs)
30th September, 2023	Quarter ended 30th June, 2023	Quarter ended 30th September, 2022	Six Months ended 30th September, 2023	Six Months ended 30th September, 2022	Year ended 31 March, 2023
	01.25	(22.00)			
1-24000		80.49	169.01	167.24	347
	37.30	37.80	75.20	75.20	149
				•	
			-	-	
				-	
			380		
			•	-	-
				-	
				•	•
			# 1		
			-		
				7+4	-
					<u> </u>
-					
			•	-	-
			•	-	
1.87	(15.95)	28.86	(14.08)	(11.82)	(9.02
				,,,,,,,,,,,,,,,,,,,,,,,,,,,,,,,,,,,,,,,	(5.02)
262.58	(168.82)	235 27		-	- 2
	7.48	(6.89)	The second secon	The second secon	635.86
				- 13.41	63,60
	35.00		35.00		
34.61	38.79	53.85	73.40	107,47	150.63
			•	-	130.05
			-	•	-
				-	2.
			•		2
336.05			6	-	5
		358.90	270.75	667.09	991.05
•	28.16	439.38	439.77	834.33	1,338,12
411.61	28.16	439.38	439.77	-	-
	2023 74.66 37.90 	30th September, 2023 74.66 94.36 37.90 37.30	30th September, 2023 Quarter ended 30th September, 2022 74.66	30th September, 2023 Supermoter, 2022 Supermoter, 2023 Su	30th September, 2023 2023 2023 2023 2023 2022 2023 2022 2023 2022 2023 2022 2022 2022 2023 2022



Statement of Net Distributable Cash Flows (NDCFs) of Shrem InvIT

DBL Tikamgarh – Nowgaon Tollways Limited (SPV)

Description	Quarter ended 30th September,	Quarter ended 30th June, 2023	Quarter ended 30th	Six Months ended 30th September,	Six Months ended 30th September.	(In Lakhs) Year ended 31s
Profit after tax as per Statement of profit and loss/income and expenditure (standalone)	2023	June, 2023	September, 2022	2023	2022	March, 2023*
(A)	204.54					
Add: Depreciation and amortisation as per Statement of profit and loss/income and expenditure	204.54	219.81	172.80	424.36	324.88	638.4
Add/less: Loss/gain on sale of infrastructure assets	25.30	25.03	25.30	50.33	50.33	100.3
Add: Net proceeds (after applicable taxes) from sale of infrastructure assets adjusted for the following:	-			-		-
related debts settled or due to be settled from sale proceeds;	•					
 directly attributable transaction costs; proceeds reinvested or planned to be reinvested as per Regulation 18(7)(a) of the InvIT Regulations. 					-	
Add: Net proceeds (after applicable taxes) from sale of infrastructure assets not distributed pursuant to an earlier plan to re-invest, if such proceeds are not intended to be invested subsequently.						· · ·
[Less: Capital expenditure, if any]					-	2
Add/less: Any other item of non-cash expense / non cash income (net of actual cash flows for these items), including but not limited to				-	-	
 any decrease/increase in carrying amount of an asset or a liability recognised in the statement of profit and loss account on measurement of the asset or the liability at fair value; 				-		12
Less: Amount set aside for creation of incremental DSRA on financing of new acquisition in accordance with Regulation 18(4) of the InviT Regulations and investment policy				-		
deferred tax, lease rents etc.;					_	
unwinding of interest cost on interest free loan or other debentures;					-	
 portion reserve for major maintenance of InviT assets which has not been accounted for in profit and loss statement; 					*	
 reserve for debenture/ loan redemption (Excluding any reserve required by any law or as per lender's agreement)) 			+	*		
any amount to be kept aside as required by lenders				(4)		
Excess Liquidity Reserve credited post keeping aside buffer as required by lenders				-	•	· ·
Net amount kept aside/utilised for mitigating other obligations and contingencies	* **				•	
ess: Repayment of external debt (principal) / redeemable preference shares / lebentures, etc. ((Excluding refinancing) / net cash set aside to comply with DSRA equirement under loan agreements)	(4.33)	8.46	16,38	4.13	(11.72)	(15.93)
Add/Less: Change in working capital excluding interest payable to Trust	(283.77)	302.22	(300.92)			¥
kdd: Interest on loans payable to Trust: kdd: Change in Share Capital	28.26	13.71	4.44	18.45 41.96	194.64	474.07
add: Net amount invested by the Trust in the project entity for service of debt or sterest, through internal accruals to the extent allowed under the inviT Regulations.	-				5,55	213.33
dd: Paid to the Trust for Interest and Contribution Expenses	30.00		82.00	30.00	82.00	82.00
dd: Other items of Cash Receipts not eligible to be credited in Statement of Profit & Doss	73.66	239.74	146.52	313.40	387.81	543.83
ess: Other items of Cash Payments not eligible to be debited in Statement of Profit &				•	-	
dd/less: Any other item of non-cash expense / non-cash income (net of actual cash				+:		
ows for these items) or any other income/expense or adjustments not considered for le calculation of profit after tax, if deemed necessary by the Investment Manager, after le [InVIT Closing Date].						
ess: GST on Interest received and earmarked for mitigating obligation subsequently						
dd/Less: Net Amount received from/paid to Hold Co. for discharge of any dues					•	
otal Adjustments (B)	(130.89)	589.16		-		
et Distributable Cash Flows (C)=(A+B)	73.66	808.97	(26.28) 146.52	458.27	707.51	1,397.69
se of Opening Balance et Paid to InvIT	-		36101-2	882.63	1,032.39	2,036.17
	73.66	808.97	146.52	882.63	1,032.39	2,036.17



Statement of Net Distributable Cash Flows (NDCFs) of Shrem InvIT

DBL Patan Rehli Tollways Limited (SPV)

						(in Lakhs)
Description .	Quarter ended 30th September, 2023	Quarter ended 30th June, 2023	Quarter ended 30th September, 2022	Six Months ended 30th September, 2023	Six Months ended 30th September, 2022	Year ended 31s March, 2028*
Profit after tax as per Statement of profit and loss/income and expenditure (standalone) (A)	124.44					
Add: Depreciation and amortisation as per Statement of profit and loss/income and expenditure	124.44	144.82	9.14	269.26	5.58	288.
Add/less: Loss/gain on sale of infrastructure assets	103.97	102.84	103.97	206.82	205.53	
Add: Net proceeds (after applicable taxes) from sale of infrastructure assets adjusted for			1001127	200.52	205.82	412.
the following:						
 related debts settled or due to be settled from sale proceeds; 						
directly attributable transaction costs;				- :		
 proceeds reinvested or planned to be reinvested as per Regulation 18(7)(a) of the InviT Regulations 						•
Add: Net proceeds (after applicable taxes) from sale of infrastructure assets not distributed pursuant to an earlier plan to re-invest, if such proceeds are not intended to be invested subsequently.				-	-	•
[Less: Capital expenditure, if any]	*					
Add/less: Any other item of non-cash expense / non cash income (net of actual cash flows for these items), including but not limited to	-			-	-	:
any decrease/increase in carrying amount of an asset or a liability recognised in the	4					
value;						·
Less: Amount set aside for creation of incremental DSRA on financing of new acquisition						
n accordance with Regulation 18(4) of the InvIT Regulations and investment policy	1					
deferred tax, lease rents etc.;						
unwinding of interest cost on interest free loan or other debentures;						
portion reserve for major maintenance of InvIT assets which has not been accounted for in profit and loss statement;				•	•	
reserve for debenture/ loan redemption (Excluding any reserve required by any law or is per lender's agreement)]		medical control		-	•	-
any amount to be kept aside as required by lenders				*	40	
Excess Liquidity Reserve credited post keeping aside buffer as required by lenders					•	-
Net amount kept aside/utilised for mitigating other obligations and contingencies						
ess: Repayment of external debt (principal) / redeemable preference shares /	(21.48)	8.72	33.23	(12.76)	(19.86)	(13.53
ebentures, etc. [[Excluding refinancing] / net cash set aside to comply with DSRA equirement under loan agreements]						(15.55
dd/Less: Change in working capital excluding interest payable to Trust	705.10	(1,638.95)		-		
dd: Interest on loans payable to Trust;	2.59	349.48	731.65	(933.85)	1,546.86	2,405.52
dd: Change in Share Capital	-	545.45		352.06	401.87	772.89
dd: Net amount invested by the Trust in the project entity for service of debt or terest, through internal accruals to the extent allowed under the InviT Regulations.				-	-	
dd: Paid to the Trust for Interest and Contribution Expenses	747.70	360.00		360.00	-	8.00
dd: Other items of Cash Receipts not eligible to be credited in Statement of Profit &	747.29	829.49	865.19	1,576.79	1,291.40	1,339.48
sss: Other items of Cash Payments not eligible to be debited in Statement of Profit &						•
id/less: Any other item of non-cash expense / non-cash income (net of actual cash						
ows for these items) or any other income/expense or adjustments not considered for e calculation of profit after tax, if deemed necessary by the Investment Manager, after e [InvIT Closing Date].						•
ss: GST on Interest received and earmarked for mitigating obligation subsequently						
d/Less: Net Amount received from/paid to Hold Co. for discharge of any dues					-	•
tal Adjustments (B)	1,537.48	11.00		3.8		
t Distributable Cash Flows (C)=(A+B)	1,661.92	11.58 156.40	1,734.05	1,549.06	3,427.09	4,925.86
e of Opening Balance ! Paid to InviT	-	230.40	1,743.18	1,818.32	3,432.66	5,214.84
C) and to filtil	1,661.92	156.40	1,743.18	1,818.32	7 477 55	4
				2,010.32	3,432.66	5,214.84



Statement of Net Distributable Cash Flows (NDCFs) of Shrem InvIT

DBL Mundi – Sanawad Tollways Limited (SPV)

		The Vanis				(in Lakhs)
Description	Quarter ended 30th September, 2023	Quarter ended 30th June, 2023	Quarter ended 30th September, 2022	Six Months ended 30th September, 2023	Six Months ended 30th September, 2022	Year ended 3: March, 2023
Profit after tax as per Statement of profit and loss/income and expenditure (standalone) (A)	125.90	140.23				
Add: Depreciation and amortisation as per Statement of profit and loss/income and expenditure		140.23	31.68	266.13	93.53	280
Add/less: Loss/gain on sale of infrastructure assets	49.97	49.43	49.97	99.40	99.40	
Add: Net proceeds (after applicable taxes) from sale of infrastructure assets adjusted for					33.40	198
the following:						
related debts settled or due to be settled from sale proceeds;						
directly attributable transaction costs; proceeds reinvested or already to be added to the control of						
 proceeds reinvested or planned to be reinvested as per Regulation 18(7)(a) of the invit Regulations 						
Add: Net proceeds (after applicable taxes) from sale of infrastructure assets not				-		
distributed pursuant to an earlier plan to re-invest, if such proceeds are not intended to be invested subsequently.						
[Less: Capital expenditure, if any]				100		
Add/less: Any other item of non-cash expense / non cash income (net of actual cash flows for these items), including but not limited to				-		
any decrease/increase in carrying amount of an asset or a liability recognised in the						
value;						•
Less: Amount set aside for creation of incremental DSRA on financing of new acquisition						2
in accordance with Regulation 18(4) of the inviT Regulations and investment policy						
deferred tax, lease rents etc.;						
unwinding of interest cost on interest free loan or other debentures;						140
portion reserve for major maintenance of InviT assets which has not been accounted or in profit and loss statement;					•	
reserve for debenture/ loan redemption (Excluding any reserve required by any law or is per lender's agreement)]				•	/-	
any amount to be kept aside as required by lenders					948	
Excess Liquidity Reserve credited post keeping aside buffer as required by lenders		- +			+	
Net amount kept aside/utilised for mitigating other obligations and contingencies	HSLOWERS	and the same of				
ess: Repayment of external debt (principal) / redeemable preference shares /	(0.15)	(2.78)	9.62	(2.92)	(9.97)	(2.11
epentures, etc. (Excluding refinancing) / net cash set aside to comply with DSRA equirement under loan agreements)						1000
dd/Less: Change in working capital excluding interest payable to Trust	(158.76)	281.50	(245.04)		-	
dd: interest on loans payable to Trust; dd: Change in Share Capital	23.04	16.84	(245.84) 104.58	122.74	266.46	574.86
dd: Net amount invested by the Trust in the project entity for service of debt or			204.50	39.87	148.52	353.67
terest, through internal accruals to the extent allowed under the InvIT Regulations.						-
dd: Paid to the Trust for Interest and Contribution Expenses	91.41	60.00	50.00	60.00	50.00	50.00
dd: Other items of Cash Receipts not eligible to be credited in Statement of Profit &	34.71	238.09	78.84	329,50	285.35	503.29
ess: Other items of Cash Payments not eligible to be debited in Statement of Profit &						- 4
iss Id/less: Any other item of non-cash expense / non-cash income (net of actual cash						
ows for these items) or any other income/expense or adjustments not considered for					-	
e calculation of profit after tax, if deemed necessary by the Investment Manager, after e [InvIT Closing Date].						
ss: GST on Interest received and earmarked for mitigating obligation subsequently				-		
d/Less: Net Amount received from/paid to Hold Co. for discharge of any dues						
tal Adjustments (B)	-		_			
et Distributable Cash Flows (C)=(A+B)	5.51 131.41	643.09	47.16	648.59	839.76	1,677.97
se of Opening Balance	131,41	783.32	78.84	914.72	933.29	1,958.00
t Paid to InvIT	131.41	783.32	78.84			- 1
And the second s		. OJIJE	78.84	914.72	933.29	1,958,00



Statement of Net Distributable Cash Flows (NDCFs) of Shrem InvIT

DBL Jaora – Sailana Tollways Limited (SPV)

						(In Lakhs)
Description	Quarter ended 30th September, 2023	Quarter ended 30th June, 2023	Quarter ended 30th September, 2022	Six Months ended 30th September, 2023	Six Months ended 30th September, 2022	Year ended 31s March, 2023*
Profit after tax as per Statement of profit and loss/income and expenditure (standalone) (A)						
Add: Depreciation and amortisation as per Statement of profit and loss/income and expenditure	175.30	170.07	194.69	345.37	377.21	658.0
Add/less: Loss/gain on sale of infrastructure assets			·		- 1	
Add: Net proceeds (after applicable taxes) from sale of infrastructure assets adjusted for the following:	•			•	:•(_	-
 related debts settled or due to be settled from sale proceeds; 	•			(4)		
directly attributable transaction costs; proceeds reinvested or planned to be reinvested as per Regulation 18(7)(a) of the InviT Regulations				-		
Add: Net proceeds (after applicable taxes) from sale of infrastructure assets not distributed pursuant to an earlier plan to re-invest, if such proceeds are not intended to be invested subsequently.					-	
[Less: Capital expenditure, if any]				· ·		
Add/less: Any other item of non-cash expense / non cash income (net of actual cash flows for these items), including but not limited to				-	-	
 any decrease/increase in carrying amount of an asset or a liability recognised in the statement of profit and loss account on measurement of the asset or the liability at fair value; 						
Less: Amount set aside for creation of incremental DSRA on financing of new acquisition in accordance with Regulation 18(4) of the InvIT Regulations and investment policy						<u> </u>
deferred tax, lease rents etc.;						
unwinding of interest cost on interest free loan or other debentures;				-	•	
 portion reserve for major maintenance of InvIT assets which has not been accounted for in profit and loss statement; 					-	
 reserve for debenture/ loan redemption (Excluding any reserve required by any law or as per lender's agreement)] 				•		
any amount to be kept aside as required by lenders				(80)		
Excess Liquidity Reserve credited post keeping aside buffer as required by lenders						•
Net amount kept aside/utilised for mitigating other obligations and contingencies				•	-	
Less: Repayment of external debt (principal) / redeemable preference shares / debentures, etc. [[Excluding refinancing) / net cash set aside to comply with DSRA requirement under loan agreements]	275.52	(281.22)	1.12	(5.71)	0.44	(0.96)
Add/Less: Change in working capital excluding interest payable to Trust	(366.67)	526.77				
Add: Interest on loans payable to Trust; Add: Change in Share Capital	55.86	2.39	(432.15) 129.35	160.09 58.25	263.84	647.29
Add: Net amount invested by the Trust in the project entity for service of debt or nterest, through internal accruals to the extent allowed under the InviT Regulations.			425.03	55.25	161.52	342.65
kdd: Paid to the Trust for Interest and Contribution Expenses			107.00		107.00	220.00
dd: Other items of Cash Receipts not eligible to be credited in Statement of Profit &	19.52	210.19	5.14	229.72	170.30	345.23
oss ess: Other items of Cash Payments not eligible to be debited in Statement of Profit &						
dd/fless: Any other item of non-cash expense / non-cash income (net of actual cash ows for these items) or any other income/expense or adjustments not considered for the calculation of profit after tax, if deemed necessary by the Investment Manager, after the [Invit Closing Date].						2
ess: GST on interest received and earmarked for mitigating obligation subsequently						
dd/Less: Net Amount received from/paid to Hold Co. for discharge of any dues				-	-	
otal Adjustments (B)	(15.77)	458.12	(355.55)			
et Distributable Cash Flows (C)=(A+B) se of Opening Balance	159.52	628.19	(189.54) 5.15	442.35 787.72	703.09	1,554.22
et Paid to InviT	159.52		-		1,080,30	2,212.23
	139.32	628.19	5.15	787.72	1,080.30	2,212.23



Statement of Net Distributable Cash Flows (NDCFs) of Shrem InvIT

Profit after tax as per Statement of profit and loss/income and expenditure (standalone (A) Add: Depreciation and amortisation as per Statement of profit and loss/income and expenditure Add/less: Loss/gain on sale of infrastructure assets Add: Net proceeds (after applicable taxes) from sale of infrastructure assets adjusted for the following: • related debts settled or due to be settled from sale proceeds; • directly attributable transaction costs; • proceeds reinvested or planned to be reinvested as per Regulation 18(7)(a) of the InvIT Regulations Add: Net proceeds (after applicable taxes) from sale of infrastructure assets not distributed pursuant to an earlier plan to re-invest, if such proceeds are not intended to be invested subsequently. [Less: Capital expenditure, if any] Add/less: Any other item of non-cash expense / non cash income (net of actual cash flows for these items), including but not limited to • any decrease/increase in carrying amount of an asset or a liability recognised in the statement of profit and loss account on measurement of the asset or the liability at fair value;	233.38	Quarter ended 30th June, 2023 254.66 19.68	Quarter ended 30th September, 2022 243.97	Six Months ended 30th September, 2023 488.04	Six Months ended 30th September, 2022 494.61	78
Add: Depreciation and amortisation as per Statement of profit and loss/income and expenditure Add/less: Loss/gain on sale of infrastructure assets Add: Net proceeds (after applicable taxes) from sale of infrastructure assets adjusted for the following: - related debts settled or due to be settled from sale proceeds; - directly attributable transaction costs; - proceeds reinvested or planned to be reinvested as per Regulation 18(7)(a) of the Invit Regulations Add: Net proceeds (after applicable taxes) from sale of infrastructure assets not distributed pursuant to an earlier plan to re-invest, if such proceeds are not intended to be invested subsequently. [Less: Capital expenditure, if any] Add/less: Any other item of non-cash expense / non cash income (net of actual cash flows for these items), including but not limited to - any decrease/increase in carrying amount of an asset or a liability recognised in the statement of profit and loss account on measurement of the asset or the liability at fair	233.38			39.57	39.57	78
expenditure Add/less: Loss/gain on sale of infrastructure assets Add: Net proceeds (after applicable taxes) from sale of infrastructure assets adjusted for the following: • related debts settled or due to be settled from sale proceeds; • directly attributable transaction costs; • proceeds reinvested or planned to be reinvested as per Regulation 18(7)(a) of the InviT Regulation Add: Net proceeds (after applicable taxes) from sale of infrastructure assets not distributed pursuant to an earlier plan to re-invest, if such proceeds are not intended to be invested subsequently. [Less: Capital expenditure; if any] Add/less: Any other item of non-cash expense / non cash income (net of actual cash links for these items), including but not limited to • any decrease/increase in carrying amount of an asset or a liability recognised in the statement of profit and loss account on measurement of the asset or the liability at fair.	19.89			39.57	39.57	
Addi: Net proceeds (after applicable taxes) from sale of infrastructure assets adjusted for the following: * related debts settled or due to be settled from sale proceeds; • directly attributable transaction costs; • proceeds reinvested or planned to be reinvested as per Regulation 18(7)(a) of the InvIT Regulations Add: Net proceeds (after applicable taxes) from sale of infrastructure assets not distributed pursuant to an earlier plan to re-invest, if such proceeds are not intended to be invested subsequently. [Less: Capital expenditure, if any] Add/less: Any other item of non-cash expense / non cash income (net of actual cash flows for these items), including but not limited to • any decrease/increase in carrying amount of an asset or a liability recognised in the statement of profit and loss account on measurement of the asset or the liability at fair		19.68	19.89	:		78
The rollowing: - directly attributable transaction costs; - proceeds reinvested or planned to be reinvested as per Regulation 18(7)(a) of the Invit Regulations Add: Net proceeds (after applicable taxes) from sale of infrastructure assets not distributed pursuant to an earlier plan to re-invest, if such proceeds are not intended to be invested subsequently. [Less: Capital expenditure, if any] Add/less: Any other item of non-cash expense / non cash income (net of actual cash flows for these items), including but not limited to - any decrease/increase in carrying amount of an asset or a liability recognised in the statement of profit and loss account on measurement of the asset or the liability at fair	-			-		
 directly attributable transaction costs; proceeds reinvested or planned to be reinvested as per Regulation 18(7)(a) of the InviT Regulations Add: Net proceeds (after applicable taxes) from sale of infrastructure assets not distributed pursuant to an earlier plan to re-invest, if such proceeds are not intended to be invested subsequently. [Less: Capital expenditure, if any] Add/less: Any other item of non-cash expense / non cash income (net of actual cash flows for these items), including but not limited to any decrease/increase in carrying amount of an asset or a liability recognised in the statement of profit and loss account on measurement of the asset or the liability at fair. 				-		
 proceeds reinvested or planned to be reinvested as per Regulation 18(7)(a) of the InviT Regulations Add: Net proceeds (after applicable taxes) from sale of infrastructure assets not distributed pursuant to an earlier plan to re-invest, if such proceeds are not intended to be invested subsequently. [Less: Capital expenditure, if any] Add/less: Any other item of non-cash expense / non cash income (net of actual cash flows for these items), including but not limited to any decrease/increase in carrying amount of an asset or a liability recognised in the statement of profit and loss account on measurement of the asset or the liability at fair. 				-		
distributed pursuant to an earlier plan to re-invest, if such proceeds are not intended to be invested subsequently. [Less: Capital expenditure, if any] Add/less: Any other item of non-cash expense / non-cash income (net of actual cash flows for these items), including but not limited to any decrease/increase in carrying amount of an asset or a liability recognised in the statement of profit and loss account on measurement of the asset or the liability at fair.						
Add/less: Any other item of non-cash expense / non-cash income (net of actual cash flows for these items), including but not limited to any decrease/increase in carrying amount of an asset or a liability recognised in the statement of profit and loss account on measurement of the asset or the liability at fair.	-			- :	-	
nows for these items), including but not limited to any decrease/increase in carrying amount of an asset or a liability recognised in the statement of profit and loss account on measurement of the asset or the liability at fair.	-				*	
statement of profit and loss account on measurement of the asset of the liability at fair	-		L/			-
140-140		1				•
Less: Amount set aside for creation of incremental DSRA on financing of new acquisition in accordance with Regulation 18(4) of the inviT Regulations and investment policy				-		
deferred tax, lease rents etc.;				* *		
unwinding of interest cost on interest free loan or other debentures:						
portion reserve for major maintenance of InvIT assets which has not been accounted or in profit and loss statement;						-
reserve for debenture/ loan redemption (Excluding any reserve required by any law or sper lender's agreement)]				•		-
any amount to be kept aside as required by lenders	-					84
Excess Liquidity Reserve credited post keeping aside buffer as required by lenders						
Net amount kept aside/utilised for mitigating other obligations and contingencies		-+				
ess: Repayment of external debt (principal) / redeemable preference shares / ebentures, etc. [(Excluding refinancing) / net cash set aside to comply with DSRA equirement under loan agreements]	312.40	(298.29)	746,49	14.11	(45.06)	(21.29
dd/Less: Change in working capital excluding interest payable to Trust	(252.29)	416.91	(202 25)			-
dd: Interest on loans payable to Trust; dd: Change in Share Capital	11.62	1.59	(292.35)	164.62 13.21	241,61	620.86
dd: Net amount invested by the Trust in the project entity for service of debt or terest, through internal accruals to the extent allowed under the InVIT Regulations.			10.027	- 13.21	(0.01)	30.20
dd: Paid to the Trust for Interest and Contribution Expenses	53.15	3645				
ld: Other items of Cash Receipts not eligible to be credited in Statement of Profit &	33.13	74.13	86.04	127.28	158.76	261.42
ss: Other items of Cash Payments not eligible to be debited in Statement of Profit &					-	
Id/less: Any other item of non-cash expense / non-cash income (net of actual cash was for these items) or any other income/expense or adjustments not considered for e calculation of profit after tax, if deemed necessary by the Investment Manager, after e [InvIT Closing Date].					•	
ss: GST on Interest received and earmarked for mitigating obligation subsequently				-	-	
d/Less: Net Amount received from/paid to Hold Co. for discharge of any dues					-	
tal Adjustments (B)	144.77	21100				3
t Distributable Cash Flows (C)=(A+B)	378.15	214.02 468.68	560.05	358.79	394.87	970.10
e of Opening Balance t Paid to InvIT	370.13	468.68	804.02	846,83	889.47	1,897.58
and to myn	378.15	468.68	804.02	846.83	889.47	1,897.58



Statement of Net Distributable Cash Flows (NDCFs) of Shrem InvIT

Use of Opening Balance

Net Paid to invit

DBL Anandapuram Anakapalli Highways Private Limited (SPV) (In Lakhs) Quarter ended Six Months ended Quarter ended 30th Six Months ended 30th September, Quarter ended 30H Year ended 31st June, 2023 30th September, 30th September, September, 2022 2023 2023 March, 2023* 2022 Profit after tax as per Statement of profit and loss/income and expenditure (standalone) (108.91) Add: Depreciation and amortisation as per Statement of profit and loss/income and (65.98 (174.90) 275.08 expenditure Add/less: Loss/gain on sale of infrastructure assets

Add: Net proceeds [after applicable taxes] from sale of infrastructure assets adjusted for the following: related debts settled or due to be settled from sale proceeds; directly attributable transaction costs; proceeds reinvested or planned to be reinvested as per Regulation 18(7)(a) of the Invit Regulations Add: Net proceeds (after applicable taxes) from sale of infrastructure assets not distributed pursuant to an earlier plan to re-invest, if such proceeds are not intended to be invested subsequently. [Less: Capital expenditure, if any] Add/less: Any other item of non-cash expense / non cash income (net of actual cash flows for these items), including but not limited to any decrease/increase in carrying amount of an asset or a liability recognised in the statement of profit and loss account on measurement of the asset or the liability at fair Less: Amount set aside for creation of incremental DSRA on financing of new acquisiti in accordance with Regulation 18(4) of the InvIT Regulations and investment policy deferred tax, lease rents etc.; unwinding of interest cost on interest free loan or other debentures. portion reserve for major maintenance of InvIT assets which has not been accounted for in profit and loss statement; reserve for debenture/ loan redemption (Excluding any reserve required by any law or as per lender's agreement)] any amount to be kept aside as required by lenders
 Excess Liquidity Reserve credited post keeping aside buffer as required by lenders Net amount kept aside/utilised for mitigating other obligations and contingencies 598.42 Less: Repayment of external debt (principal) / redeemable preference shares / 586.69 (608.88) debentures, etc. ((Excluding refinancing) / net cash set aside to comply with DSRA requirement under loan agreements) Add/Less: Change in working capital excluding interest payable to Trust (4,638.87) 1,949.22 Add: Interest on loans payable to Trust; (2,689.65) (14,890.34) 3,694.36 1,703.49 Add: Change in Share Capital 5,397.85 5,232.52 Add: Net amount invested by the Trust in the project entity for service of debt or interest, through internal accruals to the extent allowed under the InvIT Regulations. 455.00 Add: Paid to the Trust for Interest and Contribution Expenses 3,815.00 587.99 4,570.01 Add: Other items of Cash Receipts not eligible to be credited in Statement of Profit & 5,158.00 986.65 Loss Less: Other items of Cash Payments not eligible to be debited in Statement of Profit & Add/less: Any other item of non-cash expense / non-cash income (net of actual cash flows for these items) or any other income/expense or adjustments not considered for the calculation of profit after tax, if deemed necessary by the investment Manager, after the [InviT Closing Date]. Less: GST on interest received and earmarked for mitigating obligation subsequently Add/Less: Net Amount received from/paid to Hold Co. for discharge of any dues Total Adjustments (B) 696,91 8,147.02 Net Distributable Cash Flows (C)=(A+B) 8,210.99 8,907.89



8,733.00

8,733.00

2,581.98

2,957.04

6,069.61

9,026.65

8,145.01

8,145.01

587.99

587.99

Statement of Net Distributable Cash Flows (NDCFs) of Shrem InvIT

DBL Bellary Byrapura Highways Private Limited (SPV)

						(in Lakhs)
Description Profit after tay or our Statement of the Control	Quarter ended 30th September, 2023	Quarter ended 30th June, 2023	Quarter ended 30th September, 2022	Six Months ended 30th September, 2023	Six Months ended 30th September, 2022	Year ended 31 March, 2023
Profit after tax as per Statement of profit and loss/income and expenditure (standalone) (A)						
Add: Depreciation and amortisation as per Statement of profit and loss/income and	68.82	479.06		547.88		
expenditure				347.08	•	1,883
Add/less: Loss/gain on sale of infrastructure assets	-					
Add: Net proceeds (after applicable taxes) from sale of infrastructure assets adjusted for					- :	
the following:						
 related debts settled or due to be settled from sale proceeds; 	*			4	-	
directly attributable transaction costs:						
 proceeds reinvested or planned to be reinvested as per Regulation 18(7)(a) of the InvIT Regulations 						
Add: Net proceeds (after applicable taxes) from sale of infrastructure assets not		223				
listributed pursuant to an earlier plan to re-invest, if such proceeds are not intended to						S-2
e invested subsequently.						
Less: Capital expenditure, if any]						
add/less: Any other item of non-cash expense / non cash income (net of actual cash lows for these items), including but not limited to						
any decrease/increase in carrying amount of an asset or a liability recognised in the	*				-	
determent of profit and loss account on measurement of the asset or the liability at fair alue;						-
ess: Amount set aside for creation of incremental DSRA on financing of new acquisition						-
actordance with Regulation 18(4) of the inviT Regulations and investment policy						
deferred tax, lease rents etc.;						
unwinding of interest cost on interest free loan or other debentures;						
portion reserve for major maintenance of InvIT assets which has not been accounted r in profit and loss statement;						-
reserve for debenture/ loan redemption (Excluding any reserve required by any law or per lender's agreement)			-			20
any amount to be kept aside as required by lenders				4		
Excess Liquidity Reserve credited post keeping aside buffer as required by lenders	-					
Net amount kept aside/utilised for mitigating other obligations and contingencies				-		
ss: Repayment of external debt (principal) / redeemable preference shares /	477.68	9.99		487.66		(E19.00
bentures, etc. [(Excluding refinancing) / net cash set aside to comply with DSRA quirement under loan agreements]						(518.99
d/Less: Change in working capital excluding interest payable to Trust	025.17					10.00
d: Interest on loans payable to Trust:	925.47 293.02	(2,601.23)		(1,675.76)		(0.00
d: Change in Share Capital	233.02	2,047.19		2,340.21		1,606.44
d: Net amount invested by the Trust in the project entity for service of debt or erest, through internal accruals to the extent allowed under the InvIT Regulations.				•	-	
d: Paid to the Trust for Interest and Contribution Expenses	+	65.00		65.00		
d: Other items of Cash Receipts not eligible to be credited in Statement of Profit &	3,034.35	11.53		3,045.89		1.550.00
Market and the second						1,650.09
s: Other items of Cash Payments not eligible to be debited in Statement of Profit &					-	
/less: Any other item of non-cash expense / non-cash income (net of actual cash						
vs for these items) of any other income/expanse or adjustments and		1				
calculation of profit after tax, if deemed necessary by the investment Manager, after [InvIT Closing Date].						
s: GST on Interest received and earmarked for mitigating obligation subsequently						
/Less: Net Amount received from/paid to Hold Co. for discharge of any dues						
d Adjustments (B)						311 M.S. W
Distributable Cash Flows (C)=(A+B)	4,730,53	(467.52)		4,263.01		8,135.59
of Opening Balance	4,799.35	11.54	-	4,810.89	-	(282.65)
						1,600.38
Paid to InvIT	4,799.35	11.54			-	3,392.70



Statement of Net Distributable Cash Flows (NDCFs) of Shrem InvIT

DBL Gorhar Khairatunda Highways Private Limited (SPV)

Description	Quarter ended 30th September, 2023	Quarter ended 30th June, 2023	Quarter ended 30th September, 2022	Six Months ended 30th September,	Six Months ended 30th September,	(In Lakhs) Year ended 31s March, 2023*
Profit after tax as per Statement of profit and loss/income and expenditure (standalone)				2023	2022	144(CI), 2023
lk)	52.76	040000				
Add: Depreciation and amortisation as per Statement of profit and loss/income and	62.26	179.80		242.06		1,809.4
expenditure Add/less: Loss/gain on sale of infrastructure assets	- 3				45	
Add: Net proceeds (after applicable taxes) from sale of infrastructure assets adjusted for	-				-	
the following:						
 related debts settled or due to be settled from sale proceeds; 						
directly attributable transaction costs:					¥	
 proceeds reinvested or planned to be reinvested as per Regulation 18(7)(a) of the InvIT Regulations 					•	
Add: Net proceeds (after applicable taxes) from sale of infrastructure assets not				4.		
distributed pursuant to an earlier plan to re-invest, if such proceeds are not intended to be invested subsequently.						
[Less: Capital expenditure, if any]						
Add/less: Any other item of non-cash expense / non cash income (net of actual cash	-				-5	
flows for these items), including but not limited to						
 any decrease/increase in carrying amount of an asset or a liability recognised in the statement of profit and loss account on measurement of the asset or the liability at fair value; 						(+)
Less: Amount set aside for creation of incremental DSRA on financing of new acquisition						
in accordance with Regulation 18(4) of the InvIT Regulations and investment policy						
deferred tax, lease rents etc.;						10
 unwinding of interest cost on interest free loan or other debentures; 						
portion reserve for major maintenance of inviT assets which has not been accounted				-		
or in profit and loss statement; reserve for debenture/ loan redemption (Excluding any reserve required by any law or						
is per lender's agreement)]						•
any amount to be kept aside as required by lenders	-					
Excess Liquidity Reserve credited post keeping aside buffer as required by lenders				-		
Net amount kept aside/utilised for mitigating other obligations and contingencies				•	•	
ess: Répayment of external debt (principal) / redeemable preference shares /	8.15	(10.87)		(2.72)	_	/F05.561
lebentures, etc. [[Excluding refinancing] / net cash set aside to comply with DSRA						(505.56)
equirement under loan agreements]	1				1	
dd/Less: Change in working capital excluding interest payable to Trust	(1.329.36)	457.54		-		
dd: Interest on loans payable to Trust; dd: Change in Share Capital	1,253.95	723.53		(871.82)		(11,784.92)
dd: Net amount invested by the Trust in the project entity for service of debt or				1,977.48		2,145.58
terest, through internal accruals to the extent allowed under the InvIT Regulations.						-
dd: Paid to the Trust for Interest and Contribution Expenses	5.00 566.30			5.00		
dd: Other items of Cash Receipts not eligible to be credited in Statement of Profit &	300.30	1,840.49		2,406.79		557.67
oss: Other items of Cash Payments not eligible to be debited in Statement of Profit &						
250						
dd/less: Any other item of non-cash expense / non-cash income (net of actual cash				348	98	17.1.25
ows for these items) or any other incomp/expanse or adjustments not analysis.						
e calculation of profit after tax, if deemed necessary by the Investment Manager, after e [InvIT Closing Date].						
ss: GST on Interest received and earmarked for mitigating obligation subsequently				14	-	
id/Less: Net Amount received from/paid to Hold Co. for discharge of any dues						
tal Adjustments (B)						0.0000000000000000000000000000000000000
t Distributable Cash Flows (C)=(A+B)	504.04	3,010.69		3,514.73		6,739.45 (2,847.78)
se of Opening Balance	566.30	3,190.49	-	3,756.79		(1,038.31)
t Paid to InvIT	566.30	3,190.49				3,825.98
		3,130.49	-	3,756.79		2,787.67



Statement of Net Distributable Cash Flows (NDCFs) of Shrem InvIT

DBL Sangli Borgaon Highways Private Limited (SPV)

						(in Lakhs)	
Description	Quarter ended 30th September, 2023	Quarter ended 30th June, 2023	Quarter ended 30th September, 2022	Six Months ended 30th September, 2023	Six Months ended 30th September, 2022	Year ended 31s March, 2023*	
Profit after tax as per Statement of profit and loss/income and expenditure (standalone) (A)							
Add: Depreciation and amortisation as per Statement of profit and loss/income and expenditure	222.32	909,80		1,132.12		2,650.6	
Add/less: Loss/gain on sale of infrastructure assets		-					
Add: Net proceeds (after applicable taxes) from sale of infrastructure assets adjusted for the following:	-			-			
 related debts settled or due to be settled from sale proceeds; 							
 directly attributable transaction costs; proceeds reinvested or planned to be reinvested as per Regulation 18(7)(a) of the InvIT Regulations 						÷	
Add: Net proceeds (after applicable taxes) from sale of infrastructure assets not distributed pursuant to an earlier plan to re-invest, if such proceeds are not intended to be invested subsequently.				-	-	*	
[Less: Capital expenditure, if any]							
Add/less: Any other item of non-cash expense / non cash income (net of actual cash flows for these items), including but not limited to					-	-	
 any decrease/increase in carrying amount of an asset or a liability recognised in the statement of profit and loss account on measurement of the asset or the liability at fair value; 				-	•	4 To 1 To	
Less: Amount set aside for creation of incremental DSRA on financing of new acquisition in accordance with Regulation 18(4) of the InvIT Regulations and investment policy					-		
deferred tax, lease rents etc.;							
unwinding of interest cost on interest free loan or other debentures;					-		
 portion reserve for major maintenance of InviT assets which has not been accounted for in profit and loss statement; 					-		
reserve for debenture/ loan redemption (Excluding any reserve required by any law or as per lender's agreement)]				-			
any amount to be kept aside as required by lenders						-	
Excess Equidity Reserve credited post keeping aside buffer as required by lenders					-	· ·	
Net amount kept aside/utilised for mitigating other obligations and contingencies		*****				•	
ess: Repayment of external debt (principal) / redeemable preference shares / lebentures, etc. [(Excluding refinancing) / net cash set aside to comply with DSRA equirement under loan agreements]	205.79	(200.57)		5.22	•	(510.46)	
dd/Less: Change in working capital excluding interest payable to Trust dd: Interest on loans payable to Trust;	(2,316.76)	(1,129.00)	_	10 445 771	-		
dd: Change in Share Capital	1,823.65	1,029.77		(3,445.77)		(18,485.48)	
dd: Net amount invested by the Trust in the project entity for service of debt or sterest, through internal accruals to the extent allowed under the InviT Regulations.	-				•	3,094.27	
dd: Pald to the Trust for Interest and Contribution Expenses	5.00	850.00		855.00		950.00	
dd: Other items of Cash Receipts not eligible to be credited in Statement of Profit &	772.05	2,776,97		3,549.03		840.09	
ess: Other items of Cash Payments not eligible to be debited in Statement of Profit &							
dd/less: Any other item of non-cash expense / non-cash income (net of actual cash ows for these items) or any other income/expense or adjustments not considered for e calculation of profit after tax, if deemed necessary by the investment Manager, after e [InVIT Closing Date].						-	
ss: GST on Interest received and earmarked for mitigating obligation subsequently						,	
ld/Less: Net Amount received from/paid to Hold Co. for discharge of any dues							
tal Adjustments (B)	489.74	222745			_	14,841.18	
et Distributable Cash Flows (C)=(A+B)	712.06	3,327.16 4,236.96	•	3,816.90		728.59	
se of Opening Balance t Paid to inviT	I F	1,00,30		4,949.02	•	3,379.25	
	712.05	4,236.96		4,949.02		380.84	



Statement of Net Distributable Cash Flows (NDCFs) of Shrem InvIT

DBL Bangalore Nidagatta Highways Private Limited (SPV)

	Outsides and ad	A STATE OF THE PARTY OF THE PAR	NO DECEMBER	Company of the last		(In Lakhs)	
Description	Quarter ended 30th September, 2023	Quarter ended 30th June, 2023	Quarter ended 30th September, 2022	Six Months ended 30th September, 2023	Six Months ended 30th September, 2022	Year ended 3 March, 2023	
Profit after tax as per Statement of profit and loss/income and expenditure (standalone) (A)							
Add: Depreciation and amortisation as per Statement of profit and loss/income and expenditure	1,704.82	981.72		2,686.54			
Add/less: Loss/gain on sale of infrastructure assets				1			
Add: Net proceeds (after applicable taxes) from sale of infrastructure assets adjusted for	-				•		
the following:					•		
related debts settled or due to be settled from sale proceeds;	-						
 directly attributable transaction costs; proceeds reinvested or planned to be reinvested as per Regulation 18(7)(a) of the InvIT 				-	-		
Regulations							
Add: Net proceeds (after applicable taxes) from sale of infrastructure assets not distributed pursuant to an earlier plan to re-invest, if such proceeds are not intended to be invested subsequently.				•	•	-	
[Less: Capital expenditure, if any]	-						
Add/loss: Any other item of non-cash expense / non cash income (net of actual cash flows for these items), including but not limited to					-		
				- 1			
 any decrease/increase in carrying amount of an asset or a liability recognised in the statement of profit and loss account on measurement of the asset or the liability at fair value; 				-	•		
Less: Amount set aside for creation of incremental DSRA on financing of new acquisition							
in accordance with Regulation 18(4) of the InvIT Regulations and investment policy							
deferred tax, lease rents etc.;							
unwinding of interest cost on interest free loan or other debentures;				-			
portion reserve for major maintenance of InviT assets which has not been accounted for in profit and loss statement;							
reserve for debenture/ loan redemption (Excluding any reserve required by any law or is per lender's agreement)]							
any amount to be kept aside as required by lenders							
Excess Liquidity Reserve credited post keeping aside buffer as required by lenders	-			•			
Net amount kept aside/utilised for mitigating other obligations and contingencies				-			
ess: Repayment of external debt (principal) / redeemable preference shares /	506.76	(455.54)		50.22			
ebentures, etc. [[Excluding refinancing] / net cash set aside to comply with DSRA equirement under loan agreements]						(107.6	
dd/Less: Change in working capital excluding interest payable to Trust	(8,669.56)						
dd: Interest on loans payable to Trust:	3,135.86	4,175.47 3,362.13		(4,494.09)		-	
dd: Change in Share Capital	-	3,562.13		5,497.99		20	
dd: Net amount invested by the Trust in the project entity for service of debt or terest, through internal accruals to the extent allowed under the InviT Regulations.							
dd: Paid to the Trust for Interest and Contribution Expenses	360.00	440.00		800.00		3540	
dd: Other items of Cash Receipts not eligible to be credited in Statement of Profit &	3,410.39	53.73		3,454.12		-	
oss Sess: Other items of Cash Payments not eligible to be debited in Statement of Profit &					74		
SS		1					
dd/less: Any other item of non-cash expense / non-cash income (net of actual cash				*			
ows for these items) or any other income/expense or adjustments not considered for		1					
e calculation of profit after tax, if deemed necessary by the Investment Manager, after e [InviT Closing Date].			-				
ss: GST on Interest received and earmarked for mitigating obligation subsequently							
d/Less: Net Amount received from/paid to Hold Co. for discharge of any dues	-						
tal Adjustments (B)				.	_		
t Distributable Cash Flows (C)=(A+B)	(1,256.55)	7,574.79		6,318.24	-	(107.65)	
e of Opening Balance	448.27	8,556.51		9,004.78		(107.65)	
t Paid to InviT	448.27	8,556.51		107.65		107.65	
				9,112.42			



Statement of Net Distributable Cash Flows (NDCFs) of Shrem InvIT

DBL Byrapura Challakere Highways Private Limited (SPV)

						(in Lakhs)	
Description	Quarter ended 30th September, 2023	Quarter ended 30th June, 2023	Quarter ended 30th September, 2022	Six Months ended 30th September, 2023	Six Months ended 30th September, 2022	Year ended 31 March, 2023*	
Profit after tax as per Statement of profit and loss/income and expenditure (standalone) (A)							
	(41.28)	565.48		1922			
Add: Depreciation and amortisation as per Statement of profit and loss/income and expenditure		332.70		524.20			
Add/less: Loss/gain on sale of infrastructure assets		-		888	84		
Add: Net proceeds (after applicable taxes) from sale of infrastructure assets adjusted for the following:	•			32/		-	
 related debts settled or due to be settled from sale proceeds; 	-				4.1		
directly attributable transaction costs; proceeds reinvected analysis and a selection costs;					2		
 proceeds reinvested or planned to be reinvested as per Regulation 18(7)(a) of the InvIT Regulations 					-		
Add: Net proceeds (after applicable taxes) from sale of infrastructure assets not distributed pursuant to an earlier plan to re-invest, if such proceeds are not intended to be invested subsequently.				-	•		
[Less: Capital expenditure, if any]	-					_	
Add/less: Any other item of non-cash expense / non cash income (net of actual cash flows for these items), including but not limited to					-		
any decrease/increase in carrying amount of an asset or a liability second of all and a second or a liability second or a liabi							
statement of profit and loss account on measurement of the asset or the liability at fair value;						•	
Less: Amount set aside for creation of incremental DSRA on financing of new acquisition in accordance with Regulation 18(4) of the InviT Regulations and investment policy				-	-	- 2	
deferred tax, lease rents etc.;						- 2	
 unwinding of interest cost on interest free loan or other debentures; 				-			
portion reserve for major maintenance of InvIT assets which has not been accounted for in profit and loss statement;				-	•	· ·	
 reserve for debenture/ loan redemption (Excluding any reserve required by any law or as per lender's agreement)) 				-			
any amount to be kept aside as required by lenders						-	
 Excess Liquidity Reserve credited post keeping aside buffer as required by lenders 					-		
Net amount kept aside/utilised for mitigating other obligations and contingencies						•	
Less: Repayment of external debt (principal) / redeemable preference shares / debentures, etc. [(Excluding refinancing) / net cash set aside to comply with DSRA equirement under loan agreements]	7.12	480.22		487.34		(801.87)	
Add/Less: Change in working capital excluding interest payable to Trust	(663.71)	1,581.77		2			
Add: Interest on loans payable to Trust;	507.86	42.06		918.07			
dd: Change in Share Capital dd: Net amount invested by the Trust in the project entity for service of debt or				649.92	:+		
nterest, through internal accruals to the extent allowed under the inviT Regulations.							
dd: Paid to the Trust for Interest and Contribution Expenses	90.00			90.00		40.00	
dd: Other items of Cash Receipts not eligible to be credited in Statement of Profit & oss	0.26	670.35		670.51	17		
ess: Other items of Cash Payments not eligible to be debited in Statement of Profit &	-						
dd/less: Any other item of non-cash expense / non-cash income (not of actual each							
ows for these items) or any other income/expense or adjustments not considered for ne calculation of profit after tax, if deemed necessary by the investment Manager, after ne [InVIT Closing Date].							
ess: GST on Interest received and earmarked for mitigating obligation subsequently							
dd/Less: Net Amount received from/paid to Hold Co. for discharge of any dues	*			•			
otal Adjustments (B)				-			
et Distributable Cash Flows (C)=(A+B)	0.26	2,774.40	•	2,815.94		(801.87)	
se of Opening Balance	0.26	3,339.87		3,340.14	-	(801.87)	
et Paid to InVIT	0.26	3,339.87		1,701.87	-	1,701.87	
			-	5,042.00	14	900.00	



Statement of Net Distributable Cash Flows (NDCFs) of Shrem InvIT

DBL Chandikhole Bhadrak Highways Private Limited (SPV)

Description	Quarter ended 30th September, 2023	Quarter ended 30th June, 2023	Quarter ended 30th September, 2022	Six Months ended 30th September,	Six Months ended 30th September,	(in Lakhs) Year ended 31 March, 2023*
Profit after tax as per Statement of profit and foss/income and expenditure (standalone) (A)				2023	2022	Mai. 61, 2023
	127.03	884.30				
Add: Depreciation and amortisation as per Statement of profit and loss/income and expenditure				1,011.33		
Add/less: Loss/gain on sale of infrastructure assets					•	
Add: Net proceeds (after applicable taxes) from sale of infrastructure assets adjusted for	*					
the following:						
related debts settled or due to be settled from sale proceeds; directly attributable transaction costs;				•		
proceeds reinvested or planned to be reinvested as per Regulation 18(7)(a) of the InvIT Regulations				-	:	- :
Add: Net proceeds (after applicable taxes) from sale of infrastructure assets not distributed pursuant to an earlier plan to re-invest, if such proceeds are not intended to be invested subsequently.				-		-
[Less: Capital expenditure, if any]						
Add/less: Any other item of non-cash expense / non cash income (net of actual cash flows for these items), including but not limited to					•	
 any decrease/increase in carrying amount of an asset or a liability recognised in the statement of profit and loss account on measurement of the asset or the liability at fair value; 				-		
Less: Amount set aside for creation of incremental DSRA on financing of new acquisition in accordance with Regulation 18(4) of the InvIT Regulations and investment policy						-
deferred tax, lease rents etc.;				-	2	×
 unwinding of interest cost on interest free loan or other debentures; portion reserve for major maintenance of InvIT assets which has not been accounted 					•	
for in profit and loss statement;						•
reserve for debenture/ loan redemption (Excluding any reserve required by any law or is per lender's agreement)]					-	
any amount to be kept aside as required by lenders						
Excess Liquidity Reserve credited post keeping aside buffer as required by lenders						
Net amount kept aside/utilised for mitigating other obligations and contingencies					-	12
ess: Repayment of external debt (principal) / redeemable preference shares / ebentures, etc. {(Excluding refinancing) / net cash set aside to comply with DSRA equirement under loan agreements]	36.56	770.80		807.36		(813.10)
dd/Less: Change in working capital excluding interest payable to Trust	1,267.50	(4,084.12)				-
dd: Interest on loans payable to Trust; dd: Change in Share Capital	678.92	2,429.02		(2,816.62) 3,107.94	:-	
dd: Net amount invested by the Trust in the project entity for service of debt or terest, through internal accruals to the extent allowed under the inviT Regulations.				3,207.54	-	•
dd: Paid to the Trust for Interest and Contribution Expenses	4,077.98	11.01		- 1		
dd: Other items of Cash Receipts not eligible to be credited in Statement of Profit &		22,01		4,088.99	-	· ·
rss. Other items of Cash Payments not eligible to be debited in Statement of Profit &						
Id/less: Any other item of non-cash expense / non-cash income (net of actual cash was for these items) or any other income/expense or adjustments not considered for				-	-	
e calculation or profit after tax, if deemed necessary by the Investment Manager, after e (InVT Closing Date).						
ss: GST on Interest received and earmarked for mitigating obligation subsequently						-
d/Less: Net Amount received from/paid to Hold Co. for discharge of any dues				-		
tal Adjustments (B)	6,060.95	(972.20)		340		
t Distributable Cash Flows (C)=(A+B)	6,187.98	(873.29) 11.02		5,187.66	-	(813.10)
e of Opening Balance t Paid to InvIT		-4.02	-	6,199.00 6,013.10		(813.10)
	6,187.98	11.02		0,020.10	- //	6,013.10



Statement of Net Distributable Cash Flows (NDCFs) of Shrem InvIT

DBL Rewa Sidhi Highways Private Limited (SPV)

						(In Lakhs)	
Description	Quarter ended 30th September, 2023	Quarter ended 30th June, 2023	Quarter ended 30th September, 2022	Six Months ended 30th September, 2023	Six Months ended 30th September, 2022	Vear ended 31s March, 2023*	
Profit after tax as per Statement of profit and loss/income and expenditure (standalone)							
Add: Depreciation and amortisation as per Statement of profit and loss/income and expenditure	1,067.30	847.22		1,914.52	-		
Add/less: Loss/gain on sale of infrastructure assets		en en					
Add: Net proceeds (after applicable taxes) from sale of infrastructure assets adjusted for				- :			
the following;							
 related debts settled or due to be settled from sale proceeds; 	-				300		
 directly attributable transaction costs; proceeds reinvested or planned to be reinvested as per Regulation 18(7)(a) of the InvIT 				-		-	
regulations		1					
Add: Net proceeds (after applicable taxes) from sale of infrastructure assets not distributed pursuant to an earlier plan to re-invest, if such proceeds are not intended to be invested subsequently.		11		•			
[Less: Capital expenditure, if any]							
Add/less: Any other item of non-cash expense / non cash income (net of actual cash flows for these items), including but not limited to	-			-		-	
any decrease/increase in carrying amount of an asset or a liability recognised in the				-	1		
statement of profit and loss account on measurement of the asset or the liability at fair value;						-	
Less: Amount set aside for creation of incremental DSRA on financing of new acquisition in accordance with Regulation 18(4) of the InviT Regulations and investment policy							
deferred tax, lease rents etc.;					20.3		
unwinding of interest cost on interest free loan or other debentures;			-	-			
portion reserve for major maintenance of InvIT assets which has not been accounted for in profit and loss statement;					•	•	
reserve for debenture/ loan redemption (Excluding any reserve required by any law or as per lender's agreement)]							
any amount to be kept aside as required by lenders	-			28			
Excess Liquidity Reserve credited post keeping aside buffer as required by lenders	-			•			
Net amount kept aside/utilised for mitigating other obligations and contingencies		-					
ess: Repayment of external debt (principal) / redeemable preference shares /	(8.28)	12.39		4.11		220000000	
recentures, etc. [(Excluding refinancing) / net cash set aside to comply with DSRA equirement under loan agreements]				7.11		(12.89)	
add/Less: Change in working capital excluding interest payable to Trust	(2,966.03)	1,844.98		72(
dd: Interest on Ioans payable to Trust; dd: Change in Share Capital	1,737.01	945.74		(1,121.06) 2,682.75	•	[5,200.00]	
dd: Net amount invested by the Trust in the project entity for service of date				2,002.73		<u>:</u>	
tterest, through internal accruals to the extent allowed under the InvIT Regulations.							
dd: Paid to the Trust for Interest and Contribution Expenses	170.00 610.50	558.87		170.00	- R	5,200.00	
dd: Other items of Cash Receipts not eligible to be credited in Statement of Profit &	515.50	338.87		1,169.37		4	
ess: Other items of Cash Payments not eligible to be debited in Statement of Profit &		-		-	•		
dd/less: Any other item of non-cash expense / non-cash income (net of actual cash				-		3	
ows for these items) or any other income/expense or adjustments not considered for e calculation of profit after tax, if deemed necessary by the investment Manager, after e [InVIT Closing Date].							
ss: GST on Interest received and earmarked for mitigating obligation subsequently				(#C)			
ld/Less: Net Amount received from/paid to Hold Co. for discharge of any dues	-			•			
tal Adjustments (B)	(456.80)	3,361.98		-	- 1		
et Distributable Cash Flows (C)=(A+B) se of Opening Balance	610.49	4,209.20		2,905.17		(12.89)	
t Paid to InvIT				4,819.69		(12.89) 12.89	
	610.49	4,209.20					



Statement of Net Distributable Cash Flows (NDCFs) of Shrem InvIT Shrem Roadways Private Limited (Subsidiary)

	Market State					(in Lakhs)
Description	Quarter ended 30th September, 2023	Quarter ended 30th June, 2023	Quarter ended 30th September, 2022	Six Months ended 30th September, 2023	Six Months ended 30th September, 2022	Year ended 31s March, 2023*
Profit after tax as per Statement of profit and loss/income and expenditure (standalone) (A)	(0.63)	(3.44)	-			
Add: Depreciation and amortisation as per Statement of profit and loss/income and expenditure	(0.03)	(5.44)	(73.95)	(4.07)	(71.51)	(75.9
Add/less: Loss/gain on sale of infrastructure assets	0.34	0.34	0.45	0.68	0.92	
Add: Net proceeds (after applicable taxes) from sale of infrastructure assets adjusted for the following:			,		-	1.7
related debts settled or due to be settled from sale proceeds; directly attributable transaction costs;	•		-			
proceeds reinvested or planned to be reinvested as per Regulation 18(7)(a) of the InvIT Regulations					÷	
Add: Net proceeds (after applicable taxes) from sale of infrastructure assets not distributed pursuant to an earlier plan to re-invest, if such proceeds are not intended to be invested subsequently.			-	-		•
[Less: Capital expenditure, if any]	120	100				
Add/less: Any other item of non-cash expense / non cash income (net of actual cash flows for these items), including but not limited to			- :	-		
 any decrease/increase in carrying amount of an asset or a liability recognised in the statement of profit and loss account on measurement of the asset or the liability at fair value; 				-	-	•
Less: Amount set aside for creation of incremental DSRA on financing of new acquisition in accordance with Regulation 18(4) of the InvIT Regulations and investment policy			-		•	
deferred tax, lease rents etc.;				- 2	-	-
 unwinding of interest cost on interest free loan or other debentures; 						
 portion reserve for major maintenance of InvIT assets which has not been accounted for in profit and loss statement; 			•		-	-
 reserve for debenture/ loan redemption (Excluding any reserve required by any law or as per lender's agreement)] 			-			
any amount to be kept aside as required by lenders Excess Liquidity Reserve credited post keeping aside buffer as required by lenders				•	•	
Net amount kept aside/utilised for mitigating other obligations and contingencies	-		-	-		
.ess: Repayment of external debt (principal) / redeemable preference shares /	2.07	2.63	653.16	4.70	666.17	666.82
debentures, etc. [(Excluding refinancing) / net cash set aside to comply with DSRA equirement under loan agreements]				1		
Add/Less: Change in working capital excluding interest payable to Trust Add: Interest on loans payable to Trust;	(1.78)	0.47	(589.67)	(1.30)	(595.49)	
Add: Change in Share Capital			- 1	11.50)	(595.49)	57.52
idd: Net amount invested by the Trust in the project entity for service of debt or interest, through internal accruals to the extent allowed under the InviT Regulations.						
add: Paid to the Trust for Interest and Contribution Expenses	0.27	0.03	0.06		40	
dd: Other items of Cash Receipts not eligible to be credited in Statement of Profit & oss		7.03	0.00	0.30	0.17	0.35
ess: Other items of Cash Payments not eligible to be debited in Statement of Profit & oss					-	
dd/less: Any other item of non-cash expense / non-cash income (net of actual cash ows for these items) or any other income/expense or adjustments not considered for ne calculation of profit after tax, if deemed necessary by the Investment Manager, after ne [INVIT Closing Date].			-	•	•	-
ess: GST on Interest received and earmarked for mitigating obligation subsequently			-			
dd/Less: Net Amount received from/paid to Hold Co. for discharge of any dues						
otal Adjustments (B)	0.90	2.12			2	
et Distributable Cash Flows (C)=(A+B)	0.90	3.47 0.03	74.00	4.37	71.78	726.41
se of Opening Balance et Paid to InviT			0.06	0.30	0.26	650.45
	0.27	0.03	0.06	0.30	0.26	650.45



Statement of Net Distributable Cash Flows (NDCFs) of SPVs under Shrem InvIT for the period from 01.07.2023 to 30.09.2023

<u>Statement of Net Distributable Cash Flows (NDCFs) of Shrem InvIT</u> Shrem Tollways Private Limited (Subsidiary)

						(In Lakhs)
Description Description	Quarter ended 30th September, 2023	Quarter ended 30th June, 2023	Quarter ended 30th September, 2022	Six Months ended 30th September, 2023	Six Months ended 30th September, 2022	Year ended 31: March, 2023*
Profit after tax as per Statement of profit and loss/income and expenditure (standalone) [A]	90000					
Add: Depreciation and amortisation as per Statement of profit and loss/income and expenditure	0.08	(8.69)	(1.59)	(8.62)	(2.38)	(2
Add/less: Loss/gain on sale of infrastructure assets					22	
Add: Net proceeds (after applicable taxes) from sale of infrastructure assets adjusted for the following:			•			-
related debts settled or due to be settled from sale proceeds;				-		
directly attributable transaction costs; proceeds reinvested or planned to be reinvested as per Regulation 18(7)(a) of the InvIT Regulations						
Add: Net proceeds (after applicable taxes) from sale of infrastructure assets not distributed pursuant to an earlier plan to re-invest, if such proceeds are not intended to be invested subsequently.				-	-	
[Less: Capital expenditure, if any]						
Add/less: Any other item of non-cash expense / non cash income (net of actual cash flows for these items), including but not limited to				•	•	2
 any decrease/increase in carrying amount of an asset or a liability recognised in the statement of profit and loss account on measurement of the asset or the liability at fair value; 				-		
Less: Amount set aside for creation of incremental DSRA on financing of new acquisition in accordance with Regulation 18(4) of the InvIT Regulations and investment policy			- :			
deferred tax, lease rents etc.;						
unwinding of interest cost on interest free loan or other debentures;						
portion reserve for major maintenance of InviT assets which has not been accounted for in profit and loss statement;			-	•	•	
 reserve for debenture/ loan redemption (Excluding any reserve required by any law or as per lender's agreement) 					-	
any amount to be kept aside as required by lenders			2			
Excess Liquidity Reserve credited post keeping aside buffer as required by lenders			•	-	-	
Net amount kept aside/utilised for mitigating other obligations and contingencies	2		•		- 4	
ess: Repayment of external debt (principal) / redeemable preference shares / lebentures, etc. [(Excluding refinancing) / net cash set aside to comply with DSRA equirement under loan agreements]	1.13	10.50	0.70	11.63	0.59	36.36
dd/Less: Change in working capital excluding interest payable to Trust	(1.21)	(1.79)	0.89			
dd: Interest on loans payable to Trust; dd: Change in Share Capital		(4.75)	0.89	(3.00)	1.79	(33.97)
dd: Net amount invested by the Trust in the project entity for service of debt or iterest, through internal accruals to the extent allowed under the InvIT Regulations.	-			· ·		
dd: Paid to the Trust for Interest and Contribution Expenses	0.03	0.03				
dd: Other items of Cash Receipts not eligible to be credited in Statement of Profit &				0.05		0.09
ess: Other items of Cash Payments not eligible to be debited in Statement of Profit &						
dd/less: Any other item of non-cash expense / non-cash income (net of actual cash lows for these items) or any other income/expense or adjustments not considered for e calculation of profit after tax, if deemed necessary by the Investment Manager, after e [InvIT Closing Date].						•
ss: GST on Interest received and earmarked for mitigating obligation subsequently						32
Id/Less: Net Amount received from/pald to Hold Co. for discharge of any dues		-	-	-	-	
tal Adjustments (B)				-	8	
t Distributable Cash Flows (C)=(A+B)	(0.05)	8.73	1.59	8.68	2.38	2.48
se of Opening Balance	0.03	0.03	0.00	0.07	0.00	0.10
t Paid to InvIT	0.03	0.03	0.00	0.07		
				0.07	0.00	0.10



Statement of Net Distributable Cash Flows (NDCFs) of SPVs under Shrem InviT for the period from 01.07.2023 to 30.09.2023

Statement of Net Distributable Cash Flows (NDCFs) of Shrem InvIT Shrem Infraventure Private Limited (Subsidiary)

						(In Lakhs)	
Description	Quarter ended 30th September, 2023	Quarter ended 30th June, 2023	Quarter ended 30th September, 2022	Six Months ended 30th September, 2023	Six Months ended 30th September, 2022	Year ended 31s March, 2023*	
Profit after tax as per Statement of profit and loss/income and expenditure (standalone) (A)							
Add: Depreciation and amortisation as per Statement of profit and loss/income and expenditure	(0.16)	(1.44)	(12.04)	(1.60)	(15,19)	(26.)	
Add/less: Loss/gain on sale of infrastructure assets	0.20	0.40	0.55	0.59			
Add: Net proceeds (after applicable taxes) from sale of infrastructure assets adjusted for the following:	-				1.10	2.1	
related debts settled or due to be settled from sale proceeds;			2				
 directly attributable transaction costs; proceeds reinvested or planned to be reinvested as per Regulation 18(7)(a) of the InvIT 							
Regulations						-	
Add: Net proceeds (after applicable taxes) from sale of infrastructure assets not distributed pursuant to an earlier plan to re-invest, if such proceeds are not intended to be invested subsequently.			*		-		
[Less: Capital expenditure, if any]						28	
Add/less: Any other item of non-cash expense / non cash income (net of actual cash flows for these items), including but not limited to	-					20	
 any decrease/increase in carrying amount of an asset or a liability recognised in the statement of profit and loss account on measurement of the asset or the liability at fair value; 	•						
Less: Amount set aside for creation of incremental DSRA on financing of new acquisition in accordance with Regulation 18(4) of the InvIT Regulations and investment policy							
deferred tax, lease rents etc.;			2.7			14	
unwinding of interest cost on interest free loan or other debentures;				-	-		
portion reserve for major maintenance of InvIT assets which has not been accounted for in profit and loss statement;					•		
reserve for debenture/ loan redemption (Excluding any reserve required by any law or as per lender's agreement)]							
any amount to be kept aside as required by lenders				100	ie i		
Excess Liquidity Reserve credited post keeping aside buffer as required by lenders		-	-				
Net amount kept aside/utilised for mitigating other obligations and contingencies		1000	•		-	-	
ess: Repayment of external debt (principal) / redeemable preference shares /	2.20	(0.38)	5.43	1.82	(11.51)	(4.37)	
epentures, etc. [[Excluding refinancing) / net cash set aside to comply with DSRA equirement under loan agreements]							
dd/Less: Change in working capital excluding interest payable to Trust dd: Interest on loans payable to Trust;	(2.24)	1.42	6.05	(0.82)		(y≠)	
dd: Change in Share Capital	-		0.00	(0.82)	25.51	29.04	
dd: Net amount invested by the Trust in the project entity for service of debt or sterest, through internal accruals to the extent allowed under the InviT Regulations.				-	-		
dd: Paid to the Trust for Interest and Contribution Expenses	0.34	0.03	-		-		
dd: Other items of Cash Receipts not eligible to be credited in Statement of Profit &		0.03	•	0.37		0.05	
rss: Other items of Cash Payments not eligible to be debited in Statement of Profit &					-		
ad/less: Any other item of non-cash expense / non-cash income (net of actual cash was for these items) or any other income/expense or adjustments not considered for evaluation of ports of the second seco					-	-	
e calculation of profit after tax, if deemed necessary by the investment Manager, after e [InviT Closing Date].							
ss: GST on Interest received and earmarked for mitigating obligation subsequently						L	
d/Less: Net Amount received from/paid to Hold Co. for discharge of any dues	-						
tal Adjustments (B)	0.50	1.47	12.04		2		
t Distributable Cash Flows (C)=(A+B)	0.34	0.03	0.00	0.37	0.00	26.91	
t Paid to InviT	0.34				0.00	0.06	
	V.54	0,03	0.00	0.37	0.00	0.06	



Statement of Net Distributable Cash Flows (NDCFs) of SPVs under Shrem InvIT for the period from 01.07.2023 to 30.09.2023

Statement of Net Distributable Cash Flows (NDCFs) of Shrem InviT

DBL Nidagatta Mysore Highways Private Limited (SPV)	Thomas and					(In Lakhs)
Description	Quarter ended 30th September, 2023	Quarter ended 30th June, 2023	Quarter ended 30th September, 2022	Six Months ended 30th September, 2023	Six Months ended 30th September, 2022	Year ended 31s March, 2023*
Profit after tax as per Statement of profit and loss/income and expenditure (standalone) (A)	3,033.67					
Add: Depreciation and amortisation as per Statement of profit and loss/income and expenditure	3,033.67			3,033.57		
Add/less: Loss/gain on sale of infrastructure assets	-					
Add: Net proceeds (after applicable taxes) from sale of infrastructure assets adjusted for the following:				2	-	
related debts settled or due to be settled from sale proceeds; directly attributable transaction costs;	*			-		
 proceeds reinvested or planned to be reinvested as per Regulation 18(7)(a) of the InvIT Regulations 				-		:
Add: Net proceeds (after applicable taxes) from sale of infrastructure assets not distributed pursuant to an earlier plan to re-invest, if such proceeds are not intended to be invested subsequently.				-		
[Less: Capital expenditure, if any]						5.
Add/less: Any other item of non-cash expense / non cash income (net of actual cash flows for these items), including but not limited to				-		
 any decrease/increase in carrying amount of an asset or a liability recognised in the statement of profit and loss account on measurement of the asset or the liability at fair value; 	•				-	
Less: Amount set aside for creation of incremental DSRA on financing of new acquisition in accordance with Regulation 18(4) of the InviT Regulations and investment policy	-				-	<u> </u>
deferred tax, lease rents etc.;						
unwinding of interest cost on interest free loan or other debentures.					-	-
 portion reserve for major maintenance of InviT assets which has not been accounted. 						
for in profit and loss statement; reserve for debenture/ loan redemption (Excluding any reserve required by any law or	-					- 29
as per lender's agreement)]		1	11.00			
any amount to be kept aside as required by lenders						
Excess Liquidity Reserve credited post keeping aside buffer as required by lenders				•		
Net amount kept aside/utilised for mitigating other obligations and contingencies						•
Less: Repayment of external debt (principal) / redeemable preference shares /	(393.46)			(393.46)	100	
debentures, etc. [(Excluding refinancing) / net cash set a side to comply with DSRA requirement under loan agreements]						
Add/Less: Change in working capital excluding interest payable to Trust	3,393.18				-	
Add: Interest on loans payable to Trust:	1,217.73			3,393.18		
Add: Change in Share Capital	-			1,217.73		
Add: Net amount invested by the Trust in the project entity for service of debt or interest, through internal accruals to the extent allowed under the inviT Regulations.						
Add: Paid to the Trust for Interest and Contribution Expenses	1,500.07			-		
Add: Other items of Cash Receipts not eligible to be credited in Statement of Profit & .oss	1,300.07			1,500.07		
ess: Other items of Cash Payments not eligible to be debited in Statement of Profit &	-					-
dd/less: Any other item of non-cash expense / non-cash income (net of actual cash lows for these items) or any other income/expense or adjustments not considered for					-	
ne calculation of profit after fax, if deemed necessary by the Investment Manager, after he [InvIT Closing Date].						
ess: GST on Interest received and earmarked for mitigating obligation subsequently				•	4	
dd/Less: Net Amount received from/paid to Hold Co. for discharge of any dues	-					
otal Adjustments (B)	5,717.53			• 1		
et Distributable Cash Flows (C)=(A+B)	8,751.20			5,717.53		
Ise of Opening Balance et Paid to InvIT	348.88		-	8,751.20 348.88		
	9,100.08			9,100.08	-	
				-7-30/00	-	



Annexure B BRIEF DETAILS OF ALL THE ASSETS OF THE INVIT, PROJECT-WISE:

C	Dolovont	Douticulous of the Ducient (or non	Long	Ctata
Sr. No.	Relevant Project SPV	Particulars of the Project (as per the Concession Agreements)	Lane Kilometer (in km) *	State
1.	DBL Lucknow Sultanpur Highways Limited ("DLSHL")	Augmenting the existing road from 11.500 kilometer to 134.700 kilometer to 134.700 kilometer (approximately 127.425 kilometer) on the Lucknow-Sultanpur section of National Highway number 56 (new National Highway number 731) by four-laning thereof on design, build, operate and transfer (hybrid annuity) basis.	666.77	Uttar Pradesh
2.	DBL Kalmath Zarap Highways Limited ("DKZHL")	Augmenting the existing road from kilometer 406.030 to kilometer 450.170 (43.905 kilometer) on the Kalmath-Zarap section of National Highway number 17 (new National Highway number 66) by four-laning on design, build, operate and transfer (hybrid annuity) basis.	267.40	Maharashtra
3.	DBL Yavatmal Wardha Highways Private Limited ("DYWHPL")	Augment the existing road from kilometer 400.575 to kilometer 465.500 of Yavatmal-Wardha section of National Highway number 361 by four-laning on design, build, operate and transfer (hybrid annuity) basis.	370.55	Maharashtra
4.	DBL Tuljapur Ausa Highways Limited ("DTAHL")	Augmenting the existing road from kilometer 0.000 to kilometer 55.835 (existing chainage: kilometer 416.000 to kilometer 470.000) (approximately 67.428 kilometer) on the Tuljapur-Ausa (including Tuljapur bypass) section of National Highway number 361 by four-laning on design, build, operate and transfer (hybrid annuity) basis.	376.96	Maharashtra
5.	DBL Wardha Butibori Highways Private Limited ("DWBHPL")	Augmenting the existing road from kilometer 28.800 to kilometer 85.374 (approximately 59.374 kilometer) on the Wardha-Butibori section of National Highway number 361 by four-laning on design, build, operate and transfer (hybrid annuity) basis.	351.93	Maharashtra
6.	DBL Mahagaon Yavatmal	Augmenting the existing road from kilometer 320.580 to kilometer 400.575 (approximately 80.195	450.42	Maharashtra

	Highways	kilometer) on the Mahagaon to		
	Private	,		
	Limited	Highway number 361 by four-laning		
	("DMYHPL")	thereof on design, build, operate and		
		transfer (hybrid annuity) basis.		
7.	DBL	Augmenting the existing road from	107.04	Madhya
	Ashoknagar	bypass junction of Ashoknagar		Pradesh
	Vidisha	(kilometer 0/10) to Bangla Chauraha		
	Tollways	(kilometer 35.68) (approximately		
	Private	35.68 kilometer), on the section of		
	Limited	major district road by two-laning on		
	("DAVTPL")	build, operate and transfer (toll plus		
	,	annuity) basis.		
8.	DBL Betul	Augmenting the existing road from	372.30	Madhya
	Sarni Tollways	kilometer 0.00 (Kamani Gate Betul)	3,2,30	Pradesh
	Limited	to kilometer 124.10 (approximately		Tracesii
	("DBSTL")	124.10 kilometer) on the section of		
	(DDSTL)	State Highway number 43 by two-		
		laning on design, build, finance,		
		operate and transfer (toll plus		
		*		
0	DDI II-4-	annuity) basis.	102.20	M - 11
9.	DBL Hata-	Augmenting the existing road from	193.20	Madhya
	Dargawon	kilometer 0.00 (Damoh naka in Ilatta		Pradesh
	Tollways	town) to kilometer 64.40 (at		
	Limited	Dargawan Tiraha) (approximately		
	("DHDTL")	64.40 kilometer), section of the State		
		Highway number 48, by		
		intermediate-laning on build, operate		
		and transfer (toll plus annuity) basis.		
10.	DBL Silwani	Augmenting the existing road from	228.00	Madhya
	Sultanganj	kilometer 0.00 to kilometer 75.995		Pradesh
	Tollways	(approximately 76.00 kilometer) on		
	Limited	the Silwani-Sultanganj-		
	("DBL	Jaisinghnagar-Sagar Road section of		
	Silwani")	State Highway number 15 by		
		intermediate-laning / two-laning on		
		design, build, finance, operate and		
		transfer (toll plus annuity) basis.	<u> </u>	
11.	DBL Sitamau	Augment the existing road from	104.91	Madhya
	Suwasara	kilometer 0/00 to kilometer 34/000		Pradesh
	Tollways	(approximately 34.97 kilometer) on		
	Limited	the Sitamau-Basai-Suwasara section		
	("DSSTL")	of major district road by two-laning		
		on design, build, finance, operate and		
		transfer (toll plus annuity) basis.		
12.	DBL Mundi-	Augmenting the existing road from	202.89	Madhya
12.	Sanawad	kilometer 0.00 (at Mundi) to		Pradesh
	Tollways	kilometer 64.400 (at Sanawad town)		_ 1
	Limited	(approximately 67.63 kilometer) on		
	("DMSTL")	the Mundi-Punasa-Sulgaon- Sanawad		
		and mandi i dilasa buigabii-baliawau	1	

	section of the major district road by two-laning on design, build, finance, operate and transfer (toll plus annuity) basis.		
13. DBL Uchera- Nagod Tollways Limited ("DUNTL")	Augmenting the existing road from kilometer 32.00 (near Nagod National Highway number 75) to kilometer 87.00 (near Uttar Pradesh Border) including 1.70 kilometer Nagod bypass (approximately 55.60 kilometer) on the section of State Highway number 56 by two-laning on design, build, finance, operate and transfer (toll plus annuity) basis.	166.80	Madhya Pradesh
14. DBL Sardarpur Badnawar Tollways Limited ("DSBTL")	Augmenting the existing road from kilometer 0/00 to kilometer 43/300 (approximately 43.00 kilometer) on the Sardarpur-Badnawar Road section of State Highway number 34 by two-laning on design, build, finance, operate and transfer (toll plus annuity) basis	129.00	Madhya Pradesh
15. DBL Patan Rehli Tollways Limited ("DPRTL")	Augmenting the existing road from kilometer 31/10 of State Highway number 15 Rehli-Gorjhamar-Patan Chok and cross the junction of kilometer 113/00 of Rehli Gourjhamar State Highway number 15 including bypass of Rehli which is about 4.4 kilometer and terminated at kilometer 38/10 (approximately 86.60 kilometer) on the section of State Highway number 15 by two-laning on design, build, finance, operate and transfer (toll plus annuity) basis.	259.80	Madhya Pradesh
16. DBL Tikamgarh- Nowgaon Tollways Limited ("DTNTL")	Augmenting the existing road from Y-junction in kilometer 10/8 at Tikamgarh-Malehra road (State Highway number 10) to kilometer 107 of Jhansi-Nowgaon (National Highway number 76) (approximately 76.40 kilometer), the section of major district road by two-laning on build, operate and transfer (toll plus annuity) basis	229.20	Madhya Pradesh
17. DBL Nadiad Modasa Tollways Limited ("DNMTL")	Improving the section Nadiad-Madhudha-Kathial-Kapadwanj-Bayad-Modasa from kilometer 0.60 to kilometer 109.00 on State Highway number 59 by strengthening and	325.20	Gujarat

			1	
		widening to two-laning on design,		
		build, finance, operate and transfer		
		(annuity) basis.		
18.	DBL	Augmenting the existing three major	196.20	Madhya
	Bankhalafata-	district roads under package-I		Pradesh
	Dogawa	comprising (i) Bankhalafata-		
	Tollways	Dogawa-via-Borawa-Savardevala		
	Limited	(23.67 kilometer); (ii) Punasa-Mundi-		
	("DBDTL")	Singhaji (thermal power plant) and		
		Singhaji bridge approach road (13.30		
		kilometer); and (iii) Beed-Mundi-		
		Devala-Khutala-Attoot-NVDA		
		(28.43 kilometer) (total length of		
		65.40 kilometer) by intermediate-		
		laning / two-laning on design, build,		
		finance, operate and transfer		
		(annuity) basis.		
19.	DBL Jaora-	Augmenting the existing four major	263.31	Madhya
17.	Sailana	district roads under package-IV	203.31	Pradesh
	Tollways	comprising (i) Jaora-Piplodha-		_ 1440011
	Limited	Jalandharkheda and Piploda-Sailana		
	("DJSTL")	(42.27 kilometer); (ii) Raipururiya-		
	(DOSTE)	Petlabad-Bamniya (18.18 kilometer);		
		(iii) Jawad-Khoh (21.07 kilometer);		
		and (iv) Soyat-Pidawa (6.25		
		kilometer) (total length of 87.77		
		kilometer) by intermediate-laning /		
		two-laning on design, build, finance,		
		operate and transfer (annuity) basis.		
20	DBL	Augmenting the existing State	153.63	Karnataka
20.	Mundargi	Highway from Mundargi-Hadagali-	155.05	ixariiataka
	Harapanahalli	Harapanahalli (approximate length		
	Tollways	51.21 kilometer) on design, build,		
	Limited	finance, operate, maintain and		
	("DMHTPL")	transfer (annuity) basis.		
21	DBL Hassan	Augmenting the existing State	221.07	Karnataka
۷1.	Periyapatna	Highway from Hassan-	221.07	ixamaana
	Tollways	Ramanathapura-Periyapatna		
	Limited	(approximate length of 73.69		
	("DHPTL")	kilometer) on design, build, finance,		
	(DIII IL)	operate, maintain and transfer		
		(annuity) basis.		
22	DBL	Augmenting the existing State	167.07	Karnataka
	Hirekerur	Highway from Hirekerur-Ranibennur	107.07	ixamaaka
	Ranibennur	(approximate length 55.69		
	Tollways	kilometers) on design, build, finance,		
	Private	operate, maintain and transfer		
	Limited	(annuity) basis.		
	("DHRTPL")	(amulty) basis.		
	(DIIKITL)		l	

23.	Jalpa Devi	Augmenting the existing road	506.70	Madhya
	Tollways	National Highway number 3 from		Pradesh
	Limited	kilometer 332.100 to kilometer		
	(" JDTL ")	426.100 (approximately 93.500		
		kilometer) on the Guna-Biaora		
		section of National Highway number		
		3 by four-laning on design, build,		
		finance, operate and transfer (toll)		
		basis.		
24.	Suryavanshi	Reconstruction, strengthening,	132.00	Madhya
	Infrastructure	widening and rehabilitation of		Pradesh
	Private	Mandsaur-Sitamau section from		
	Limited	existing kilometer stone 18 and ends		
	("Suryavanshi	at the existing kilometer stone 62 at		
	Infra")	Chambal River (Rajasthan border)		
	<i>)</i>	(total 44 kilometer) on State Highway		
		number 14 section, and its operation		
		and maintenance, on build, operate		
		and transfer basis.		
25.	DBL	Augmenting the existing road from	542.14	Andhra
	Anandapuram	kilometer 681.000 to kilometer		Pradesh
	Anakapalli	731.780 (approximately 50.78		1100001
	Highways	kilometer) of Anandpuram-		
	Private	Pendurthi-Anakapalli section of NH-		
	Limited	5 (New NH-16) by Six-laning on		
	("DAAHPL")	design, build, operate and transfer		
		(hybrid annuity) basis.		
26.	DBL Bellary	Augmenting the existing road from	293.91	Karnataka
	Byrapura	Km 253.600 to km 308.550		
	Highways	(approximately 54.95 km) of Bellary		
	Private	to Byrapura Section of NH-150A by		
	Limited	Four Laning on design, build, operate		
	("DBBHPL")	and transfer (hybrid annuity) basis.		
27.	DBL Byrapura	Augmenting the existing road from	297.71	Karnataka
	Challakere	Km 308.550 to Km 358.500		
	Highways	(approximately 49.95 km) of		
	Private	Byrapura to Challakere Section of		
	Limited	NH-150A by Four Laning on design,		
	("DBCHPL")	build, operate and transfer (hybrid		
	,	annuity) basis.		
28.	DBL Gorhar	Augmenting the existing road from	329.37	Jharkhand
	Khairatunda	Km 320.810 to Km 360.300		
	Highways	(approximately 39.49 km) of Gorhar		
	Private	to Khairtunda Section of NH-2 by Six		
	Limited	Laning on design, build, operate and		
	("DGKHPL")	transfer (hybrid annuity) basis.		
29.	DBL Sangli	Augmenting the existing road from	284.59	Maharashtra
	Borgaon	Km . 182.195 to Km 219.956		
	Highways	(approximately 41.44 km) of Sangli		
	Limited.	to Solapur (PKG-I) Section of NH-		

	("DSBHL")	166 by Four Laning on design, build, operate and transfer (hybrid annuity)		
		basis.		
30.	DBL	Augmenting the existing road from	616.44	Karnataka
	Bangalore	Km 18.000 to Km. 74.200		
	Nidagatta	(approximately 56.20 km) of		
	Highways	Bangalore Nidagatta Section of NH-		
	Private	275 by Six Laning on design, build,		
	Limited	operate and transfer (hybrid annuity)		
	("DBNHPL")	basis.		
31.	DBL	Augmenting the existing road from	669.06	Karnataka
	Nidagatta	Km 74.200 to Km. 135.304		
	Mysore	(approximately 61.10 km) of		
	Highways	Nidagatta Mysore Section of NH-275		
	Private	by Six Laning on design, build,		
	Limited	operate and transfer (hybrid annuity)		
	("DNMHPL")	basis.		
32.	DBL	Augmenting the existing road from	710.98	Orissa
	Chandikhole	Km. 62.000 to Km 135.500		
	Bhadrak	(approximately 74.50 km) of		
	Highways	Chandikhole to Bhadrak Section of		
	Limited	NH-5 (New NH-16) by Six Laning		
	("DCBHL")	on design, build, operate and transfer		
		(hybrid annuity) basis.		
33.	DBL Rewa	Construction of road tunnel, viadauct	83.78	Madhya
	Sidhi	and Churhat Bypass of Rewa Sidhi		Pradesh
	Highways	Section of NH-75E from Km 33.200		
	Private	to Km 55.400 (approximately		
	Limited	15.35km) on design, build, operate		
	("DRSHPL")	and transfer (hybrid annuity) basis.		

^{*}The calculation of lane kilometres is done as per the circular of MoRTH (Ref. No.341/PS/Secretary/RTH/2018) dated March 1, 2018 ("MoRTH Measurement Circular"). As per the MoRTH Measurement Circular, the linear measurement of the project highway has been dispensed with.).

<u>DETAILS OF PROJECT-WISE REVENUE AND EXPENDITURE AND EBIDTA DURING THE YEAR FROM THE UNDERLYING PROJECTS:</u>

The Projects are divided into four types, based on form of revenue being generated by a project i.e. (i) hybrid annuity; (ii) toll; (iii) annuity; and (iv) annuity plus toll: Revenue figures are based on actual cashflow for the whole year.

HAM & NHAI Toll (JDTL)

(Amt in Lakhs)

Particular s	Lucknow Sultanpur	Kalmath Zarap	Mahagaon Yavatmal	Tuljapu r Ausa	Wardha Butibori	Yavatmal Wardha
Net	10,161.12	5,287.42	6,021.70	4,426.59	5,471.23	5,512.48
Annuity	ŕ		,	,	ŕ	,
Income						
Toll	-	-	-	-	-	-
Income						
Other	81.92	12.21	38.44	31.83	30.47	21.26
Income						
Total	10,243.03	5,299.63	6,060.14	4,458.42	5,501.69	5,533.74
Income						
(A)						
O&M	929.00	600.00	749.00	587.00	606.80	979.28
Exp*						
Other	250.78	152.72	176.03	155.29	183.69	199.70
Expenses						
Total	1,179.78	752.72	925.03	742.29	790.49	1,178.98
Expenses						
(B)						
EBITDA	9,063.25	4,546.91	5,135.11	3,716.13	4,711.21	4,354.76
(A)-(B)						

^{*} Payment of DLP deposit during O&M moratorium under HAM Projects.

(Amt in Lakhs)

Particulars	Jalpa Devi	Anandapuram Anakapalli	Bellary Byrapura	Gorhar Khairatunda	Sangli Borgaon
Net Annuity	-	11,455.08	5,111.48	4,337.49	6,583.50
Income					
Toll Income	8,461.36	-	-	-	-
Other Income	43.53	10.10	9.51	17.47	17.46717
Total Income (A)	8,504.88	11,465.18	5,120.99	4,354.96	6,600.96
O&M Exp	271.20	2,530.09	1,004.42	1,054.16	2,076.50
Other Expenses	652.88	136.57	49.97	18.92	62.05
Total Expenses	924.08	2,666.67	1,054.39	1,073.08	2,138.55
(B)					
EBITDA (A)-(B)	7,580.80	8,798.52	4,066.60	3,281.88	4,462.42

Particulars	Bangalore Nidagatta	Byrapura Challakere	Rewa Sidhi	Chandhikole Bhadrak
Net Annuity	9,908.37	4,039.90	5,756.63	7,763.15
Income				
Toll Income	-	-	-	-
Other Income	11,173.59	2,485.58	4,649.52	6,063.16
Total Income (A)	21,081.97	6,525.48	10,406.15	13,826.31
O&M Exp	4,097.37	610.17	415.32	1,041.92
Other Expenses	326.46	305.49	289.13	711.17
Total Expenses	4,423.83	915.66	704.45	1,753.10
(B)				
EBITDA (A)-(B)	16,658.14	5,609.82	9,701.70	12,073.21

a. State Assets: (Annuity Plus Toll & State Toll)

(Amt in Lakhs)

Particulars	Ashoknagar	Hata	Mundi	Patan	Sardarpur	Silwani
Net Annuity	504.00	702.00	828.00	1,764.00	471.00	949.00
Income						
Toll Income	117.34	138.83	355.44	211.09	132.02	236.11
Other Income	9.42	10.57	12.21	12.67	4.00	4.26
Total Income (A)	630.76	851.40	1,195.65	1,987.76	607.02	1,189.37
O&M Exp	50.56	105.27	96.62	144.22	53.15	99.88
Other Expenses	19.30	34.87	17.03	60.55	9.50	80.95
Total Expenses	69.86	140.14	113.65	204.78	62.65	180.83
(B)						
EBITDA (A)-(B)	560.90	711.26	1,082.00	1,782.98	544.37	1,008.54

^{*}Please note all the projects are completed and no work is on going in the project.

(Amt in Lakhs)

Particulars	Sitamau	Tikamgarh	Uchera	Suryavanshi	Betul
Net Annuity Income	369.00	891.00	846.00	-	1,548.00
Toll Income	210.58	312.30	285.56	400.07	525.10
Other Income	4.68	19.48	7.11	2.12	15.98
Total Income (A)	584.26	1,222.78	1,138.67	402.20	2,089.08
O&M Exp	41.79	122.28	83.10	74.14	203.45
Other Expenses	36.37	16.91	24.16	14.63	35.86
Total Expenses (B)	78.15	139.19	107.26	88.77	239.31
EBITDA (A)-(B)	506.11	1,083.59	1,031.41	313.43	1,849.78

^{*}Please note all the projects are completed and no work is on going in the project.

b. State Assets: (Annuity)

(Amt in Lakhs)

Particulars	Hassan	Hirekerur	Nadiad	Mundargi	Jaora	Bankhlafata
Net Annuity Income	2,628.00	1,962.00	1,746.00	1,773.00	1,206.00	990.00
Toll Income	-	-	-	-	-	-
Other Income	12.45	4.04	10.67	3.99	13.00	12.18
Total Income (A)	2,640.45	1,966.04	1,756.67	1,776.99	1,219.00	1,002.18
O&M Exp	284.46	200.27	176.55	181.12	135.66	93.18
Other Expenses	81.28	70.89	36.74	55.50	23.88	13.11
Total Expenses (B)	365.74	271.16	213.30	236.62	159.54	106.29
EBITDA (A)-(B)	2,274.71	1,694.88	1,543.38	1,540.37	1,059.46	895.89

^{*}Please note all the projects are completed and no work is ongoing in the project.

Prepared for: Shrem InvIT ("the Trust")

Shrem Financial Private Limited ("the Investment Manager")

Valuation as per SEBI (Infrastructure Investment Trusts) Regulations, 2014 as amended

Fair Enterprise Valuation

Valuation Date: 30th June 2023

Mr. S Sundararaman, Registered Valuer, IBBI Registration No - IBBI/RV/06/2018/10238

S. SUNDARARAMAN

Registered Valuer Registration No - IBBI/RV/06/2018/10238

> RV/SSR/R/2024/14 Date:14th August 2023

Shrem InvIT

(acting through Axis Trustee Services Limited (in its capacity as "the Trustee" of the Trust) 1101, Viraj Towers, Junction off Andheri Kurla Road, W.E. Highway, Near Landmark Building, Andheri (E), Mumbai 400 069.

Shrem Financial Private Limited

(acting as the Investment Manager to Shrem InvIT) 1101, Viraj Towers,
Junction off Andheri Kurla Road,
W.E. Highway, Near Landmark Building,
Andheri (E), Mumbai 400 069.

Sub: Valuation as per SEBI (Infrastructure Investment Trusts) Regulations, 2014, as amended ("the SEBI InvIT Regulations")

Dear Sir(s)/Madam(s),

I, Mr. S. Sundararaman ("Registered Valuer" or "RV" or "I" or "My" or "Me") bearing IBBI registration number IBBI/RV/06/2018/10238, have been appointed vide letter dated 31st July 2023 as an independent valuer, as defined as per Regulation 2(zzf) of the SEBI InvIT Regulations, by Shrem Financial Private Limited ("SFPL" or "the Investment Manager") acting as the Investment Manager for Shrem InvIT ("the Trust" or "Shrem InvIT"), an infrastructure investment trust, registered with the Securities Exchange Board of India ("SEBI") with effect from 4th February 2021, bearing registration number IN/InvIT/20-21/0017 and Axis Trustee Services Limited ("the Trustee") acting on behalf of the Trust for the purpose of the financial valuation of the special purpose vehicles and the associates (defined hereinafter below) as per the requirements of the Securities and Exchange Board of India (Infrastructure Investment Trusts) Regulations, 2014, as amended ("SEBI InvIT Regulations").

The Trust operates and maintains the following special purpose vehicles:

Sr. No.	Name of the SPV	Term	Term	Group
	NHAI Hybrid Annuity Model Assets			
1	DBL Lucknow Sultanpur Highways Limited	DLSHL		
2	DBL Kalmath Zaraph Highways Limited	DKZHL		
3	DBL Yavatmal Wardha Highways Private Limited	DYWHPL		
4	DBL Tuljapur Ausa Highways Limited	DTAHL		
5	DBL Wardha Butibori Highways Private Limited	DWBHPL	NHAI/ MoRTH	Annuity
6	DBL Mahagaon Yavatmal Highways Private Limited	DMYHPL	HAM SPVs	SPVs
7	DBL Gorhar Khairatunda Highways Private Limited	DGKHL	TIAM OF VS	
8	DBL Anandapuram Anakapalli Highways Private Limited	DAAHL		
9	DBL Bellary Byrapura Highways Private Limited	DBBHL		
10	DBL Sangli Borgaon Highways Private Limited	DSBHL		
11	DBL Byrapura Challakere Highways Private Limited	DBCHL		
	State Annuity and Toll Model			
12	DBL Ashoknagar – Vidisha Tollways Limited	DAVTL	Ctoto ATM	
13	DBL Betul – Sarni Tollways Limited	DBSTL	State ATM SPVs	
14	DBL Hata – Dargawon Tollways Limited	DHDTL	OF VS	
15	DBL Silwani – Sultanganj Tollways Limited	DSSTL		

Mr. S Sundararaman, Registered Valuer

Registered Valuer Registration No - IBBI/RV/06/2018/10238

5B, "A" Block, 5th Floor, Mena Kampala Arcade, New #18 & 20, Thiagaraya Road, T.Nagar, Chennai – 600 017, India

Telephone No.: +91 44 2815 4192

S. SUNDARARAMAN

Registered Valuer

Registration No - IBBI/RV/06/2018/10238

16	DBL Sitamau – Suwasara Tollways Limited	Sitamau		
17	DBL Mundi – Sanawad Tollways Limited	DMSTL		
18	DBL Uchera – Nagod Tollways Limited	DUNTL		
19	DBL Sardarpur Badnawar Tollways Limited	DSBTL		
20	DBL Patan Rehli Tollways Limited	DPRTL		
21	DBL Tikamgarh – Nowgaon Tollways Limited	DTNTL		A
	State Annuity Model			Annuity SPVs
22	DBL Nadiad Modasa Tollways Limited	DNMTL		3F V S
23	DBL Bankhlafata – Dogawa Tollways Limited	DBDTL	04-4- 434	
24	DBL Jaora – Sailana Tollways Limited	DJSTL	State AM SPVs	
25	DBL Mundargi Harapanahalli Tollways Limited	DMHTL	SF VS	
26	DBL Hassan Periyapatna Tollways Limited	DHPTL		
27	DBL Hirekerur Ranibennur Tollways Limited	DHRTL		
	Toll Model			
28	Jalpa Devi Tollways Limited	JDTL	NHAI Toll	Toll
29	Suryavanshi Infrastructure Private Limited	SUIPL	State Toll	SPVs

(Herein after all the 29 companies mentioned above are together referred to as "the SPVs")

The Trust operates and maintains the following associates:

Sr. No.	Name of the Associates	Term
	NHAI Hybrid Annuity Model Assets	
1	DBL Chandikhole Bhadrak Highways Private Limited*	DCBHL
2	DBL Rewa Sidhi Highways Private Limited*	DRSHL
3	DBL Bangalore Nidagatta Highways Private Limited*	DBNHL

(Herein after all the 3 companies mentioned above are together referred to as "**the Associate**" where 49% stake is held by the InvIT)

These SPVs and Associates were acquired by the Trust and are to be valued as per Regulation 21(4) contained in the Chapter V of the SEBI InvIT Regulations.

I have relied on explanations and information provided by the Investment Manager. Although, I have reviewed such data for consistency, those are not independently investigated or otherwise verified. My team and I have no present or planned future interest in the Trust, the SPVs, the Associates or the Investment Manager except to the extent of this appointment as an independent valuer and the fee for this Valuation Report ("Report") which is not contingent upon the values reported herein. The valuation analysis should not be construed as investment advice, specifically, I do not express any opinion on the suitability or otherwise of entering into any financial or other transaction with the Trust.

I am enclosing the Report providing opinion on the fair enterprise value of the SPVs and the Associates on a going concern basis as at 30th June 2023 ("Valuation Date"). Enterprise Value ("EV") is described as the total value of the equity in a business plus the value of its debt and debt related liabilities, minus any cash or cash equivalents to meet those liabilities. The attached Report details the valuation methodologies used, calculations performed and the conclusion reached with respect to this valuation.

The analysis must be considered as a whole. Selecting portions of any analysis or the factors that are considered in this Report, without considering all factors and analysis together could create a misleading view of the process underlying the valuation conclusions. The preparation of a valuation is a complex process and is not necessarily susceptible to partial analysis or summary description. Any attempt to do so could lead to undue emphasis on any particular factor or analysis.

The information provided to me by the Investment Manager in relation to the SPVs/ Associates included but not limited to historical financial statements, forecasts/projections, other statements and

S. SUNDARARAMAN

Registered Valuer Registration No - IBBI/RV/06/2018/10238

assumptions about future matters like forward-looking financial information prepared by the Investment Manager. The forecasts and projections as supplied to me are based upon assumptions about events and circumstances which are yet to occur.

I have not tested individual assumptions or attempted to substantiate the veracity or integrity of such assumptions in relation to the forward-looking financial information, however, I have made sufficient enquiry to satisfy myself that such information has been prepared on a reasonable basis.

Notwithstanding anything above, I cannot provide any assurance that the forward looking financial information will be representative of the results which will actually be achieved during the cash flow forecast period.

The valuation provided by RV and the valuation conclusion are included herein and the Report complies with the SEBI InvIT Regulations and guidelines, circular or notification issued by the Securities and Exchange Board of India ("SEBI") thereunder.

Please note that all comments in the Report must be read in conjunction with the caveats to the Report, which are contained in Section 10 of this Report. This letter, the Report and the summary of valuation included herein can be provided to Trust's advisors and may be made available for the inspection to the public and with the SEBI, the stock exchanges and any other regulatory and supervisory authority, as may be required.

RV draws your attention to the limitation of liability clauses in Section 10 of this Report including the clause on Limitation and Uncertainty in Valuation.

This letter should be read in conjunction with the attached Report.

Yours faithfully,

SWAMINATHAN Digitally signed by SWAMINATHAN SUNDARARAMAN SUNDARARAMAN Date: 2023.08.1415:13:42 +05'30'

S. Sundararaman

Registered Valuer

IBBI Registration No.: IBBI/RV/06/2018/10238 Asset Class: Securities or Financial Assets

Place: Chennai

UDIN: 23028423BGYWHQ4806

Contents

Section	Particulars	Page No.
1	Executive Summary	8
2	Procedures adopted for current valuation exercise	17
3	Overview of the InvIT, the SPVs and the Associates	18
4	Overview of the Industry	84
5	Valuation Methodology and Approach	93
6	Valuation of the SPVs and Associates	97
7	Valuation Conclusion	105
8	Additional procedures for compliance with InvIT Regulations	109
9	Sources of Information	113
10	Exclusion & Limitations	114
	Appendices	
11	Appendix 1: Valuation of SPVs and Associates as on 30th June 2023	118
12	Appendix 2: Weighted Average Cost of Capital of the SPVs and the Associate	143
13	Appendix 3: Summary of Approvals and Licenses	148
14	Appendix 4: Summary of Ongoing Arbitrations and Litigations	187

Definition, abbreviation & glossary of terms

Abbreviations	Meaning
AM	Annuity Model
ATM	Annuity & Toll Model
BOT	Build, Operate and Transfer
Capex	Capital Expenditure
CCIL	Clearing Corporation of India Limited
CCM	Comparable Companies Multiples
COD	Commercial Operation Date
Cr	Crores
CTM	Comparable Transactions Multiples
DAAHL	DBL Anandapuram Anakapalli Highways Private Limited
DAVTL	DBL Ashoknagar - Vidisha Tollways Limited
DBBHL	DBL Bellary Byrapura Highways Private Limited
DBCHL	DBL Byrapura Challakere Highways Private Limited
DBDTL	DBL Bankhlafata - Dogawa Tollways Limited
DBFOT	Design, Build, Finance, Operate and Transfer
DBL	Dilip Buildcon Limited
DBNHL	DBL Bangalore Nidagatta Highways Private Limited
DBSTL	DBL Betul - Sarni Tollways Limited
DCF	Discounted Cash Flow
DCBHL	DBL Chandikhole Bhadrak Highways Private Limited
DGKHL	DBL Gorhar Khairatunda Highways Private Limited
DHDTL	DBL Hata - Dargawon Tollways Limited
DHPTL	DBL Hassan Periyapatna Tollways Limited
DHRTL	DBL Hirekerur Ranibennur Tollways Limited
DJSTL	DBL Jaora - Sailana Tollways Limited
DKZHL	DBL Kalmath Zaraph Highways Limited
DLSHL	DBL Lucknow Sultanpur Highways Limited
DMHTL	DBL Mundargi Harapanahalli Tollways Limited
DMSTL	DBL Mundi - Sanawad Tollways Limited
DMYHL	DBL Mahagaon Yavatmal Highways Private Limited
DNMTL	DBL Nadiad Modasa Tollways Limited
DPRTL	DBL Patan Rehli Tollways Limited
DRSHL	DBL Rewa Sidhi Highways Private Limited
DSBHL	DBL Sangli Borgaon Highways Private Limited
DSBTL	DBL Sardarpur Badnawar Tollways Limited
DSSTL	DBL Silwani - Sultanganj Tollways Limited
DTAHL	DBL Tuljapur Ausa Highways Limited
DTNTL	DBL Tikamgarh - Nowgaon Tollways Limited
DUNTL	DBL Uchera - Nagod Tollways Limited
DWBHL	DBL Wardha Butibori Highways Private Limited
DYWHL	DBL Yavatmal Wardha Highways Private Limited
EBITDA	Earnings Before Interest, Taxes, Depreciation and Amortization
ERP	Equity Risk Premium

Definition, abbreviation & glossary of terms

Abbreviations	Meaning
ETC	Electronic Toll Collection
EV	Enterprise Value
FCFF	Free Cash Flow to the Firm
FDI	Foreign Direct Investment
FY	Financial Year Ended 31st March
GQ	Golden Quadrilateral
GSRDC	Gujarat State Road Development Corporation Limited
HAM	Hybrid Annuity Model
Ind AS	Indian Accounting Standards
INR	Indian Rupees
Investment Manager/SFPL	Shrem Financial Private Limited
IVS	ICAI Valuation Standards 2018
JDTL	Jalpa Devi Tollways Limited
Kms	Kilometres
KRDC	Karnataka Road Development Corporation Limited
MoRTH	Ministry of Road Transport and Highways
MMR	Major Maintenance and Repairs
MPRDC	Madhya Pradesh Road Development Corporation Limited
Mn	Million
NAV	Net Asset Value
NCA	Net Current Assets Excluding Cash and Bank Balances
NH	National Highway
NHAI	National Highways Authority of India
NHDP	National Highways Development Project
NS-EW	North- South and East-West Corridors
O&M	Operation & Maintenance
PCU	Passenger Car Unit
PPP	Public Private Partnership
RFID	Radio Frequency Identification
RV	Registered Valuer
SEBI	Securities and Exchange Board of India
SEBI InvIT Regulations	SEBI (Infrastructure Investment Trusts) Regulations, 2014, as amended
SH	State Highway
SIPL	Shrem Infraventure Private Limited
Sitamau	DBL Sitamau- Suwasara Tollways Limited
the Sponsor	Shrem Infra Structure Private Limited
SRPL	Shrem Roadways Private Limited
STPL	Shrem Tollways Private Limited
SUIPL	Suryavanshi Infrastructure Private Limited
SPV	Special Purpose Vehicle
the Trustee	Axis Trustee Services Limited

1. Executive Summary

1.1. Background

- 1.1.1. Shrem InvIT ("the **Trust**" or "**InvIT**") was established on 31st December 2020 as an irrevocable trust pursuant to the trust deed under the provisions of the Indian Trusts Act, 1882. The Trust is registered as an Indian infrastructure investment trust with the Securities and Exchange Board of India ("**SEBI**") with effect from 4th February 2021, bearing registration number IN/InvIT/20-21/0017, pursuant to the SEBI (Infrastructure Investment Trusts) Regulations, 2014, as amended from time to time ("the **SEBI InvIT Regulations**").
- 1.1.2. The InvIT has been mainly formed to invest in infrastructure assets primarily being in the road sector in India. All of the Fund's road projects are implemented and held through special purpose vehicles and associates. The InvIT currently involved in owning, operating and maintaining a portfolio of 32 road projects in the Indian states of Maharashtra, Gujarat, Madhya Pradesh, Andhra Pradesh, Jharkhand, Odisha, Karnataka and Uttar Pradesh pursuant to the concessions granted by the National Highways Authority of India ("NHAI"), Ministry of Road Transport and Highway Government of India, Government of State of Gujarat, Madhya Pradesh Road Development Corporation of India and Karnataka Road Development Corporation Limited of India. The units issued by the Trust are listed on the National Stock Exchange of India Limited ("NSE") since 22nd September 2021.
- 1.1.3. Unitholding of the Trust as on 30th June 2023 is as under:

Sr. No.	Particulars	No. of Units	%
1	Sponsor & Sponsor Group	36,99,41,381	66.50%
2	Non-institutional investors	18,61,83,336	33.50%
	Total	55,61,24,717	100.00%

Source: NSE

The Sponsor

1.1.4. Shrem Infra Structure Private Limited ("**the Sponsor**") is a part of the Shrem group. The Shrem group was founded in 2010 by Nitan Chhatwal, and has diverse investment management experience in real estate, hospitality, health care, telecommunication and infrastructure sectors.

Shareholding of the Sponsor as on 30th June 2023 is as under:

Sr. No.	Particulars	No. of Shares	%
1	Chhatwal Group Trust	7,50,00,000	93.75%
2	Shrem Impex Private Limited	50,00,000	6.25%
	Total	8,00,00,000	100.00%

Source: Investment Manager

Investment Manager

- 1.1.5. Shrem Financial Private Limited ("SFPL" or "the Investment Manager") has been appointed as the Investment Manager to the Trust by the Trustee and will be responsible to carry out the duties of such person as mentioned under the SEBI InvIT Regulations.
- 1.1.6. Shareholding of the Investment Manager as on 30th June 2023 is as under:

Sr. No.	Particulars	No. of Shares	%
1	Mr. Nitan Chhatwal	5,000	0.05%
2	Mr. Hitesh Chhatwal	5,000	0.05%
3	Chhatwal Group Trust (Nitan Chhatwal Trustee Beneficial Owner)	99,90,000	99.90%
	Total	1,00,00,000	100.00%

Source: Investment Manager

1.1.7. Financial Assets to be Valued

Enterprise Value ("EV") is described as the total value of the equity in a business plus the value of its debt and debt related liabilities, minus any cash or cash equivalents to meet those liabilities. The financial assets under consideration are valued at Enterprise Value.

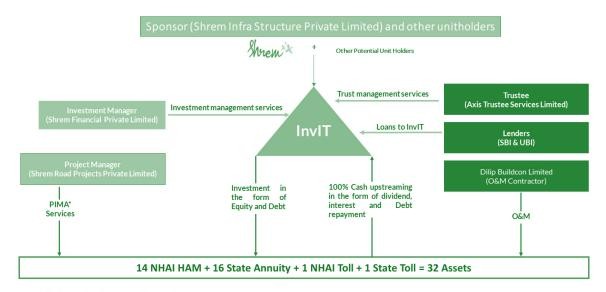
	cial assets under consideration are valued at Enterprise value.
Sr. No.	Name of the SPV
	NHAI Hybrid Annuity Model Assets ("NHAI HAM SPVs")
1	DBL Lucknow Sultanpur Highways Limited
2	DBL Kalmath Zaraph Highways Limited
3	DBL Yavatmal Wardha Highways Private Limited
4	DBL Tuljapur Ausa Highways Limited
5	DBL Wardha Butibori Highways Private Limited
6	DBL Mahagaon Yavatmal Highways Private Limited
7	DBL Gorhar Khairatunda Highways Private Limited
8	DBL Bellary Byrapura Highways Private Limited
9	DBL Anandapuram Anakapalli Highways Private Limited
10	DBL Sangli Borgaon Highways Private Limited
11	DBL Byrapura Challakere Highways Private Limited
	State Annuity and Toll Model ("State ATM SPVs")
12	DBL Ashoknagar – Vidisha Tollways Limited
13	DBL Betul – Sarni Tollways Limited
14	DBL Hata – Dargawon Tollways Limited
15	DBL Silwani – Sultanganj Tollways Limited
16	DBL Sitamau- Suwasara Tollways Limited
17	DBL Mundi – Sanawad Tollways Limited
18	DBL Uchera – Nagod Tollways Limited
19	DBL Sardarpur Badnawar Tollways Limited
20	DBL Patan Rehli Tollways Limited
21	DBL Tikamgarh – Nowgaon Tollways Limited
	State Annuity Model ("State AM SPVs")
22	DBL Nadiad Modasa Tollways Limited
23	DBL Bankhlafata – Dogawa Tollways Limited
24	DBL Jaora – Sailana Tollways Limited
25	DBL Mundargi Harapanahalli Tollways Limited
26	DBL Hassan Periyapatna Tollways Limited
27	DBL Hirekerur Ranibennur Tollways Limited
	Toll Model ("Toll SPVs")
28	Jalpa Devi Tollways Limited
29	Suryavanshi Infrastructure Private Limited
(Togethe	r referred to as "the SPVs")

(Together referred to as "the SPVs")

Name of the Associates
NHAI Hybrid Annuity Model Assets ("Associates")
DBL Chandikhole Bhadrak Highways Private Limited
DBL Rewa Sidhi Highways Private Limited
DBL Bangalore Nidagatta Highways Private Limited

(Together referred to as "the Associates")

Structure of the Trust as at 30th June 2023:



^{*}Project Implementation and Management Agreement Source: Investment Manager

1.2. Purpose and Scope of Valuation

Purpose of Valuation

- 1.2.1. I understand that the Investment Manager and the InvIT are contemplating a fresh issue of units of the Trust in lieu of payment of consideration in connection with acquisition of 2 road projects to certain identified parties ("Proposed Transaction").
- 1.2.2. As the units of the InvIT are infrequently traded, as per the Guidelines for preferential issue of units by a listed InvIT dated 27th November 2019 issued by SEBI, the price determined by the InvIT for preferential issue of units shall take into account the NAV of the InvIT based on a full valuation of all existing InvIT assets conducted in terms of SEBI InvIT Regulations.
- 1.2.3. In this regard, the Investment Manager intends to undertake the fair enterprise valuation of the SPVs and Associates as on 30th June 2023.
- 1.2.4. In this regard, the Investment Manager have appointed Mr. S. Sundararaman ("Registered Valuer" or "RV" or "I" or "My" or "Me") bearing IBBI registration number IBBI/RV/06/2018/10238 to undertake the fair valuation at the enterprise level of the SPVs and the Associates as per the SEBI InvIT Regulations as on 30th June 2023. Enterprise Value ("EV") is described as the total value of the equity in a business plus the value of its debt and debt related liabilities, minus any cash or cash equivalents to meet those liabilities.
- 1.2.5. Registered Valuer declares that:
 - i. The RV is competent to undertake financial valuation in terms of SEBI InvIT Regulations;
 - ii. The RV is independent and has prepared the Report on a fair and unbiased basis;
 - iii. RV has valued the SPVs and the Associates based on the valuation standards as specified / applicable as per the SEBI InvIT Regulations.
- 1.2.6. This Report covers all the disclosures required as per the SEBI InvIT Regulations and the valuation of the SPVs is impartial, true and fair and in compliance with the SEBI InvIT Regulations.

Scope of Valuation

1.2.7. Nature of the Asset to be Valued

The RV has been mandated by the Investment Manager to arrive at the Enterprise Value ("EV") of the SPVs and Associates. Enterprise Value is described as the total value of the equity in a business plus the value of its debt and debt related liabilities, minus any cash or cash equivalents to meet those liabilities.

1.2.8. Valuation Base

Valuation Base means the indication of the type of value being used in an engagement. In the present case, I have determined the fair value of the SPVs and Associates at the enterprise level. Fair Value Bases defined as under:

Fair Value

Fair value is the price that would be received to sell an asset or paid to transfer a liability in an orderly transaction between market participants at the valuation date. It is the price that would be received to sell an asset or paid to transfer a liability in an orderly transaction in the principal (or most advantageous) market at the measurement date under current market conditions (i.e. an exit price) regardless of whether that price is directly observable or estimated using another valuation technique. Fair value or Market value is usually synonymous to each other except in certain circumstances where characteristics of an asset translate into a special asset value for the party(ies) involved.

1.2.9. Valuation Date

Valuation Date is the specific date at which the value of the assets to be valued gets estimated or measured. Valuation is time specific and can change with the passage of time due to changes in the condition of the asset to be valued. Accordingly, valuation of an asset as at a particular date can be different from other date(s).

The Valuation Date considered for the fair enterprise valuation of the SPVs and Associates is 30th June 2023 ("**Valuation Date**"). The attached Report is drawn up by reference to accounting and financial information as on 30th June 2023. The RV is not aware of any other events having occurred since 30th June 2023 till date of this Report which he deems to be significant for his valuation analysis.

For the amount pertaining to the operating working capital, management of the Investment Manager has acknowledged to consider the provisional financial statements as on 30th June 2023 to carry out the valuation of the SPVs and Associates.

1.2.10. Premise of Value

Premise of Value refers to the conditions and circumstances how an asset is deployed. In the present case, RV has determined the fair enterprise value of the SPVs and Associates on a Going Concern Value defined as under:

Going Concern Value

Going Concern value is the value of a business enterprise that is expected to continue to operate in the future. The intangible elements of going concern value result from factors such as having a trained work force, an operational plant, necessary licenses, systems, and procedures in place etc.

<<This space is intentionally left blank>>

1.3. Summary of Valuation

I have assessed the fair enterprise value of each of the SPV and Associate on a stand-alone basis by using the Discounted Cash Flow ("**DCF**") method under the income approach. Following table summarizes my explaination on the usage or non usage of different valuation methods:

Valuation Approach	Valuation Methodology	Used	Explanation
Cost Approach	Net Asset Value	No	NAV does not capture the future earning potential of the business.
Income Approach	Discounted Cash Flow	Yes	The revenue of all the Projects, except for the Toll SPVs, is mainly derived from the annuity fees that are typically pre-determined by the relevant government authority and cannot be modified to reflect prevailing circumstances, other than annual adjustments to account for inflation and interest rate changes wherever applicable, as specified in the concession agreements. The Toll SPVs derive almost all of their revenue from their toll-road operations. The Toll SPVs are substantially dependent on the accuracy of the traffic volume forecasts for their respective projects. Accordingly, since all the Assets are generating income based on pre-determined agreements / mechanism and since the Investment Manager has provided me the financial projections for the balance tenor of the concessions agreements, DCF Method under the income approach has been considered as the appropriate method for the present valuation exercise.
Market Approach	Market Price	No	The equity shares of the SPVs/ Associate are not listed on any recognized stock exchange in India. Hence, I was unable to apply the market price method.
	Comparable Companies	No	In the absence of any exactly comparable listed companies with characteristics and parameters similar to that of the SPVs/ Associate, I am unable to consider this method for the current valuation.
	Comparable Transactions	No	In the absence of adequate details about the Comparable Transactions, I was unable to apply the CTM method.

Under the DCF Method, the Free Cash Flow to Firm ("FCFF") has been used for the purpose of valuation of each of the SPV and Associate. In order to arrive at the fair EV of the individual SPV/ Associate under the DCF Method, I have relied on provisional financial statements as at 30th June 2023 prepared in accordance with the Indian Accounting Standards (Ind AS) and the financial projections of the respective SPV/ Associate prepared by the Investment Manager as at the Valuation Date based on their best judgement.

The discount rate considered for the respective SPV/ Associate for the purpose of this valuation exercise is based on the Weighted Average Cost of Capital ("WACC") for each of the SPV/ Associate. As all the SPV/ Associate under considerations have executed projects under the BOT /DBFOT model, the operating rights of the underlying assets shall be transferred after the expiry of the concession period. At the end of the agreed concession period, the operating rights in relation to the roads, the obligation to maintain the road and the right to collect tolls from the vehicles using the road revert to the government entity that granted the concession by the SPV/ Associate. Accordingly, terminal period value i.e. value on account of cash flows to be generated after the expiry of concession period has not been considered.

Based on the methodology and assumptions discussed further, RV has arrived at the fair enterprise value of the SPVs and the Associates as on the Valuation Date: $\frac{1}{2} \left(\frac{1}{2} \right) = \frac{1}{2} \left(\frac{1}{2} \right) \left($

Below is the Fair Enterprise Value of SPV where the InvIT holds 100% Equity Ownership

Sr. No.	SPVs	Projection Period (Balance Concession Period)	WACC	Fair Enterprise Value (INR Mn)
1	DLSHL	~10 Years -2 Months	7.88%	9,490
2	DKZHL	~11 Years -3 Months	7.90%	3,985
3	DYWHL	~11 Years 1 Months	7.93%	3,903
4	DTAHL	~11 Years 5 Months	7.96%	3,301
5	DWBHL	~11 Years 5 Months	7.90%	4,148
6	DMYHL	~11 Years -1 Months	7.93%	4,488
7	DGKHL	~13 Years 4 Months	7.91%	3,915
8	DAAHL	~13 Years 5 Months	7.74%	9,449
9	DBBHL	~11 Years -35 Months	7.92%	4,827
10	DSBHL	~13 Years -2 Months	7.69%	6,131
11	DBCHL	~12 Years -18 Months	7.90%	2,934
12	DAVTL	~1 Years 4 Months	8.44%	381
13	DBSTL	~4 Years -2 Months	8.48%	1,329
14	DHDTL	~6 Years -4 Months	8.26%	600
15	DSSTL	~2 Years -3 Months	8.35%	490
16	Sitamau	~2 Years -3 Months	8.53%	231
17	DMSTL	~2 Years -1 Months	8.45%	418
18	DUNTL	~3 Years -1 Months	8.45%	599
19	DSBTL	~1 Years -1 Months	8.83%	152
20	DPRTL	~6 Years -3 Months	8.46%	1,818
21	DTNTL	~4 Years -1 Months	8.41%	716
22	DNMTL	~3 Years 0 Months	8.47%	866
23	DBDTL	~3 Years -3 Months	8.47%	549
24	DJSTL	~3 Years -2 Months	8.57%	620
25	DMHTL	~3 Years 3 Months	8.55%	684
26	DHPTL	~3 Years 3 Months	8.60%	1,142
27	DHRTL	~3 Years 3 Months	8.56%	846
28	JDTL	~19 Years 2 Months	9.66%	20,010
29	SUIPL	~9. Years -3 Months	9.93%	270
Total				88,294

Below is the Fair Enterprise Value of Associates where the InvIT holds 49% Equity Ownership

Sr. No.	SPVs	Projection Period (Balance Concession Period)	WACC	Fair Enterprise Value (INR Mn)
1	DCBHL	~14 Years 1 Months	7.86%	8,251
2	DRSHL	~14 Years 4 Months	7.82%	5,884
3	DBNHL	~14 Years 5 Months	7.94%	12,090
Total				26,224

(Refer Appendix 1 & 2 for the detailed workings)

Further to above considering that present valuation exercise is based on the future financial performance and based on opinions on the future credit risk, cost of debt assumptions, etc., which represent reasonable expectations at a particular point of time, but such information, estimates

or opinions are not offered as predictions or as assurances that a particular level of income or profit will be achieved, a particular event will occur or that a particular level of income or profit will be achieved, a particular event will occur or that a particular price will be offered or accepted. Actual results achieved during the period covered by the prospective financial analysis will vary from these estimates and variations may be material. Accordingly, a quantitative sensitivity analysis is considered on the following unobservable inputs:

- 1. WACC by increasing / decreasing it by 1.0%;
- 2. Expenses by increasing / decreasing it by 20%.

1. Fair Enterprise Valuation Range based on WACC parameter (1.0%)

							INR Mn
Sr. No.	SPVs	WACC +1.0%	EV	Base WACC	EV	WACC -1.0%	EV
1	DLSHL	8.9%	9,083	7.9%	9,490	6.9%	9,929
2	DKZHL	8.9%	3,825	7.9%	3,985	6.9%	4,157
3	DYWHL	8.9%	3,741	7.9%	3,903	6.9%	4,077
4	DTAHL	9.0%	3,152	8.0%	3,301	7.0%	3,463
5	DWBHL	8.9%	3,969	7.9%	4,148	6.9%	4,342
6	DMYHL	8.9%	4,287	7.9%	4,488	6.9%	4,705
7	DGKHL	8.9%	3,754	7.9%	3,915	6.9%	4,090
8	DAAHL	8.7%	9,041	7.7%	9,449	6.7%	9,890
9	DBBHL	8.9%	4,639	7.9%	4,827	6.9%	5,032
10	DSBHL	8.7%	5,866	7.7%	6,131	6.7%	6,419
11	DBCHL	8.9%	2,817	7.9%	2,934	6.9%	3,061
12	DAVTL	9.4%	374	8.4%	381	7.4%	388
13	DBSTL	9.5%	1,299	8.5%	1,329	7.5%	1,360
14	DHDTL	9.3%	583	8.3%	600	7.3%	617
15	DSSTL	9.4%	483	8.4%	490	7.4%	496
16	Sitamau	9.5%	227	8.5%	231	7.5%	234
17	DMSTL	9.5%	412	8.5%	418	7.5%	424
18	DUNTL	9.4%	588	8.4%	599	7.4%	610
19	DSBTL	9.8%	151	8.8%	152	7.8%	154
20	DPRTL	9.5%	1,765	8.5%	1,818	7.5%	1,874
21	DTNTL	9.4%	699	8.4%	716	7.4%	733
22	DNMTL	9.5%	855	8.5%	866	7.5%	878
23	DBDTL	9.5%	539	8.5%	549	7.5%	560
24	DJSTL	9.6%	608	8.6%	620	7.6%	632
25	DMHTL	9.5%	670	8.5%	684	7.5%	699
26	DHPTL	9.6%	1,119	8.6%	1,142	7.6%	1,165
27	DHRTL	9.6%	828	8.6%	846	7.6%	865
28	JDTL	10.7%	18,495	9.7%	20,010	8.7%	21,716
29	SUIPL	10.9%	282	9.9%	270	8.9%	282
Total c	of all SPVs		84,151		88,294		92,852

							INR Mn
Sr. No.	Associates	WACC +1.0%	EV	Base WACC	EV	WACC -1.0%	EV
1	DCBHL	8.9%	7,917	7.9%	8,251	6.9%	8,613
2	DRSHL	8.8%	5,600	7.8%	5,884	6.8%	6,172
3	DBNHL	8.9%	11,542	7.9%	12,090	6.9%	12,684
Total of a	III Associates		25,059		26,224		27,468

2. Fair Enterprise Valuation Range based on Expense parameter (20%)

INR Mn

				INR Mn
Sr. No.	SPVs	EV at Expenses	EV at Base	EV at Expenses
		+20.0%	Expenses	-20.0%
1	DLSHL	9,127	9,490	9,852
2	DKZHL	3,700	3,985	4,242
3	DYWHL	3,479	3,903	4,300
4	DTAHL	2,996	3,301	3,603
5	DWBHL	3,774	4,148	4,521
6	DMYHL	4,075	4,488	4,900
7	DGKHL	3,693	3,915	4,115
8	DAAHL	9,119	9,449	9,777
9	DBBHL	4,537	4,827	5,105
10	DSBHL	5,951	6,131	6,311
11	DBCHL	2,698	2,934	3,168
12	DAVTL	371	381	390
13	DBSTL	1,293	1,329	1,366
14	DHDTL	579	600	623
15	DSSTL	481	490	491
16	Sitamau	226	231	235
17	DMSTL	404	418	432
18	DUNTL	585	599	613
19	DSBTL	146	152	158
20	DPRTL	1,781	1,818	1,856
21	DTNTL	690	716	741
22	DNMTL	841	866	891
23	DBDTL	534	549	564
24	DJSTL	595	620	645
25	DMHTL	669	684	725
26	DHPTL	1,113	1,142	1,196
27	DHRTL	828	846	891
28	JDTL	19,313	20,010	20,700
29	SUIPL	251	270	290
Total c	of all SPVs	83,845	88,294	92,703

INR Mn

Sr. No.	Associates	EV at Expenses +20.0%	EV at Base Expenses	EV at Expenses -20.0%
1	DCBHL	7,853	8,251	8,645
2	DRSHL	5,715	5,884	6,052
3	DBNHL	11,768	12,090	12,415
Total of a	II Associates	25,336	26,224	27,112

The above represents reasonable range of fair enterprise valuation of the SPVs and the Associates.

Following are the Enterprise Values of all the SPVs during the previous Valuations:

SPVs SPV Name 31-Mar-22 30-Sep-22 31-Dec-22 31-Mar-23 30-DL SHL DLSHL DBL Lucknow Sultanpur Highways Limited 10,085 10,280 9,860 10,106 DKZHL DBL Kalmath Zaraph Highways Limited 3,951 4,115 4,226 3,985 DYWHL DBL Yavatmal Wardha Highways Private Limited 3,855 3,854 4,078 3,791 DTAHL DBL Tuljapur Ausa Highways Limited 3,611 3,723 3,509 3,568 DWBHL DBL Wardha Butibori Highways Private Limited 4,571 4,641 4,340 4,449 DMYHL DBL Mahagaon Yavatmal Highways Private Limited 4,867 4,971 4,751 4,861 DAAHL DBL Anandapuram Anakapalli Highways Private Limited - 10,063 9,871 9,697 DSBHL DBL Sangli Borgaon Highways Limited - 6,661 6,318 6,453 DGKHL DBL Gorhar Khairatunda Highways Private Limited - 4,297 4,079 4,138 DBBHL DBL Bellary Byrapura Highways Private Limited -	
DKZHLDBL Kalmath Zaraph Highways Limited3,9514,1154,2263,985DYWHLDBL Yavatmal Wardha Highways Private Limited3,8553,8544,0783,791DTAHLDBL Tuljapur Ausa Highways Limited3,6113,7233,5093,568DWBHLDBL Wardha Butibori Highways Private Limited4,5714,6414,3404,449DMYHLDBL Mahagaon Yavatmal Highways Private Limited4,8674,9714,7514,861DAAHLDBL Anandapuram Anakapalli Highways Private Limited-10,0639,8719,697DSBHLDBL Sangli Borgaon Highways Limiited-6,6616,3186,453DGKHLDBL Gorhar Khairatunda Highways Private Limited-4,2974,0794,138DBBHLDBL Bellary Byrapura Highways Private Limited-4,9325,0064,699	Jun-23
DYWHLDBL Yavatmal Wardha Highways Private Limited3,8553,8544,0783,791DTAHLDBL Tuljapur Ausa Highways Limited3,6113,7233,5093,568DWBHLDBL Wardha Butibori Highways Private Limited4,5714,6414,3404,449DMYHLDBL Mahagaon Yavatmal Highways Private Limited4,8674,9714,7514,861DAAHLDBL Anandapuram Anakapalli Highways Private Limited-10,0639,8719,697DSBHLDBL Sangli Borgaon Highways Limiited-6,6616,3186,453DGKHLDBL Gorhar Khairatunda Highways Private Limited-4,2974,0794,138DBBHLDBL Bellary Byrapura Highways Private Limited-4,9325,0064,699	9,490
DTAHLDBL Tuljapur Ausa Highways Limited3,6113,7233,5093,568DWBHLDBL Wardha Butibori Highways Private Limited4,5714,6414,3404,449DMYHLDBL Mahagaon Yavatmal Highways Private Limited4,8674,9714,7514,861DAAHLDBL Anandapuram Anakapalli Highways Private Limited-10,0639,8719,697DSBHLDBL Sangli Borgaon Highways Limiited-6,6616,3186,453DGKHLDBL Gorhar Khairatunda Highways Private Limited-4,2974,0794,138DBBHLDBL Bellary Byrapura Highways Private Limited-4,9325,0064,699	3,985
DWBHL DBL Wardha Butibori Highways Private Limited 4,571 4,641 4,340 4,449 DMYHL DBL Mahagaon Yavatmal Highways Private Limited 4,867 4,971 4,751 4,861 DAAHL DBL Anandapuram Anakapalli Highways Private Limited - 10,063 9,871 9,697 DSBHL DBL Sangli Borgaon Highways Limited - 6,661 6,318 6,453 DGKHL DBL Gorhar Khairatunda Highways Private Limited - 4,297 4,079 4,138 DBBHL DBL Bellary Byrapura Highways Private Limited - 4,932 5,006 4,699	3,903
DMYHL DBL Mahagaon Yavatmal Highways Private Limited 4,867 4,971 4,751 4,861 DAAHL DBL Anandapuram Anakapalli Highways Private Limited - 10,063 9,871 9,697 DSBHL DBL Sangli Borgaon Highways Limited - 6,661 6,318 6,453 DGKHL DBL Gorhar Khairatunda Highways Private Limited - 4,297 4,079 4,138 DBBHL DBL Bellary Byrapura Highways Private Limited - 4,932 5,006 4,699	3,301
DAAHL DBL Anandapuram Anakapalli Highways Private Limited - 10,063 9,871 9,697 DSBHL DBL Sangli Borgaon Highways Limited - 6,661 6,318 6,453 DGKHL DBL Gorhar Khairatunda Highways Private Limited - 4,297 4,079 4,138 DBBHL DBL Bellary Byrapura Highways Private Limited - 4,932 5,006 4,699	4,148
DSBHL DBL Sangli Borgaon Highways Limiited - 6,661 6,318 6,453 DGKHL DBL Gorhar Khairatunda Highways Private Limited - 4,297 4,079 4,138 DBBHL DBL Bellary Byrapura Highways Private Limited - 4,932 5,006 4,699	4,488
DGKHL DBL Gorhar Khairatunda Highways Private Limited - 4,297 4,079 4,138 DBBHL DBL Bellary Byrapura Highways Private Limited - 4,932 5,006 4,699	9,449
DBBHL DBL Bellary Byrapura Highways Private Limited - 4,932 5,006 4,699	6,131
	3,915
DBCHL DBL Byrapura Challakere Highways Pvt Ltd 3,126	4,827
	2,934
DAVTL DBL Ashoknagar Vidisha Tollways Limited 443 405 412 375	381
DBSTL DBL Betul Sarni Tollways Limited 1,773 1,500 1,430 1,469	1,329
DHDTL DBL Hata Dargawon Tollways Limited 681 641 643 583	600
DSSTL DBL Silwani Sultanganj Tollways Limited 633 565 571 480	490
Sitamau DBL Sitamau Suwasara Tollways Limited 330 259 263 226	231
DMSTL DBL Mundi Sanawad Tollways Limited 621 548 480 487	418
DUNTL DBL Uchera Nagod Tollways Limited 812 744 660 673	599
DSBTL DBL Sardarpur Badnawar Tollways Limited 281 231 192 201	152
DPRTL DBL Patan Rehli Tollways Limited 2,208 1,923 1,916 1,797	1,818
DTNTL DBL Tikamgarh Nowgaon Tollways Limited 924 848 764 787	716
DNMTL DBL Nadiad Modasa Tollways Limited 1,074 953 970 849	866
DBDTL DBL Bankhlafata Dogawa Tollways Limited 645 579 590 528	549
DJSTL DBL Jaora Sailana Tollways Limited 830 742 668 684	620
DMHTL DBL Mundargi Harapanahalli Tollways Limited 864 672 672 631	684
DHPTL DBL Hassan Periyapatna Tollways Limited 1,369 1,132 1,187 1,036	1,142
DHRTL DBL Hirekerur Ranibennur Tollways Limited 1,047 766 762 767	846
JDTL Jalpa Devi Tollways Limited 20,247 19,963 19,462 19,696	20,010
SIPL Suryavanshi Infrastructure Private Limited 290 279 268 274	270
Total EV 66,012 90,286 87,947 90,419	
	88,294
	88,294
Associates Associate Name 31-Mar-22 30-Sep-22 31-Dec-22 31-Mar-23 30-	88,294 INR Mn
DCBHL DBL Chandikhole Bhadrak Highways Ltd 7,966	
DRSHL DBL Rewa Sidhi Highways Pvt Ltd 6,144	INR Mn
DBNHL DBL Bangalore Nidagatta Highways Pvt Ltd 12,429	INR Mn Jun-23

DCBHL	DBL Chandikhole Bhadrak Highways Ltd	-	-	-	7,966	8,251
DRSHL	DBL Rewa Sidhi Highways Pvt Ltd	-	-	-	6,144	5,884
DBNHL	DBL Bangalore Nidagatta Highways Pvt Ltd	-	-	-	12,429	12,090
Total EV		-	-	-	26,539	26,224

2. Procedures adopted for current valuation exercise

- 2.1. I have performed the valuation analysis, to the extent applicable, in accordance with ICAI Valuation Standards 2018 ("IVS") issued by the Institute of Chartered Accountants of India.
- 2.2. In connection with this analysis, I have adopted the following procedures to carry out the valuation analysis:
 - 2.2.1. Requested and received financial and qualitative information relating to the SPVs/ Associates;
 - 2.2.2. Obtained and analyzed data available in public domain, as considered relevant by me;
 - 2.2.3. Discussions with the Investment Manager on:
 - Understanding of the business of the SPVs/Associates business and fundamental factors that affect its earning-generating capacity including strengths, weaknesses, opportunities and threats analysis and historical and expected financial performance;
 - 2.2.4. Undertook industry analysis:
 - Research publicly available market data including economic factors and industry trends that may impact the valuation;
 - Analysis of key trends and valuation multiples of comparable companies/comparable transactions, if any, using proprietary databases subscribed by me;
 - 2.2.5. Analysis of other publicly available information;
 - 2.2.6. Selection of valuation approach and valuation methodology/(ies), in accordance with IVS, as considered appropriate and relevant by me;
 - 2.2.7. Conducted physical site visit of the road stretch of all the projects;
 - 2.2.8. Determination of fair EV of the SPVs and the Associates.

<<This space is intentionally left blank>>

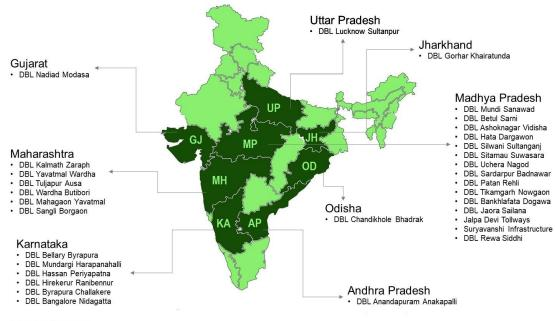
3. Overview of InvIT, the SPVs and the Associates

The Trust

- 3.1. The Trust is registered with SEBI pursuant to the SEBI InvIT Regulations. The Trust was established on 31st December 2020 by Shrem Infra Structure Private Limited as the Sponsor.
- 3.2. It is mainly established to invest in infrastructure assets primarily being in the road sector in India. The units of the Trust are listed on the National Stock Exchange Limited since 22nd September 2021.
- 3.3. Shrem InvIT had acquired 3 companies for a total consideration of INR 2732.70 Mn comprising of following companies:
 - Shrem Tollway Private Limited which consisted of 1 SPV JDTL for a consideration of INR 1084.90 Mn.
 - Shrem Infraventure Private Limited which consisted of 6 SPVs (DLSHL, DKZHL, DWYHPL, DMYHPL, DWBHPL, and DTAHL for a consideration of INR 1143.52 Mn).
 - Shrem Roadways Private Limited which consisted of 17 SPVs for a total consideration of INR 504.28 Mn comprising of DJSTL, DBDTL, DNMTL, DMHTL, DHPTL, DHRTL, DAVTL, DSSTL, Sitamau, DHDTL, DPRTL, DMSTL, DUNTL, DBSTL, DTNTL and DSBTL.
- 3.4. The InvIT had acquired the following SPVs in FY23:

SPV Name	Purchare Price (INR Mn)
DBCHL	907
DGKHL	452
DAAHL	1,147
DSBHL	905
DBBHL	547

- 3.5. There are 3 more projects which are acquired to the extent of 49% and further 51% is proposed to be acquired.
- 3.6. The InvIT comprises of 32 operational road projects having a total length of 9,707 lane Kms. The projects have a presence across eight states in India. Following is a map of India showing the area covered by the SPVs and the Associates of the Trust:



Source: Investment Manager

Background of the SPVs and the Associates

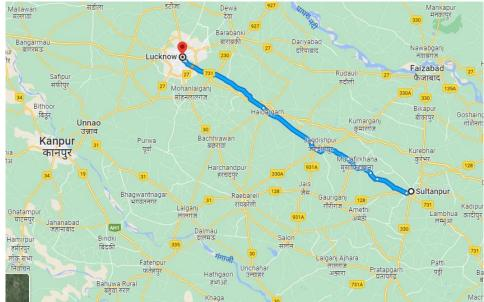
3.4. DBL Lucknow Sultanpur Highways Limited ("DLSHL")

3.4.1. Summary of details of DLSHL are as follows:

Parameters	Details
Total Length	666.77 Lane Kms
Nos. of Lanes	4
NH / SH	NH 56 (New NH 731)
State Covered	Uttar Pradesh
Area (Start and End)	Lucknow - Sultanpur
Bid Project Cost	INR 2016 Cr
PPP Model	DBFOT
Project Type	HAM
Concession Granted by	NHAI
COD Date	30-Apr-19
Nos. of Annuities	30
Annuity Amount	As per Concession Agreement
Concession Period (CP)	910 days from Appointed date i.e. 08th May
	2017 plus 15 years
Trust's Stake	100% economic ownership

Source: Investment Manager

3.4.2. The map below illustrates the location of the project and the corridor it covers:



Source: Investment Manager

3.4.3. The corridor forms a part of the existing road from 11.500 kilometer to 134.700 kilometer (approximately 127.425 kilometer) on the Lucknow - Sultanpur section of NH 56 (new NH 731).

Sr. No.	Salient Features	As per Site
1	Total Length of the Project Highway	127.425 Km
2	No of Bypass Roads	4 Nos.
3	Flexible Pavement for Main carriageway (2 Lane)	
4	Slip Roads with 5.5 m Width	14.824 Km
5	Toll Plaza	2 Nos
6	Bus Bays / Bus Shelters	43 Nos .
7	Truck Lay Bays	2 Nos
8	Major Junction	14 Nos.
9	Minor Junctions	110 Nos .

10	Vehicle Underpass	4 Nos.
11	Pedestrian/Cattle Underpass	6 Nos.
12	ROB	1 No
13	Major Bridges	1 No
14	Minor Bridges for Main Carriageway	13 Nos.
15	Box/Slab Culverts	75 Nos.
16	Pipe Culverts	184 Nos.

- 3.4.4. Dilip Buildcon Limited ("**DBL/Sub Contractor**") was the original bidder for the Project SPVs, and was also responsible as the EPC contractor for the construction and development of each of the Projects. Pursuant to a master agreement dated 18th December 2017 and share acquisition agreements dated 26th March 2018, the Shrem group has acquired shareholding in the Project SPVs.
- 3.4.5. The O&M Contract for this project is signed between SPV, Project Manager and Dilip Buildcon Limited whereby DBL will be responsible for discharging all the O&M functions (routine operation and maintenance as well as major maintenance and repairs) required to be discharged under the Concession Agreement.
- 3.4.6. For DLSHL, physical site visit was carried out by my team on 29th April 2023. Refer below for pictures of the road stretch of the Project:





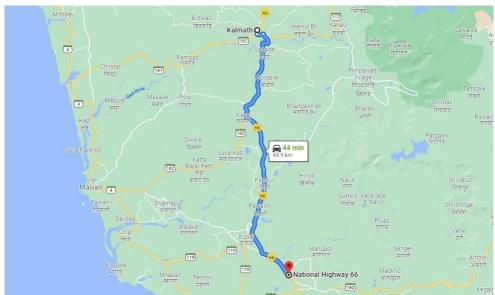
3.5. DBL Kalmath Zaraph Highways Limited ("DKZHL")

3.5.1. Summary of details of DKZHL are as follows:

Parameters	Details
Total Length	267.40 Lane Kms
Nos. of Lanes	4
NH / SH	NH 17 (new NH 66)
State Covered	Maharashtra
Area (Start and End)	Kalmath - Zaraph
Bid Project Cost	INR 914 Cr
PPP Model	DBFOT
Project Type	НАМ
Concession Granted by	MoRTH
COD Date	23 March 2020
Nos. of Annuities	30
Annuity Amount	As per Concession Agreement
Concession Period (CP)	730 days from Appointed date i.e. 01st February 2018 plus 15 years
Trust's stake	100% economic ownership

Source: Investment Manager

3.5.2. The map below illustrates the location of the project and the corridor it covers:



Source: Investment Manager

3.5.3. The corridor forms a part of the existing road from kilometer 406.030 to kilometer 450.170 (43.905 kilometer) on the Kalmath - Zarap section of NH 17 (new NH 66).

Sr. No.	Salient Features	As per Site
1	Total Length of Main Carriageway with Rigid Pavement (Considering both sides)	67.121 Km
2	Total Length of Main Carriageway with Flexible Pavement (Considering both sides)	20.799 Km
3	Total length of Service Roads	23.530 Km
4	Total length of Slip Roads	
5	No of Toll Plazas	1 No
6	No of Bus Bays with Bus Shelters	33Nos. Completed 13 Nos. Construction Pending

7	Number of Truck Lay Bays	274+020 on LHS Completed 274+280 on RHS Construction Pending
8	No of Rest Areas	
9	No of Major Junctions	5 Nos.
10	No of Minor Junctions	61 Nos.
11	No of Vehicular underpasses	10 Nos.
12	No of Light Vehicular underpasses	10 Nos.
13	No of Pedestrian underpasses	2 No.
14	No of Subways	2 No.
15	No of Flyovers	2 No.
16	No of Major Bridges	13 Nos.
17	No of Minor Bridges	24 Nos.
18	No of Hume Pipe Culverts	252 Nos.
19	No of Box / Slab Culverts	40 Nos.

- 3.5.4. DBL was the original bidder for the Project SPVs, and was also responsible as the EPC contractor for the construction and development of each of the Projects. Pursuant to a master agreement dated 18th December 2017 and share acquisition agreements dated 26th March 2018, the Shrem group has acquired shareholding in the Project SPVs.
- 3.5.5. The O&M Contract for this project is signed between SPV, Project Manager and Dilip Buildcon Limited whereby DBL will be responsible for discharging all the O&M functions (routine operation and maintenance as well as major maintenance and repairs) required to be discharged under the Concession Agreement.
- 3.5.6. For DKZHL, physical site visit was carried out by my team on 18th March 2023. Refer below for pictures of the road stretch of the Project:





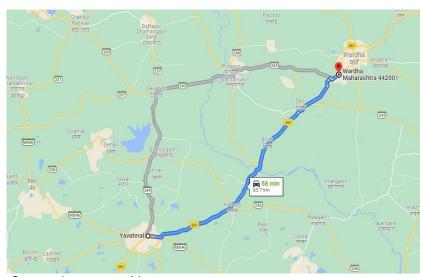
3.6. DBL Yavatmal Wardha Highways Private Limited ("DYWHL")

3.6.1. Summary of details of DYWHL are as follows:

Parameters	Details
Total Length	370.55 Lane Kms
Nos. of Lanes	4
NH / SH	NH 361
State Covered	Maharashtra
Area (Start and End)	Yavatmal - Wardha
Bid Project Cost	INR 1,043 Cr
PPP Model	DBFOT
Project Type	HAM
Concession Granted by	NHAI
COD Date	02 August 2019
Nos. of Annuities	30
Annuity Amount	As per Concession Agreement
Concession Period (CP)	910 days from Appointed date i.e. 05 th
	February 2018 plus 15 years
Trust's stake	100% economic ownership

Source: Investment Manager

3.6.2. The map below illustrates the location of the project and the corridor it covers:



Source: Investment Manager

3.6.3. The corridor forms a part of the existing road kilometer 400.575 to kilometer 465.500 of Yavatmal-Wardha section of NH 361.

Sr. No.	Salient Features	As per Site
1	Total Length of the Project Highway	64.925 Km
2	Widening	47.115 Km
3	New Alignment including bypass	6.995 Km
4	Approaches to underpasses	10.815 Km
5	No of Bypass Roads	2 Nos.
6	Service Roads with 7.5 m Width	9.490 Km
7	Slip Roads with 5.5 m Width	13.470 Km
8	Toll Plaza	1 No.
9	Bus Bays / Bus Shelters	32 Nos.
10	Truck Lay Bays	1 No.
11	Rest Area	1 No.
12	Major Junction	3 Nos.

13	Minor Junctions	26 Nos.
14	Vehicle Underpass	3 Nos.
15	Light Vehicle Underpass	6 Nos.
16	Pedestrian Underpass	2 Nos.
17	Cattle Underpass	1 No.
18	Vehicle Overpass	1 No. with 2 Lane Width
19	Flyover	2 Nos.
20	Major Bridges	3 Nos.
21	Minor Bridges for Main Carriageway	30 Nos.
22	Minor Bridges for Service Road- 2 Lane width	16 Nos.
23	Box/Slab Culverts	39 No.
24	Pipe Culverts	76 Nos.

- 3.6.4. DBL was the original bidder for the Project SPVs, and was also responsible as the EPC contractor for the construction and development of each of the Projects. Pursuant to a master agreement dated 18th December 2017 and share acquisition agreements dated 26th March 2018, the Shrem group has acquired shareholding in the Project SPVs.
- 3.6.5. The O&M Contract for this project is signed between SPV, Project Manager and Dilip Buildcon Limited whereby DBL will be responsible for discharging all the O&M functions (routine operation and maintenance as well as major maintenance and repairs) required to be discharged under the Concession Agreement.
- 3.6.6. For DYWHL, physical site visit was carried out by my team on 22nd April 2023. Refer below for pictures of the road stretch of the Project:



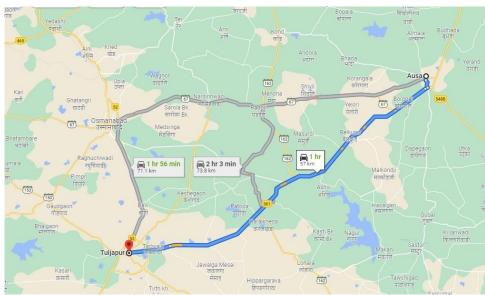
3.7. DBL Tuljapur Ausa Highways Limited ("DTAHL")

3.7.1. Summary of details of DTAHL are as follows:

Parameters	Details
Total Length	376.96 Lane Kms
Nos. of Lanes	4
NH / SH	NH 361
State Covered	Maharashtra
Area (Start and End)	Tuljapur - Ausa
Bid Project Cost	INR 911 Cr
PPP Model	DBFOT
Project Type	HAM
Concession Granted by	NHAI
COD Date	18 November 2019
Nos. of Annuities	30
Annuity Amount	As per Concession Agreement
Concession Period (CP)	910 from Appointed date i.e. 22 nd November 2017 plus 15 years
Trust's stake	100% economic ownership

Source: Investment Manager

3.7.2. The map below illustrates the location of the project and the corridor it covers:



Source: Investment Manager

3.7.3. The corridor forms a part of the existing road from kilometer 0.000 to kilometer 55.835 (existing chainage: kilometer 416.000 to kilometer 470.000) (approximately 67.428 kilometer) on the Tuljapur-Ausa (including Tuljapur bypass) section of NH 361.

Sr. No.	Salient Features	As per Site
1	Total Length of Main Carriageway 4 Lane with Rigid Pavement	67.428 Km
2	Total length of Service Roads	18.85 Km
3	Total length of Slip Roads	0.96 Km
4	No of Toll Plazas	1 No.
5	No of Bus Bays with Bus Shelters	34 Nos.
6	Number of Truck Lay Bays	1 No
7	No of Rest Areas	1 No
8	No of Major Junctions	8 Nos.
9	No of Minor Junctions	49 Nos.

10	No of Vehicular underpasses	8 Nos.
11	No of Light Vehicular underpasses	6 Nos.
12	No of Pedestrian underpasses	6 Nos.
13	No of Minor Bridges	29 Nos.
14	No of Hume Pipe Culverts	115 Nos.
15	No of Box / Slab Culverts	35 Nos.

- 3.7.4. DBL was the original bidder for the Project SPVs, and was also responsible as the EPC contractor for the construction and development of each of the Projects. Pursuant to a term sheet dated 24th August 2017, master agreement dated 18th December 2017 and share acquisition agreements dated 26th March 2018, the Shrem group has acquired shareholding in the Project SPVs.
- 3.7.5. The O&M Contract for this project is signed between SPV, Project Manager and Dilip Buildcon Limited whereby DBL will be responsible for discharging all the O&M functions (routine operation and maintenance as well as major maintenance and repairs) required to be discharged under the Concession Agreement.
- 3.7.6. For DTAHL, physical site visit was carried out by my team on 19th March 2023. Refer below for pictures of the road stretch of the Project:





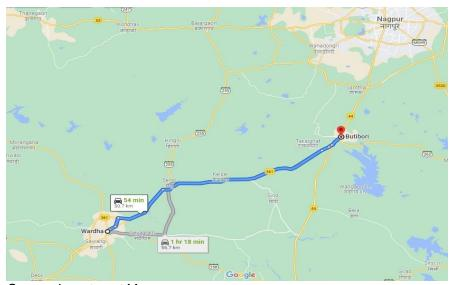
3.8. DBL Wardha Butibori Highways Private Limited ("DWBHL")

3.8.1. Summary of details of DWBHL are as follows:

Parameters	Details
Total Length	352.67 Lane Kms
Nos. of Lanes	4
NH / SH	NH 361
State Covered	Maharashtra
Area (Start and End)	Wardha - Butibori
Bid Project Cost	INR 1066 Cr
PPP Model	DBFOT
Project Type	HAM
Concession Granted by	NHAI
COD Date	20 November 2019
Nos. of Annuities	30
Annuity Amount	As per Concession Agreement
Concession Period (CP)	910 days from appointed date i.e. 30th November 2017 plus 15 years
Trust's stake	100% economic ownership
Course Investment Manager	·

Source: Investment Manager

3.8.2. The map below illustrates the location of the project and the corridor it covers:



Source: Investment Manager

3.8.3. The corridor forms a part of the existing road from kilometer 28.800 to kilometer 85.374 (approximately 59.374 kilometer) on the Wardha-Butibori section of NH 361.

Sr. No.	Salient Features	As per Site
1	Total Length of Main Carriageway 4 Lane with Rigid Pavement	59.190 Km
2	Total length of Service Roads	8.80 Km
3	Total length of Slip Roads	19.10 Km
4	No of Toll Plazas	1 No.
5	No of Bus Bays with Bus Shelters	28 Nos.
6	Number of Truck Lay Bays	2 No
7	No of Rest Areas	Nil
8	No of Major Junctions	Nil

9	No of Minor Junctions	26 Nos.
10	No of Vehicular underpasses	18 Nos.
11	No of Light Vehicular underpasses	4 Nos.
12	No of Pedestrian underpasses	2 Nos.
13	No of Grade Separators	2 Nos.
14	No of Major Bridges	3 Nos.
15	No of Minor Bridges	22 Nos.
16	No of ROBs	2 Nos.
17	No of Hume Pipe Culverts	85 Nos.
18	No of Box / Slab Culverts	44 Nos.

- 3.8.4. DBL was the original bidder for the Project SPVs, and was also responsible as the EPC contractor for the construction and development of each of the Projects. Pursuant to a term sheet dated 24th August 2017, master agreement dated 18th December 2017 and share acquisition agreements dated 26th March 2018, the Shrem group has acquired shareholding in the Project SPVs.
- 3.8.5. The O&M Contract for this project is signed between SPV, Project Manager and Dilip Buildcon Limited whereby DBL will be responsible for discharging all the O&M functions (routine operation and maintenance as well as major maintenance and repairs) required to be discharged under the Concession Agreement.
- 3.8.6. For DWBHL, physical site visit was carried out by my team on 22nd April 2023. Refer below for pictures of the road stretch of the Project:





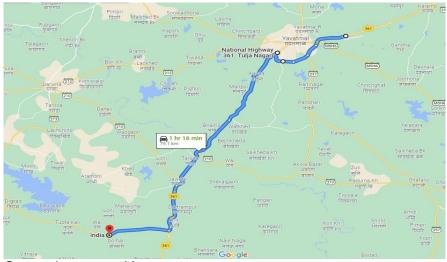
3.9. DBL Mahagaon Yavatmal Highways Private Limited ("DMYHL")

3.9.1. Summary of details of DMYHL are as follows:

Parameters	Details
Total Length	451.24 Lane Kms
Nos. of Lanes	4
NH / SH	NH 361
State Covered	Maharashtra
Area (Start and End)	Mahagaon - Yavatmal
Bid Project Cost	INR 1161 Cr
PPP Model	DBFOT
Project Type	HAM
Concession Granted by	NHAI
COD Date	23 May 2020
Nos. of Annuities	30
Annuity Amount	As per Concession Agreement
Concession Period (CP)	910 days from appointed date i.e. 28th February 2018 plus 15 years
Trust's stake	100% economic ownership

Source: Investment Manager

3.9.2. The map below illustrates the location of the project and the corridor it covers:



Source: Investment Manager

3.9.3. The corridor forms a part of the existing road from kilometer 320.580 to kilometer 400.575 (approximately 80.195 kilometer) on the Mahagaon to Yavatmal section of NH 361.

Sr. No.	Salient Features	As per Site
1	Total Length of Main Carriageway	79.99 Km
2	Total length of Service Roads	15.340 Km
3	Total length of Slip Roads	10.54 Km
4	No of Toll Plazas	1 No.
5	No of Bus Bays with Bus Shelters	38 Nos.
6	Number of Truck Lay Bays	1 No
7	No of Rest Areas	1 No
8	No of Major Junctions	07 Nos.
9	No of Minor Junctions	45 Nos.
10	No of Vehicular underpasses	5 Nos.
11	No of Light Vehicular underpasses	5 Nos.
12	No of Small Vehicular Underpass	1 No

13	No of Pedestrian underpasses	3 Nos.
14	No of Subways	Nil
15	No of Flyovers	Nil
16	No of Major Bridges	2 Nos.
17	No of Minor Bridges	39 Nos.
18	No of Hume Pipe Culverts	133 Nos.
19	No of Box / Slab Culverts	24 Nos.

- 3.9.4. DBL was the original bidder for the Project SPVs, and was also responsible as the EPC contractor for the construction and development of each of the Projects. Pursuant to a term sheet dated 24th August 2017, master agreement dated 18th December 2017 and share acquisition agreements dated 26th March 2018, the Shrem group has acquired shareholding in the Project SPVs.
- 3.9.5. The O&M Contract for this project is signed between SPV, Project Manager and Dilip Buildcon Limited whereby DBL will be responsible for discharging all the O&M functions (routine operation and maintenance as well as major maintenance and repairs) required to be discharged under the Concession Agreement.
- 3.9.6. For DMYHL, physical site visit was carried out by my team on 22nd April 2023. Refer below for pictures of the road stretch of the Project:





3.10. DBL Gorhar Khairatunda Highways Private Limited ("DGKHL")

3.10.1. Summary of details of DGKHL are as follows:

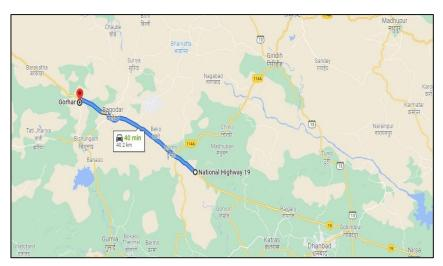
Parameters	Details
Total Length	329.37 Lane Kms
Nos. of Lanes	6
NH / SH	NH 2
State Covered	Jharkhand
Area (Start and End)	Gorhar - Khairatunda
Bid Project Cost	INR 917.00 Cr
Revised Bid Project Cost	INR 811.16 Cr
PPP Model	DBFOT
Project Type	HAM
Concession Granted by	NHAI
PCOD Date	16-Oct-21
COD Date	31-Mar-22
Nos. of Annuities	30
Construction Period	730 days from Appointment Date
Operational Period	15 years commencing from COD
Trust's stake	100% economic ownership

Source: Investment Manager

- 3.10.2. DBL Gorhar Khairatunda Highways Private Limited (DGKHL) was incorporated on 4th April 2018. DGKHPL entered into a Concession Agreement dated 27th April 2018 with NHAI The DGKHPL project was awarded to Dilip Buildcon Limited (DBL) by NHAI on 5th March 2018 for 15 years of Operation & Maintenance period along with Construction period of 2 Years from the Appointed Date i.e. 19th July 2019 of the DGKHL Project, on a Hybrid Annuity Model (HAM). The Project has successfully achieved its PCOD on 16th October 2021.
- 3.10.3. The corridor forms a part of the existing road from existing chainage kilometer 320.000 to kilometer 359.390 (design chainage: kilometer 326.020 to kilometer 360.300) (approximately 35.02 kilometer) on the Gorhar Khairatunda section of NH 2.

Sr. No.	Salient Features	As per Site
1	Total Length of Main Carriageway 6 Lane with Flexible Pavement	35.02 Km
2	Total length of Service Roads	33.584 Km
3	Total length of Slip Roads	0 Km
4	No of Toll Plazas	1 No.
5	No of Bus Bays with Bus Shelters	8 Nos.
6	Number of Truck Lay Bays	2 Nos.
7	No of Rest Areas	2 Nos.
8	No of Major Junctions	2 Nos.
9	No of Minor Junctions	48 Nos.
10	No of Vehicular underpasses	7 Nos.
11	No of Light Vehicular underpasses	1 No.
12	No of Pedestrian underpasses	4 Nos.
13	No of Minor Bridges	12 Nos.
14	No of Hume Pipe Culverts	23 Nos.
15	No of Box / Slab Culverts	24 Nos.

3.10.4. The map below illustrates the location of the project and the corridor it covers:



Source: Investment Manager

3.10.5. For DGKHL, physical site visit was carried out by my team on 20th March 2023. Refer below for pictures of the road stretch of the Project:





3.11. DBL Anandapuram Anakapalli Highways Private Limited ("DAAHL")

3.11.1. Summary of details of DAAHL are as follows:

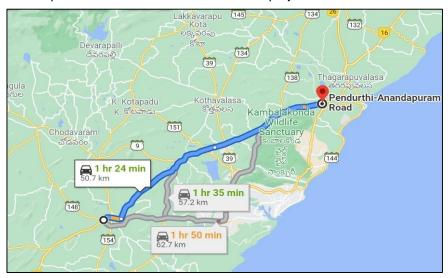
Parameters	Details
Total Length	524.14 Lane Kms
Nos. of Lanes	6
NH / SH	NH 5 (New NH 16)
State Covered	Andhra Pradesh
Area (Start and End)	Anandapuram - Anakapalli
Bid Project Cost	INR 2,013.00 Cr
Revised Bid Project Cost	INR 1,897.85 Cr
PPP Model	DBFOT
Project Type	HAM
Concession Granted by	NHAI
PCOD Date	08-Nov-21
Nos. of Annuities	30
Construction Period	910 days from Appointment Date
Operational Period	15 years commencing from COD
Trust's stake	100% economic ownership

Source: Investment Manager

- 3.11.2. DBL Anandapuram Anakapalli Highways Private Limited (DAAHL) was incorporated on March 26, 2018. DAAHL entered into a Concession Agreement dated April 13, 2018 with NHAI The DAAHL project was awarded to Dilip Buildcon Limited (DBL) by NHAI on February 28, 2018 for 15 years of Operation & Maintenance period along with Construction period of 2.5 Years from the Appointed Date i.e. 04th January 2019 of the DAAHL Project, on a Hybrid Annuity Model (HAM). The Project has successfully achieved its PCOD on 8th November 2021.
- 3.11.3. The corridor forms a part of the existing road from 681.000 kilometres to 742.400 kilometres (approximately 50.78 kilometres) on the Anandapuram Anakapalli section of NH 5 (new NH 16).

Sr. No.	Salient Features	As per Site
1	Total Length of the Project Highway	50.78 Km
2	No of Bypass Roads	4 Nos.
3	Slip Roads/Service Roads	96.944 Km
4	Toll Plaza	4 Nos
5	Bus Bays / Bus Shelters	36 Nos .
6	Truck Lay Bays	2 Nos
7	Major Junction	1 Nos.
8	Minor Junctions	17 Nos .
9	Vehicle Underpass	20 Nos.
10	ROB	2 Nos.
11	Major Bridges	4 No
12	Minor Bridges for Main Carriageway	23 Nos.
13	Box/Slab Culverts	53 Nos.
14	Pipe Culverts	49 Nos.

3.11.4. The map below illustrates the location of the project and the corridor it covers:



Source: Investment Manager

3.11.5. For DAAHL, physical site visit was carried out by my team on 22nd April 2023. Refer below for pictures of the road stretch of the Project::





3.12. DBL Bellary Byrapura Highways Private Limited ("DBBHL")

3.12.1. Summary of details of DBBHL are as follows:

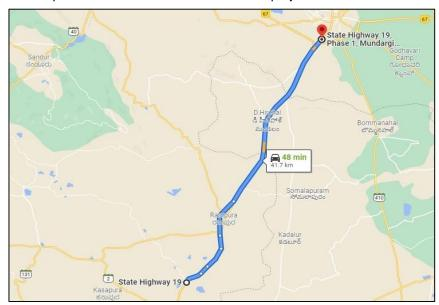
Parameters	Details
Total Length	293.91 Lane Kms
Nos. of Lanes	4
NH / SH	NH 150 A
State Covered	Karnataka
Area (Start and End)	Bellary - Byrapura
Bid Project Cost	INR 1,313.90 Cr
Revised Bid Project Cost	INR 969.01 Cr
PPP Model	DBFOT
Project Type	HAM
Concession Granted by	NHAI
PCOD Date	19-Jan-22
Nos. of Annuities	30
Construction Period	730 days from Appointment Date
Operational Period	15 years commencing from COD
Trust's stake	100% economic ownership

Source: Investment Manager

- 3.12.2. DBL Bellary Byrapura Highways Private Limited (DBBHL) was incorporated on July 10, 2018. DBBHL entered into a Concession Agreement dated July 16, 2018 with NHAI. The DBBHL project was awarded to Dilip Buildcon Limited (DBL) by NHAI on June 01, 2018 for 15 years of Operation & Maintenance period along with Construction period of 2 Years from the Appointed Date i.e. 24th October 2019 of the DBBHL Project, on a Hybrid Annuity Model (HAM). The Project has successfully achieved its PCOD on 19th January 2022.
- 3.12.3. The corridor forms a part of the existing road from kilometres 253.600 to kilometres 308.550 (54.95 kilometres) on the Bellary Byrapura section of NH 150A:

Sr. No.	Salient Features	As per Site
1	Total Length of Main Carriageway with Flexible Pavement (Considering both sides)	41.68 Km
2	Total length of Service Roads	5.700 Km
3	Total length of Slip Roads	18.800 Km
4	No of Toll Plazas	1 No
5	No of Bus Bays with Bus Shelters	34 Nos.
6	Number of Truck Lay Bays	2
7	No of Rest Areas	1
8	No of Major Junctions	0 Nos.
9	No of Minor Junctions	12 Nos.
10	No of Vehicular underpasses	4 Nos.
11	No of Light Vehicular underpasses	3 Nos.
12	No of Pedestrian underpasses	0 No.
13	No of Flyovers	3 No.
14	No of Major Bridges	2 Nos.
15	No of Minor Bridges	35 Nos.
16	No of Hume Pipe Culverts	5 Nos.
17	No of Box / Slab Culverts	70 Nos.

3.12.4. The map below illustrates the location of the project and the corridor it covers:



Source: Investment Manager

3.12.5. For DBBHL, physical site visit was carried out by my team on 19th March 2023. Refer below for pictures of the road stretch of the Project:





3.13. DBL Sangli Borgaon Highways Private Limited ("DSBHL")

3.13.1. Summary of details of DSBHL are as follows:

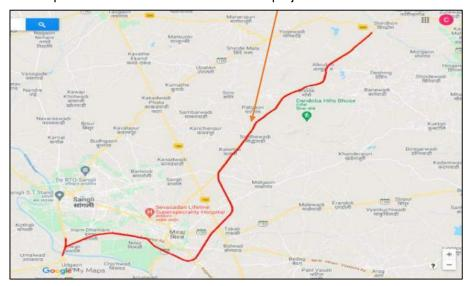
Parameters	Details
Total Length	284.59 Lane Kms
Nos. of Lanes	4
NH / SH	NH 166
State Covered	Maharashtra
Area (Start and End)	Sangli - Borgaon
Bid Project Cost	INR 1,102.40 Cr
Revised Bid Project Cost	INR 1,059.03 Cr
PPP Model	DBFOT
Project Type	HAM
Concession Granted by	NHAI
PCOD Date	25-Apr-22
Nos. of Annuities	30
Construction Period	730 days from Appointment Date
Operational Period	15 years commencing from COD
Trust's stake	100% economic ownership

Source: Investment Manager

- 3.13.2. DBL Sangli Borgaon Highways Private Limited (DSBHL) was incorporated on April 11, 2018. DSBHL entered into a Concession Agreement dated May 10, 2018 with NHAI The DSBHL project was awarded to Dilip Buildcon Limited (DBL) by NHAI on March 27, 2018 for 15 years of Operation & Maintenance period along with Construction period of 2 Years from the Appointed Date i.e. 23rd May 2019 of the DSBHL Project, on a Hybrid Annuity Model (HAM). The Project has successfully achieved its PCOD on 25th April 2022.
- 3.13.3. The corridor forms a part of the existing road from kilometres 182.556 to kilometres 224.000 (41.44 kilometres) on the Sangli Borgaon section of NH 166


Sr. No.	Salient Features	As per Site
1	Total Length of Main Carriageway with Rigid Pavement	41.44 Kms
2	Total length of Service Roads	15.20 Kms
3	Total length of Slip Roads	23.47 Kms
4	No of Toll Plazas	01 No
5	No of Bus Bays with Bus Shelters	28 Nos.
6	Number of Truck Lay Bays	02 Nos.
7	No of Rest Areas	Nil
8	No of Major Junctions	Nil
9	No of Minor Junctions	29 Nos.
10	No of Vehicular underpasses	09 Nos.
11	No of Light Vehicular underpasses	13 Nos.
12	No of Major Bridges	Nil
13	No of Minor Bridges	14 Nos.
14	No of Pipe Culverts	71 Nos.
15	No of Box / Slab Culverts	20 nos.
16	No of Road Over Bridges (ROBs)	03 Nos.

3.13.4. The map below illustrates the location of the project and the corridor it covers:



3.13.5. For DSBHL, physical site visit was carried out by my team on 19th March 2023. Refer below for pictures of the road stretch of the Project:





3.14. DBL Byrapura Challakere Highways Private Limited ("DBCHL")

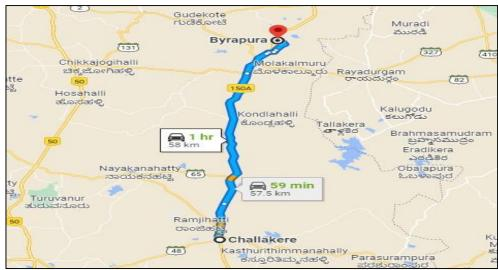
3.14.1. Summary of details of DBCHL are as follows:

Parameters	Details
Total Length	297.71 Lane Kms
Nos. of Lanes	4
NH / SH	NH 150 A
State Covered	Karnataka
Area (Start and End)	Byrapura - Challakere
Bid Project Cost	INR 841.70 Cr
Project Type	HAM Annuity
Concession Granted by	NHAI
PCOD Date	15-Dec-20
Nos. of Annuities	30
Construction Period	730 days from Appointment Date
Operational Period	15 years commencing from COD
Trust's stake	100% economic ownership

- 3.14.2. DBL Byrapura Challakere Highways Private Limited (DBCHL) was incorporated on April 11, 2018. DBCHL entered into a Concession Agreement dated May 09, 2018 with NHAI The DBCHL project was awarded to Dilip Buildcon Limited (DBL) by NHAI on June 01, 2018 for 15 years of Operation & Maintenance period along with Construction period of 2 Years from the Appointed Date i.e. 31st December 2018 of the DBCHL Project, on a Hybrid Annuity Model (HAM). The Project has successfully achieved its PCOD on 15th December 2020.
- 3.14.3. The corridor forms a part of the existing road from kilometres 308.550 to kilometres 358.500 (49.95 kilometres) on the Byrapura to Challakere section of National Highway No.150A:

		<u> </u>
Sr. No.	Salient Features	As per Site
1	Total Length of Main Carriageway with Flexible Pavement (Considering both sides)	49.95 Km
2	Total length of Service Roads	14.01 Km
3	Total length of Slip Roads	9.97 Km
4	No of Toll Plazas	1 No
5	No of Bus Bays with Bus Shelters	34 Nos.
6	Number of Truck Lay Bays	4
7	No of Rest Areas	2
8	No of Major Junctions	0 Nos.
9	No of Minor Junctions	14 Nos.
10	No of Vehicular underpasses	0 Nos.
11	No of Light Vehicular underpasses	6 Nos.
12	No of Pedestrian underpasses	2 No.
13	No of Flyovers	4 No.
14	No of Major Bridges	0 Nos.
15	No of Minor Bridges	30 Nos.
16	No of Hume Pipe Culverts	32 Nos.
17	No of Box / Slab Culverts	44 Nos.

3.14.4. The map below illustrates the location of the project and the corridor it covers:



Source: Investment Manager

3.14.5. For DBCHL, physical site visit was carried out by my team on 19th March 2023. Refer below for pictures of the road stretch of the Project:





3.15. DBL Chandikhole Bhadrak Highways Private Limited ("DCBHL")

3.15.1. Summary of details of DCBHL are as follows:

Parameters	Details
Total Length	710.98 Lane Kms
Nos. of Lanes	6
NH / SH	NH 16
State Covered	Odisha
Area (Start and End)	Chandikhole - Bhadrak
Bid Project Cost	INR 1,522 Cr
PPP Model	DBOT Annuity
Project Type	HAM
Concession Granted by	NHAI
PCOD Date	24-July-22
Nos. of Annuities	30
Construction Period	910 days from Appointment Date
Operational Period	15 years commencing from COD

Source: Investment Manager

- 3.15.2. DBL Chandikhole Bhadrak Highways Private Limited (DCBHL) was incorporated on 6th February 2018. DCBHL entered into a Concession Agreement dated 09th April 2018 with NHAI. The DCBHL project was awarded to Dilip Buildcon Limited (DBL) by NHAI on 12th December 2017 for 15 years of Operation & Maintenance period along with Construction period of 2.5 Years from the Appointed Date i.e. 16th December 2018 of the DCBHL Project, on a Hybrid Annuity Model (HAM). The Project has successfully achieved its PCOD on 24th November 2022.
- 3.15.3. As on the Valuation Date, the Trust holds only 49% of the equity stake in DCBHL due to regulatory restrictions on change in ownership under the Concession Agreement. Considering the current valuation of associates, being conducted at the enterprise value level, where the Trust has rights to acquire the balance equity stake at an agreed mechanism, I find it appropriate to not provide consider any discount for lack of control.
- 3.15.4. The corridor forms a part of the existing road from existing kilometre 62.000 to kilometre 136.500 (approximately 74.500 km) on the Chandikhole-Bhadrak section of National Highway No. 5 (New NH 16) (hereinafter called the "NH 5 (New NH 16)" in the state of Odisha.

Sr. No.	Salient Features	As per Site
1	Total Length of Main Carriageway 6 Lane with Flexible Pavement	74.50 Km
2	Total length of Service Roads	94.738 Km
3	Total length of Slip Roads	0 Km
4	No of Toll Plazas	1 No.
5	No of Bus Bays with Bus Shelters	18 Nos.
6	Number of Truck Lay Bays	0 Nos.
7	No of Rest Areas	1 Nos.
8	No of Major Junctions	0 Nos.
9	No of Minor Junctions	35 Nos.
10	No of Vehicular underpasses	17 Nos.
11	No of Light Vehicular underpasses	0 No.
12	No of Pedestrian underpasses	24 Nos.
13	No of Minor Bridges	45 Nos.
14	No of Hume Pipe Culverts	5 Nos.
15	No of Box / Slab Culverts	54 Nos.

3.15.5. The map below illustrates the location of the project and the corridor it covers:



Source: Investment Manager

3.15.6. For DCBHL, physical site visit was carried out by my team on 21st March 2023. Refer below for pictures of the road stretch of the Project:





3.16. BL Rewa Sidhi Highways Private Limited ("DRSHL")

3.16.1. Summary of details of DRSHL are as follows:

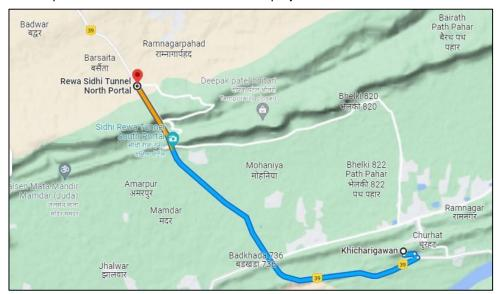
Parameters	Details
Total Length	83.78 Lane Kms
Nos. of Lanes	4
NH / SH	NH- 75E
State Covered	Madhya Pradesh
Area (Start and End)	Rewa – Sidhi
Bid Project Cost	INR 1,004.00 Cr
PPP Model	DBOT Annuity
Project Type	HAM
Concession Granted by	NHAI
PCOD Date	10-Nov-22
Nos. of Annuities	30
Construction Period	1460 days from Appointment Date
Operational Period	15 years commencing from COD

Source: Investment Manager

- 3.16.2. DBL Rewa Sidhi Highways Private Limited (DRSHL) was incorporated on April 11, 2018. DRSHL entered into a Concession Agreement dated May 11, 2018 with NHAI the DRSHL project was awarded to Dilip Buildcon Limited (DBL) by NHAI on 28th March, 2018 for 15 years of Operation & Maintenance period along with Construction period of 4 Years from the Appointed Date i.e. 14th December 2018 of the DRSHL Project, on a Hybrid Annuity Model (HAM). The Project has successfully achieved its PCOD on 10th November 2022.
- 3.16.3. As on the Valuation Date, the Trust holds only 49% of the equity stake in DRSHL due to regulatory restrictions on change in ownership under the Concession Agreement. Considering the current valuation of associates, being conducted at the enterprise value level, where the Trust has rights to acquire the balance equity stake at an agreed mechanism, I find it appropriate to not provide consider any discount for lack of control.
- 3.16.4. The corridor forms a part of the existing road from kilometre 33.200 to kilometre 55.400, Churhat Bypass including tunnel on the Rewa Sidhi section of National Highway No. 75E (New NH 39)

Sr. No.	Salient Features	As per Site
1	Total Length of the Project Highway	15.35 Km
2	Slip Roads/Service Roads	1.2 Km
3	Toll Plaza	0 Nos
4	Bus Bays / Bus Shelters	6 Nos .
5	Truck Lay Bays	0 Nos
6	Major Junction	0 Nos.
7	Minor Junctions	2 Nos .
8	Vehicle Underpass	1 Nos.
9	Major Bridges	1 No
10	Minor Bridges	2 Nos.
11	Box/Slab Culverts	5 Nos.
12	Pipe Culverts	14 Nos.

3.16.5. The map below illustrates the location of the project and the corridor it covers:



Source: Investment Manager

3.16.6. For DRSHL, physical site visit was carried out by my team on 19th March 2023. Refer below for pictures of the road stretch of the Project:





3.17. DBL Bangalore Nidagatta Highways Private Limited ("DBNHL")

3.17.1. Summary of details of DBNHL are as follows:

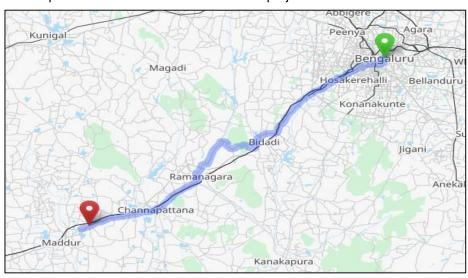
Parameters	Details
Total Length	616.44 Lane Kms
Nos. of Lanes	6
NH / SH	NH 275
State Covered	Karnataka
Area (Start and End)	Bangalore – Nidagatta
Bid Project Cost	INR 2,190 Cr
Project Type	HAM
Concession Granted by	NHAI
PCOD Date	12-Dec-22
Nos. of Annuities	30
Construction Period	910 days from Appointment Date
Operational Period	15 years commencing from COD

Source: Investment Manager

- 3.17.2. DBL Bangalore Nidagatta Highways Private Limited (DBNHL) was incorporated on April 11, 2018. DBNHL entered into a Concession Agreement dated April 20, 2018 with NHAI. The DBNHL project was awarded to Dilip Buildcon Limited (DBL) by NHAI on 18th December, 2017 for 15 years of Operation & Maintenance period along with Construction period of 2 Years from the Appointed Date i.e. 14th May 2019 of the DBNHL Project, on a Hybrid Annuity Model (HAM). The Project has successfully achieved its PCOD on 12th December 2022.
- 3.17.3. As on the Valuation Date, the Trust holds only 49% of the equity stake in DBNHL due to regulatory restrictions on change in ownership under the Concession Agreement. Considering the current valuation of associates, being conducted at the enterprise value level, where the Trust has rights to acquire the balance equity stake at an agreed mechanism, I find it appropriate to not provide consider any discount for lack of control.
- 3.17.4. The corridor forms a part of the existing road from kilometres 18.000 to kilometres 74.200(56.200 kilometres) on the Bangalore Nidagatta section of NH 275.

Sr. No.	Salient Features	As per Site
1	Total Length of Main Carriageway with Flexible Pavement (Considering both sides)	56.20 Kms
2	Total length of Service/Slip Roads	111.52 Kms
3	No of Toll Plazas	1 No
4	No of Bus Bays with Bus Shelters	27 Nos.
5	Number of Truck Lay Bays	0 Nos.
6	No of Rest Areas	1 No
7	No of Major Junctions	1 No
8	No of Minor Junctions	48 Nos.
9	No of Vehicular underpasses	14 Nos.
10	No of Light Vehicular underpasses	7 Nos.
11	No of Major Bridges	4 Nos.
12	No of Minor Bridges	17 Nos.
13	No of Pipe Culverts	33 Nos.
14	No of Box / Slab Culverts	43 nos.

3.17.5. The map below illustrates the location of the project and the corridor it covers:



3.17.6. For DBNHL, physical site visit was carried out by my team on 18th March 2023. Refer below for pictures of the road stretch of the Project:





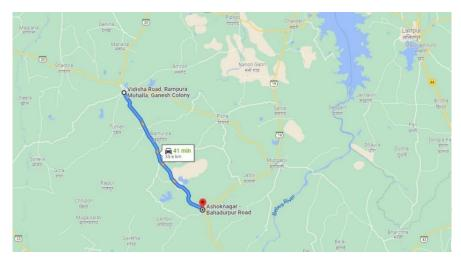
3.18. DBL Ashoknagar - Vidisha Tollways Limited ("DAVTL")

3.18.1. Summary of details of DAVTL are as follows:

Parameters	Details
Total Length	107.04 Lane Kms
Nos. of Lanes	2
NH / SH	NA (Major District Road)
State Covered	Madhya Pradesh
Area (Start and End)	Ashoknagar - Vidisha
Project Cost	INR 89 Cr
PPP Model	DBFOT
Project Type	Toll + Annuity
Concession Granted by	MPRDC
COD Date	26 July 2014
Nos. of Annuities	26
Annuity Amount	INR 50.4 Mn
Concession Period (CP)	15 years from Appointed Date i.e. 09th November 2013
Trust's stake	100% economic ownership

Source: Investment Manager

3.18.2. The map below illustrates the location of the project and the corridor it covers:



Source: Investment Manager

3.18.3. The corridor forms a part of the existing road from bypass junction of Ashoknagar (kilometer 0/10) to Bangla Chauraha (kilometer 35.68) (approximately 35.68 kilometer), on the section of major district road in Madhya Pradesh.

Sr. No.	Salient Features	As per Site
1	Total Length	35.57 Km
2	Total Length of 2 Lane (Flexible)	33.77 Km
3	Total Length of 4 Lane (Flexible)	1.80 Km
4	Toll Plaza	1 No.
5	Bus Shelters	16 Nos.
6	Truck Lay Bays (Both sides)	2 Nos.
7	Major Junction	2 Nos.
8	Minor Junctions	9 Nos.
9	ROB	Nil
10	Major Bridges	1 No.
11	Minor Bridges	10 Nos.
12	Pipe Culverts	15 Nos.

- 13 Slab/Box Culverts
- 3.18.4. DBL was the original bidder for the Project SPVs, and was also responsible as the EPC contractor for the construction and development of each of the Projects. Pursuant to a term sheet dated 24th August 2017, master agreement dated 18th December 2017 and share acquisition agreements dated 26th March 2018, the Shrem group has acquired shareholding in the Project SPVs.
- 3.18.5. The O&M Contract for this project is signed between SPV, Project Manager and Dilip Buildcon Limited whereby DBL will be responsible for discharging all the O&M functions (routine operation and maintenance as well as major maintenance and repairs) required to be discharged under the Concession Agreement.
- 3.18.6. For DAVTL, physical site visit was carried out by my team on 18th March 2023. Refer below for pictures of the road stretch of the Project:





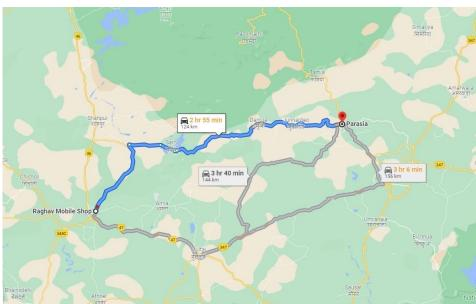
3.19. DBL Betul - Sarni Tollways Limited ("DBSTL")

3.19.1. Summary of details of DBSTL are as follows:

Parameters	Details
Total Length	373.30 Lane Kms
Nos. of Lanes	2
NH / SH	SH 43
State Covered	Madhya Pradesh
Area (Start and End)	Betul - Sarni
Project Cost	INR 324 Cr
PPP Model	DBFOT
Project Type	Toll + Annuity
Concession Granted by	MPRDC
COD Date	12 May 2015
Nos. of Annuities	26
Annuity Amount	INR 154.8 Mn
Concession Period (CP)	15 years from Appointed Date i.e. 07th April 2014
Trust's stake	100% economic ownership

Source: Investment Manager

3.19.2. The map below illustrates the location of the project and the corridor it covers:



Source: Investment Manager

3.19.3. The corridor forms a part of the existing road from kilometer 0.00 (Kamani Gate Betul) to kilometer 124.10 (approximately 124.10 kilometer) on the section of SH 43.

Sr. No.	Salient Features	As per Site
1	Two lane length with earthen shoulder	86.656 Km
2	Two lane with paved shoulder	27.51 Km
3	Four Lane	5.25 Km
4	Two lane Rigid Pavement	4.684 Km
5	Bypasses	Nil
6	Junctions	15 Nos.
7	Toll Plaza	2 Nos.
8	Bus Bays	22 Nos.

9	Truck Lay bye	2 Nos.
10	ROB	Nil
11	Major Bridges	9 Nos.
12	Minor Bridges	36 Nos.
13	Pipe Culverts	245 Nos.
14	Slab/Box Culverts	36 Nos.

- 3.19.4. DBL was the original bidder for the Project SPVs, and was also responsible as the EPC contractor for the construction and development of each of the Projects. Pursuant to a term sheet dated 24th August 2017, master agreement dated 18th December 2017 and share acquisition agreements dated 26th March 2018, the Shrem group has acquired shareholding in the Project SPVs.
- 3.19.5. The O&M Contract for this project is signed between SPV, Project Manager and Dilip Buildcon Limited whereby DBL will be responsible for discharging all the O&M functions (routine operation and maintenance as well as major maintenance and repairs) required to be discharged under the Concession Agreement.
- 3.19.6. For DSBTL, physical site visit was carried out by my team on 19th March 2023. Refer below for pictures of the road stretch of the Project:





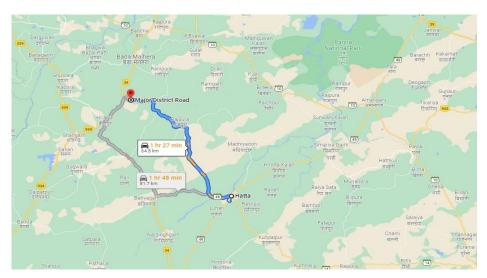
3.20. DBL Hata - Dargawon Tollways Limited ("DHDTL")

3.20.1. Summary of details of DHDTL are as follows:

Parameters	Details
Total Length	193.20 Lane Kms
Nos. of Lanes	2
NH / SH	SH 48
State Covered	Madhya Pradesh
Area (Start and End)	Hata - Dargawon
Project Cost	INR 101 Cr
PPP Model	DBFOT
Project Type	Toll + Annuity
Concession Granted by	MPRDC
COD Date	06 March 2017
Nos. of Annuities	26
Annuity Amount	INR 70.2 Mn
Concession Period (CP)	15 years from Appointed Date i.e. 10 th April 2016
Trust's stake	100% economic ownership

Source: Investment Manager

3.20.2. The map below illustrates the location of the project and the corridor it covers:




Source: Investment Manager

3.20.3. The corridor forms a part of the existing road from kilometer 0.00 (Damoh naka in Ilatta town) to kilometer 64.40 (at Dargawan Tiraha) (approximately 64.40 kilometer), section of the SH 48.

Sr. No.	Salient Features	As per Site
1	Total Length of 2 Lane (Flexible)	64.40 Kms.
2	Toll Plaza	1 No.
3	Bus Bays / Bus Shelters	14 Nos.
4	Truck Lay Bays	Nil
5	Major Junction	3 Nos.
6	Minor Junctions	11 Nos.
7	ROB	Nil
8	Major Bridges	02Nos.
9	Minor Bridges	15 Nos.
10	Pipe Culverts	74 Nos.
11	Slab/Box Culverts	20 Nos.

- 3.20.4. DBL was the original bidder for the Project SPVs, and was also responsible as the EPC contractor for the construction and development of each of the Projects. Pursuant to a term sheet dated 24th August 2017, master agreement dated 18th December 2017 and share acquisition agreements dated 26th March 2018, the Shrem group has acquired shareholding in the Project SPVs.
- 3.20.5. The O&M Contract for this project is signed between SPV, Project Manager and Dilip Buildcon Limited whereby DBL will be responsible for discharging all the O&M functions (routine operation and maintenance as well as major maintenance and repairs) required to be discharged under the Concession Agreement.
- 3.20.6. For DHDTL, physical site visit was carried out by my team on 20th March 2023. Refer below for pictures of the road stretch of the Project:





3.21. DBL Silwani - Sultanganj Tollways Limited ("DSSTL")

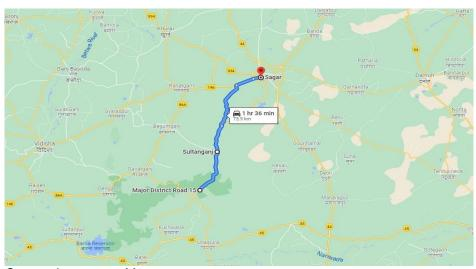
3.21.1. Summary of details of DSSTL are as follows:

Parameters	Details
Total Length	228 Lane Kms
Nos. of Lanes	2
NH / SH	SH 15
State Covered	Madhya Pradesh
Area (Start and End)	Silwani - Sultanganj
Project Cost	INR 134 Cr
PPP Model	DBFOT

Project Type	Toll + Annuity
Concession Granted by	MPRDC
COD Date	25 March 2013
Nos. of Annuities	26
Annuity Amount	INR 94.9 Mn
Concession Period (CP)	15 years from Appointed Date i.e. 27th February 2012
Trust's stake	100% economic ownership

Source: Investment Manager

3.21.2. The map below illustrates the location of the project and the corridor it covers:



Source: Investment Manager

3.21.3. The corridor forms a part of the existing road from kilometer 0.00 to kilometer 75.995 (approximately 76.00 kilometer) on the Silwani – Sultanganj – Jaisinghnagar - Sagar Road section of SH 15.

Sr. No.	Salient Features	As per Site
1	Total Length (Flexible)	75.995 Km
2	Two lanes with Paved Shoulder	3.700 Kms
3	Two lanes with Granular Shoulder	72.295 Kms
4	Reconstruction	75.995 Km
5	Realignment/Bypass	Nil
6	Toll Plaza	02 Nos.
7	Bus Bays / Bus Shelters	6 Nos.
8	Truck Lay Bays	Nil
9	Major Junction	3 Nos.
10	Minor Junctions	15 Nos.
11	ROB	Nil
12	Level Crossing	Nil
13	Major Bridges	01 No
14	Minor Bridges	17 Nos.
15	Box/ Slab Culverts	11 Nos.
16	Pipe Culverts	134 Nos.

3.21.4. DBL was the original bidder for the Project SPVs, and was also responsible as the EPC contractor for the construction and development of each of the Projects. Pursuant to a term sheet dated 24th August 2017, master agreement dated 18th December 2017 and share acquisition

- agreements dated 26th March 2018, the Shrem group has acquired shareholding in the Project SPVs.
- 3.21.5. The O&M Contract for this project is signed between SPV, Project Manager and Dilip Buildcon Limited whereby DBL will be responsible for discharging all the O&M functions (routine operation and maintenance as well as major maintenance and repairs) required to be discharged under the Concession Agreement.
- 3.21.6. For DSSTL, physical site visit was carried out by my team on 21st April 2023. Refer below for pictures of the road stretch of the Project:





3.22. DBL Sitamau- Suwasara Tollways Limited ("Sitamau")

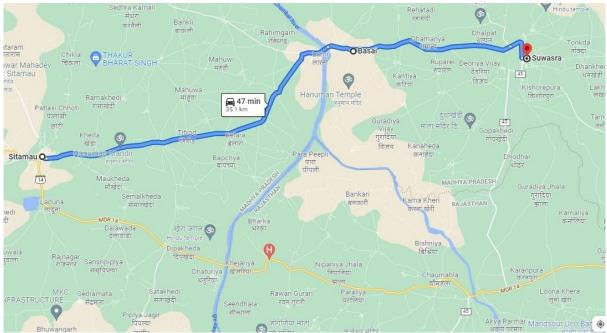
3.22.1. Summary of details of Sitamau are as follows:

Parameters	Details
Total Length	104.91 Lane Kms
Nos. of Lanes	2
NH / SH	NA (Major District Road)
State Covered	Madhya Pradesh
Area (Start and End)	Sitamau- Suwasara
Project Cost	INR 65 Cr
PPP Model	DBFOT
Project Type	Toll + Annuity

Concession Granted by	MPRDC
COD Date	28 March 2013
Nos. of Annuities	26
Annuity Amount	INR 36.9 Mn
Concession Period (CP)	15 years from Appointed Date i.e. 19th March 2012
Trust's stake	100% economic ownership
0 1 1 1 1 1 1 1 1	

Source: Investment Manager

3.22.2. The map below illustrates the location of the project and the corridor it covers:



Source: Investment Manager

3.22.3. The corridor forms a part of the existing road from kilometer 0/00 to kilometer 34/000 (approximately 34.97 kilometer) on the Sitamau – Basai - Suwasara section of major district road in Madhya Pradesh.

Sr. No.	Salient Features	As per Site
1	Total project length	34.959 Km
2	Four lane divided carriageway	0.550 Km
3	Two lane with paved shoulder	2.559 Km
4	Bypass realignment	0.200 Km
5	Intermediate lane with granular shoulder	31.650 Km
6	Rigid pavement-two lane with paved shoulder	2.109 Km
7	Flexible pavement	32.850 Km
8	Toll plaza	1 No.
9	Bus bays / Bus shelters	24 Nos.
10	Truck lay bays	
11	Major junction	1 No.
12	Minor Junctions	11 no.
13	Major Bridges	2 No.
14	Minor Bridges	7 No.
15	Pipe Culverts	25 Nos.
16	Slab/Box Culverts	5 Nos.

- 3.22.4. DBL was the original bidder for the Project SPVs, and was also responsible as the EPC contractor for the construction and development of each of the Projects. Pursuant to a term sheet dated 24th August 2017, master agreement dated 18th December 2017 and share acquisition agreements dated 26th March 2018, the Shrem group has acquired shareholding in the Project SPVs.
- 3.22.5. The O&M Contract for this project is signed between SPV, Project Manager and Dilip Buildcon Limited whereby DBL will be responsible for discharging all the O&M functions (routine operation and maintenance as well as major maintenance and repairs) required to be discharged under the Concession Agreement.
- 3.22.6. For Sitamau, physical site visit was carried out by my team on 21st April 2023. Refer below for pictures of the road stretch of the Project:





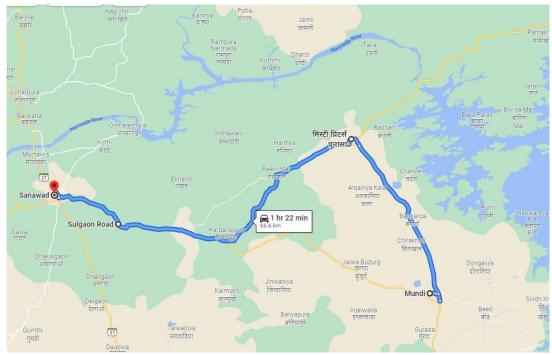
3.23. DBL Mundi - Sanawad Tollways Limited ("DMSTL")

3.23.1. Summary of details of DMSTL are as follows:

Parameters	Details
Total Length	202.89 Lane Kms
Nos. of Lanes	2
NH / SH	NA (Major District Road)
State Covered	Madhya Pradesh
Area (Start and End)	Mundi - Sanawad
Project Cost	INR 141 Cr
PPP Model	DBFOT
Project Type	Toll + Annuity
Concession Granted by	MPRDC
COD Date	15 May 2013
Nos. of Annuities	26
Annuity Amount	INR 82.8 Mn
Concession Period (CP)	15 years from Appointed Date
Concession rendu (OF)	i.e. 31st August 2012
Trust's stake	100% economic ownership

Source: Investment Manager

3.23.2. The map below illustrates the location of the project and the corridor it covers:



Source: Investment Manager

3.23.3. The corridor forms a part of the existing road from kilometer 0.00 (at Mundi) to kilometer 64.400 (at Sanawad town) (approximately 67.63 kilometer) on the Mundi – Punasa – Sulgaon - Sanawad section of the major district road in Madhya Pradesh.

Sr. No.	Salient Features	As per Site
1	Total Project Length	67.633 Km
2	Total Length of 2 Lane (Flexible)	65.397 Km
3	Total Length of 4 Lane (Flexible)	2.236 Km
4	Rigid Pavement	1.09 Km
5	Bypass/ Realignment	2.920Km./1.35 Km
6	Toll Plaza	1 No.

7	Bus Bays / Bus Shelters	56 nos.
8	Truck Lay Bays	Nil
9	Major Junction	1 No.
10	Minor Junctions	20 Nos.
11	ROB	Nil
12	Major Bridges	1 No.
13	Minor Bridges	24 Nos.
14	Pipe Culverts	88 Nos
15	Slab/Box Culverts	16 Nos

- 3.23.4. DBL was the original bidder for the Project SPVs, and was also responsible as the EPC contractor for the construction and development of each of the Projects. Pursuant to a term sheet dated 24th August 2017, master agreement dated 18th December 2017 and share acquisition agreements dated 26th March 2018, the Shrem group has acquired shareholding in the Project SPVs.
- 3.23.5. The O&M Contract for this project is signed between SPV, Project Manager and Dilip Buildcon Limited whereby DBL will be responsible for discharging all the O&M functions (routine operation and maintenance as well as major maintenance and repairs) required to be discharged under the Concession Agreement.
- 3.23.6. For DMSTL, physical site visit was carried out by my team on 21st April 2023. Refer below for pictures of the road stretch of the Project:





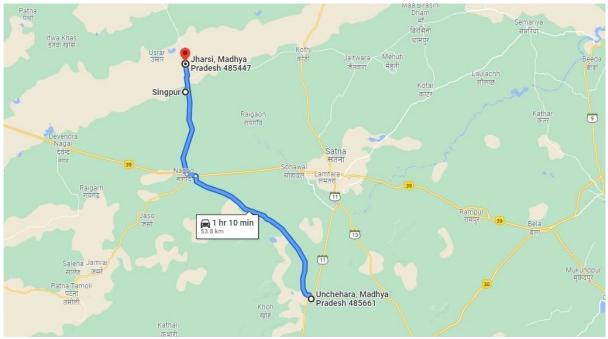
3.24. DBL Uchera - Nagod Tollways Limited ("DUNTL")

3.24.1. Summary of details of DUNTL are as follows:

Parameters	Details
Total Length	166.80 Lane Kms
Nos. of Lanes	2
NH / SH	SH 56
State Covered	Madhya Pradesh
Area (Start and End)	Uchera - Nagod
Project Cost	INR 116 Cr
PPP Model	DBFOT
Project Type	Toll + Annuity
Concession Granted by	MPRDC
Appointed Date	15 May 2014
Nos. of Annuities	26
Annuity Amount	INR 84.6 Mn
Concession Period (CP)	15 years from Appointed Date i.e. 20th November 2012
Trust's stake	100% economic ownership

Source: Investment Manager

3.24.2. The map below illustrates the location of the project and the corridor it covers:



Source: Investment Manager

3.24.3. The corridor forms a part of the existing road from kilometer 32.00 (near Nagod NH 75) to kilometer 87.00 (near Uttar Pradesh Border) including 1.70 kilometer Nagod bypass (approximately 55.60 kilometer) on the section of SH 56.

Sr. No.	Salient Features	As per Site
1	Length of 2-Lane without paved shoulder	50.100 Km
2	Length of 2-Lane with paved shoulder	2.600 Km
3	Length of 4-Lane road	1.2 Km
4	Length of Nagod Bypass	1.700 Km
5	Toll Plaza	1 No.
6	Bus Bays / Bus Shelters	7 Nos.

7	Truck Lay Bays	1 No.
8	Major Junction	4 Nos.
9	Minor Junctions	9 Nos.
10	Major Bridges	2 Nos.
11	Minor Bridges	10 Nos.
12	Box/Slab Culverts	30 Nos.
13	Pipe Culverts	92 Nos.

- 3.24.4. DBL was the original bidder for the Project SPVs, and was also responsible as the EPC contractor for the construction and development of each of the Projects. Pursuant to a term sheet dated 24th August 2017, master agreement dated 18th December 2017 and share acquisition agreements dated 26th March 2018, the Shrem group has acquired shareholding in the Project SPVs.
- 3.24.5. The O&M Contract for this project is signed between SPV, Project Manager and Dilip Buildcon Limited whereby DBL will be responsible for discharging all the O&M functions (routine operation and maintenance as well as major maintenance and repairs) required to be discharged under the Concession Agreement.
- 3.24.6. For DUNTL, physical site visit was carried out by my team on 19th March 2023. Refer below for pictures of the road stretch of the Project:





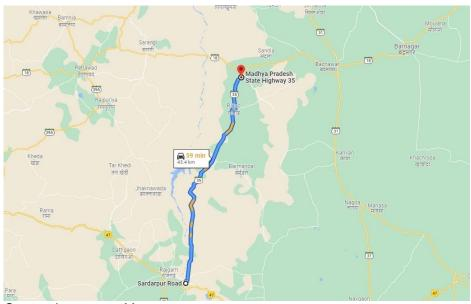
3.25. DBL Sardarpur Badnawar Tollways Limited ("DSBTL")

3.25.1. Summary of details of DSBTL are as follows:

Parameters	Details
Total Length	129 Lane Kms
Nos. of Lanes	2
NH / SH	SH 34
State Covered	Madhya Pradesh
Area (Start and End)	Sardarpur - Badnawar
Project Cost	INR 97 Cr
PPP Model	DBFOT
Project Type	Toll + Annuity
Concession Granted by	MPRDC
COD Date	09 June 2012
Nos. of Annuities	26
Annuity Amount	INR 47.1 Mn
Concession Period (CP)	15 years from Appointed Date i.e. 16th December 2011
Trust's stake	100% economic ownership

Source: Investment Manager

3.25.2. The map below illustrates the location of the project and the corridor it covers:



Source: Investment Manager

3.25.3. The corridor forms a part of the existing road from kilometer 0/00 to kilometer 43/300 (approximately 43.00 kilometer) on the Sardarpur - Badnawar Road section of SH 34.

Sr. No.	Salient Features	As per Site
1	Total Length of 2 Lane (Flexible)	42.976 Km
2	Widening	Nil
3	Reconstruction	42.976 Km
4	Realignment/Bypass	Nil
5	Toll Plaza	Km8+600
6	Bus Bays / Bus Shelters	16 Nos.
7	Truck Lay Bays	01 No.
8	Rest Areas	Nil
9	Major Junction	02 Nos.
10	Minor Junctions	12 Nos.

11	ROB/RUB	01 No.
12	Under Passes(VUP/PUP/FO)	Nil
13	Total Major Bridges	-
14	Total Minor Bridges	17 Nos.
15	Total Pipe Culverts	22 Nos.
16	Total Slab Culverts	24 Nos.

- 3.25.4. DBL was the original bidder for the Project SPVs, and was also responsible as the EPC contractor for the construction and development of each of the Projects. Pursuant to a term sheet dated 24th August 2017, master agreement dated 18th December 2017 and share acquisition agreements dated 26th March 2018, the Shrem group has acquired shareholding in the Project SPVs.
- 3.25.5. The O&M Contract for this project is signed between SPV, Project Manager and Dilip Buildcon Limited whereby DBL will be responsible for discharging all the O&M functions (routine operation and maintenance as well as major maintenance and repairs) required to be discharged under the Concession Agreement.
- 3.25.6. For DSBTL, physical site visit was carried out by my team on 21st April 2023. Refer below for pictures of the road stretch of the Project:





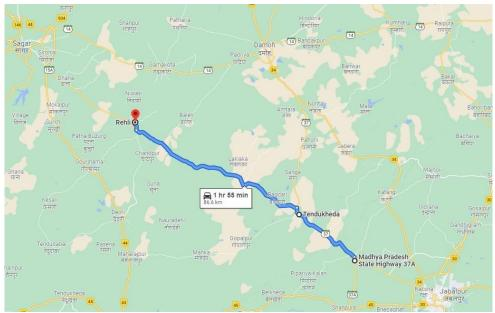
3.26. DBL Patan Rehli Tollways Limited ("DPRTL")

3.26.1. Summary of details of DPRTL are as follows:

Parameters	Details
Total Length	259.80 Lane Kms
Nos. of Lanes	2
NH / SH	SH 15
State Covered	Madhya Pradesh
Area (Start and End)	Patan - Rehli
Project Cost	INR 262 Cr
PPP Model	DBFOT
Project Type	Toll + Annuity
Concession Granted by	MPRDC
COD Date	31 March 2017
Nos. of Annuities	26
Annuity Amount	INR 176.4 Mn
Concession Period (CP)	15 years from Appointed Date i.e. 10 th April 2016
Trust's stake	100% economic ownership

Source: Investment Manager

3.26.2. The map below illustrates the location of the project and the corridor it covers:



Source: Investment Manager

3.26.3. The corridor forms a part of the existing road from kilometer 31/10 of SH 15 Rehli – Gorjhamar - Patan Chok and cross the junction of kilometer 113/00 of Rehli Gourjhamar SH 15 including bypass of Rehli which is about 4.4 kilometer and terminated at kilometer 38/10 (approximately 86.60 kilometer) on the section of SH 15.

	<u>'</u>	
Sr. No.	Salient Features	As per Site
1	Total Length of Stretch	86.600 Kms
1a	Built-up Location (4-Lane)	2.200 Kms
1b	Built-up Location (2-Lane with Paved Shoulder)	4.600 Kms
1c	Forest Area (Single Lane)	21.400 Kms
1d	Two Lane with Granular Shoulder including Bypass	58.400 Kms
2	Toll Plaza	02 Nos.
3	Bus Bays / Bus Shelters	16 Nos.

4	Truck Lay Bays	Nil
5	Major Junction	06 Nos.
6	Minor Junctions	14 Nos.
7	ROB	Nil
8	Major Bridges	05 Nos.
9	Minor Bridges	19 Nos.
10	Box/Slab Culverts	20 Nos.
11	Pipe Culverts	86 Nos.
12	CUP	4 Nos.

- 3.26.4. DBL was the original bidder for the Project SPVs, and was also responsible as the EPC contractor for the construction and development of each of the Projects. Pursuant to a term sheet dated 24th August 2017, master agreement dated 18th December 2017 and share acquisition agreements dated 26th March 2018, the Shrem group has acquired shareholding in the Project SPVs.
- 3.26.5. The O&M Contract for this project is signed between SPV, Project Manager and Dilip Buildcon Limited whereby DBL will be responsible for discharging all the O&M functions (routine operation and maintenance as well as major maintenance and repairs) required to be discharged under the Concession Agreement.
- 3.26.6. For DPRTL, physical site visit was carried out by my team on 21st April 2023. Refer below for pictures of the road stretch of the Project:





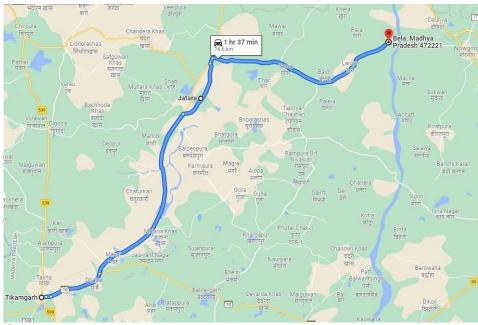
3.27. DBL Tikamgarh - Nowgaon Tollways Limited ("DTNTL")

3.27.1. Summary of details of DTNTL are as follows:

Parameters	Details
Total Length	229.20 Lane Kms
Nos. of Lanes	2
NH / SH	SH -10 and NH -76
State Covered	Madhya Pradesh
Area (Start and End)	Tikamgarh - Nowgaon
Project Cost	INR 130 Cr
PPP Model	DBFOT
Project Type	Toll + Annuity
Concession Granted by	MPRDC
COD Date	26 May 2015
Nos. of Annuities	26
Annuity Amount	INR 89.1 Mn
Concession Period (CP)	15 years from Appointed Date i.e. 8 th August 2014
Trust's stake	100% economic ownership

Source: Investment Manager

3.27.2. The map below illustrates the location of the project and the corridor it covers:



Source: Investment Manager

3.27.3. The corridor forms a part of the existing road from Y-junction in kilometer 10/8 at Tikamgarh-Malehra road (SH 10) to kilometer 107 of Jhansi-Nowgaon (NH 76) (approximately 76.40 kilometer), the section of major district road in Madhya Pradesh.

Sr. No.	Salient Features	As per Site
1	Total Length	77.515 km
2	Length of 2-Lane with earthen shoulder	64.115 km
3	Length of 2-Lane with paved shoulder	10.000 Km
4	Length of 4-Lane road	3.400 Km

5	Length of Jatara Bypass	8.400 Km
6	Toll Plaza	2 Nos.
7	Bus Shelters	8 No
8	Truck Lay Bays	Nil
9	Major Junction	6 Nos.
10	Minor Junctions	14 Nos.
11	Major Bridges	3 Nos.
12	Minor Bridges	12 Nos.
13	Box/Slab Culverts	36 Nos.
14	Pipe Culverts	60 Nos.

- 3.27.4. DBL was the original bidder for the Project SPVs, and was also responsible as the EPC contractor for the construction and development of each of the Projects. Pursuant to a term sheet dated 24th August 2017, master agreement dated 18th December 2017 and share acquisition agreements dated 26th March 2018, the Shrem group has acquired shareholding in the Project SPVs.
- 3.27.5. The O&M Contract for this project is signed between SPV, Project Manager and Dilip Buildcon Limited whereby DBL will be responsible for discharging all the O&M functions (routine operation and maintenance as well as major maintenance and repairs) required to be discharged under the Concession Agreement.
- 3.27.6. For DTNTL, physical site visit was carried out by my team on 19th March 2023. Refer below for pictures of the road stretch of the Project:





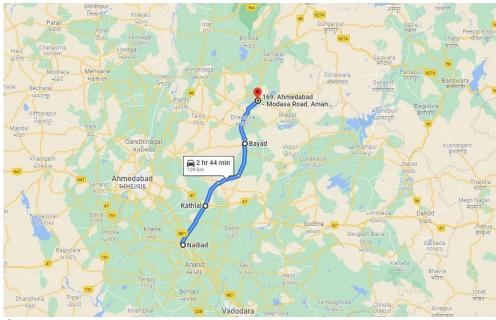
3.28. DBL Nadiad Modasa Tollways Limited ("DNMTL")

3.28.1. Summary of details of DNMTL are as follows:

Parameters	Details
Total Length	325.20 Lane Kms
Nos. of Lanes	2
NH / SH	SH 59
State Covered	Gujarat
Area (Start and End)	Nadiad - Modasa
Project Cost	INR 207 Cr
PPP Model	DBFOT
Project Type	Annuity
Concession Granted by	GSRDC
COD Date	31 December 2013
Nos. of Annuities	24
Annuity Amount	INR 174.6 Mn
Concession Period (CP)	14 years from Appointed date i.e. 03 rd July 2012
Trust's stake	100% economic ownership

Source: Investment Manager

3.28.2. The map below illustrates the location of the project and the corridor it covers:



Source: Investment Manager

3.28.3. The corridor forms a part of section Nadiad – Madhudha – Kathial – Kapadwanj – Bayad - Modasa from kilometer 0.60 to kilometer 109.00 on SH 59.

Sr. No.	Salient Features	As per Site
1	Total Length of 2 Lane Road	101.030 Kms
2	Total Length of 4 Lane Road	7.370 Kms.
3	Length of Project Highway in Widening	Nil
4	Length of Realignment/Bypass	4.400 Kms.
5	Number of Toll Plazas	1 No.
6	Number of Bus Shelters	36 Nos.
7	Number of Truck Lay Bays	0 Nos.
8	Number of Major Junction	9 Nos.

9	Number of Minor Junctions	58 Nos.	
10	Number of ROB structures	Nil	
11	Number of Bypasses	1 No.	
12	Number of Major Bridges (Retain & Repair)	7 Nos.	
13	Number of Minor Bridges	14 Nos.	
14	Number of Box/Slab Culverts	32 Nos.	
15	Number of Pipe Culverts	72 Nos.	

- 3.28.4. DBL was the original bidder for the Project SPVs, and was also responsible as the EPC contractor for the construction and development of each of the Projects. Pursuant to a term sheet dated 24th August 2017, master agreement dated 18th December 2017 and share acquisition agreements dated 26th March 2018, the Shrem group has acquired shareholding in the Project SPVs.
- 3.28.5. The O&M Contract for this project is signed between SPV, Project Manager and Dilip Buildcon Limited whereby DBL will be responsible for discharging all the O&M functions (routine operation and maintenance as well as major maintenance and repairs) required to be discharged under the Concession Agreement.
- 3.28.6. For DNMTL, physical site visit was carried out by my team on 19th March 2023. Refer below for pictures of the road stretch of the Project:





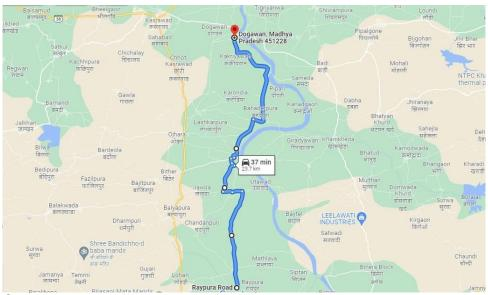
3.29. DBL Bankhlafata - Dogawa Tollways Limited ("DBDTL")

3.29.1. Summary of details of DBDTL are as follows:

Parameters	Details
Total Length	196.20 Lane Kms
Nos. of Lanes	2
NH / SH	NA (Major District Road)
State Covered	Madhya Pradesh
Area (Start and End)	Bankhlafata - Dogawa
Project Cost	INR 118 Cr
PPP Model	DBFOT
Project Type	Annuity
Concession Granted by	MPRDC
COD Date	31 March 2014
Nos. of Annuities	26
Annuity Amount	INR 99 Mn
Concession Period (CP)	15 years from Appointed Date i.e. 14th August 2013
Trust's stake	100% economic ownership

Source: Investment Manager

3.29.2. The map below illustrates the location of the project and the corridor it covers:



Source: Investment Manager

3.29.3. The corridor forms a part of the existing three major district roads under package - I comprising (i) Bankhalafata – Dogawa – via – Borawa - Savardevala (23.67 kilometer); (ii) Punasa – Mundi -Singhaji (thermal power plant) and Singhaji bridge approach road (13.30 kilometer); and (iii) Beed – Mundi – Devala – Khutala – Attoot - NVDA (28.43 kilometer) (total length of 65.40 kilometer).

	<u>'</u>	
Sr. No.	Salient Features	As per Site
1	Total Length of Project	65.4 Kms.
2	Total Length of 2 Lane(Flexible)	60.708 Kms
3	Total Length of 2 Lane (Rigid)	4.69 Kms.
4	Toll Plaza	Nil
5	Bus Bays / Bus Shelters	48 Nos.

6	Truck Lay Bays	Nil
7	Major Junction	7 Nos.
8	Minor Junctions	25 Nos.
9	ROB	Nil
10	Major Bridges	3 Nos.
11	Min an Dridena	40 M
1.1	Minor Bridges	13 Nos.
12	Pipe Culverts	96 Nos.

- 3.29.4. DBL was the original bidder for the Project SPVs, and was also responsible as the EPC contractor for the construction and development of each of the Projects. Pursuant to a term sheet dated 24th August 2017, master agreement dated 18th December 2017 and share acquisition agreements dated 26th March 2018, the Shrem group has acquired shareholding in the Project SPVs.
- 3.29.5. The O&M Contract for this project is signed between SPV, Project Manager and Dilip Buildcon Limited whereby DBL will be responsible for discharging all the O&M functions (routine operation and maintenance as well as major maintenance and repairs) required to be discharged under the Concession Agreement.
- 3.29.6. For DBDTL, physical site visit was carried out by my team on 20th March 2023. Refer below for pictures of the road stretch of the Project:





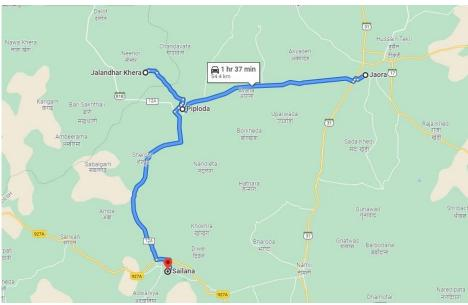
3.30. DBL Jaora - Sailana Tollways Limited ("DJSTL")

3.30.1. Summary of details of DJSTL are as follows:

Parameters	Details
Total Length	263.31 Lane Kms
Nos. of Lanes	2
NH / SH	SH 31 and SH 27
State Covered	Madhya Pradesh
Area (Start and End)	Jaora - Sailana
Project Cost	INR 136 Cr
PPP Model	DBFOT
Project Type	Annuity
Concession Granted by	MPRDC
COD Date	09 May 2014
Nos. of Annuities	26
Annuity Amount	INR 120.6 Mn
Concession Period (CP)	15 years from Appointed Date i.e. 29th June 2013
Trust's stake	100% economic ownership

Source: Investment Manager

3.30.2. The map below illustrates the location of the project and the corridor it covers:



Source: Investment Manager

3.30.3. The corridor forms a part of the existing four major district roads under package - IV comprising (i) Jaora - Piplodha - Jalandharkheda and Piploda - Sailana (42.27 kilometer); (ii) Raipururiya - Petlabad - Bamniya (18.18 kilometer); (iii) Jawad - Khoh (21.07 kilometer); and (iv) Soyat - Pidawa (6.25 kilometer) (total length of 87.77 kilometer).

Sr. No.	Salient Features	As per Site
	Jaora-Piplodha-Jalandharkheda and Piploda-Sailana - SH-31	
1	Total Project Length	42.235 kms.
2	Rigid Pavement	2.622 Kms
3	Bypass/ Realignment	0.00 Kms / 0.770 Kms
4	Toll Plaza	-
5	Bus Bays / Bus Shelters	36

6	Truck Lay Bays	_
7	Major Junction	2
8	Minor Junctions	14
9	ROB	
10	Major Bridges	_
11	Minor Bridges	4
11	Pipe Culverts	35
12	Slab/Box Culverts	17
	Total Culverts	52
	Raipururiya-Petlabad-Bamniya	
1	Total Project Length	18.400 kms
2	Rigid Pavement	-
3	Bypass/ Realignment	-
4	Toll Plaza	-
5	Bus Bays / Bus Shelters	18
6	Truck Lay Bays	-
7	Major Junction	1
8	Minor Junctions	10
9	ROB	-
10	Major Bridges	_
11	Minor Bridges	3
- ' '	Pipe Culverts	33
12	Slab/Box Culverts	9
	Total Culverts	42
	Neemuch - Jawad - Khoh - Nayagaon	
1	Total Project Length	21.030 kms
2	Rigid Pavement	-
3	Bypass/ Realignment	-
4	Toll Plaza	-
5	Bus Bays / Bus Shelters	10
6	Truck Lay Bays	-
7	Major Junction	2
8	Minor Junctions	11
9	ROB	-
10	Major Bridges	-
11	Minor Bridges	3
	Pipe Culverts	12
12	Slab/Box Culverts	7
	Total Culverts	19
	Soyat - Pidawa - SH-27	
1	Total Project Length	6.300 Kms
2	Rigid Pavement	-
3	Bypass/ Realignment	-
4	Toll Plaza	-
5	Bus Bays / Bus Shelters	1
6	Truck Lay Bays	-
7	Major Junction	-
8	Minor Junctions	1
9	ROB	-
10	Major Bridges	-
11	Minor Bridges	-
	Pipe Culverts	9
12	Slab/Box Culverts	0
0	Total Culverts	9
SOURCO!	Investment Manager	

- 3.30.4. DBL was the original bidder for the Project SPVs, and was also responsible as the EPC contractor for the construction and development of each of the Projects. Pursuant to a term sheet dated 24th August 2017, master agreement dated 18th December 2017 and share acquisition agreements dated 26th March 2018, the Shrem group has acquired shareholding in the Project SPVs.
- 3.30.5. The O&M Contract for this project is signed between SPV, Project Manager and Dilip Buildcon Limited whereby DBL will be responsible for discharging all the O&M functions (routine operation and maintenance as well as major maintenance and repairs) required to be discharged under the Concession Agreement.
- 3.30.6. For DJSTL, physical site visit was carried out by my team on 21st March 2023. Refer below for pictures of the road stretch of the Project:

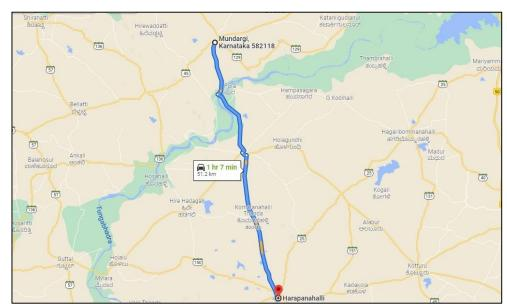




3.31. DBL Mundargi Harapanahalli Tollways Limited ("DMHTL")

3.31.1. Summary of details of DMHTL are as follows:

Parameters	Details
Total Length	153.63 Lane Kms
Nos. of Lanes	2
NH / SH	SH 45 and SH 47
State Covered	Karnataka
Area (Start and End)	Mundargi - Harapanahalli
Project Cost	INR 179 Cr
PPP Model	DBFOT
Project Type	Annuity
Concession Granted by	KRDC
COD Date	05 February 2018
Nos. of Annuities	16
Annuity Amount	INR 177.3 Mn
Concession Period (CP)	10 years from Appointed Date i.e. 29th September 2016
Trust's stake	100% economic ownership



3.31.2. The map below illustrates the location of the project and the corridor it covers:

Source: Investment Manager


3.31.3. The corridor forms a part of the existing State Highway from Mundargi – Hadagali - Harapanahalli (approximate length 51.21 kilometer).

Sr. No.	Salient Features	As per Site
1	Length of 2-Lane with paved and earthen shoulder	42.90 Kms.
1a	Length of 2-Lane with paved shoulder	5.12 Kms
1b	Length of 4-Lane road	3.18 Kms.
2	Toll Plaza	SH:45-Km.7+900 SH:47-Km.24+200
3	Bus Bays / Bus Shelters	1 Nos. & 2 Nos. not constructed due to LA issue
4	Truck Lay Bays	0 No.
5	Major Junction	10 Nos.
6	Minor Junctions	20 Nos.
7	RUB/ROB	Nil
8	Level Crossing	Nil
9	Bypass	Nil
10	Length of the Bypass	-
11	Major Bridges	1 Nos.
12	Minor Bridges	11 Nos.
13	Causeway	0 Nos.
14	Box/Slab Culverts	19 Nos.
15	Pipe Culverts	65 Nos.

- 3.31.4. DBL was the original bidder for the Project SPVs, and was also responsible as the EPC contractor for the construction and development of each of the Projects. Pursuant to a term sheet dated 24th August 2017, master agreement dated 18th December 2017 and share acquisition agreements dated 26th March 2018, the Shrem group has acquired shareholding in the Project SPVs.
- 3.31.5. The O&M Contract for this project is signed between SPV, Project Manager and Dilip Buildcon Limited whereby DBL will be responsible for discharging all the O&M functions (routine operation

and maintenance as well as major maintenance and repairs) required to be discharged under the Concession Agreement.

3.31.6. For DMHTL, physical site visit was carried out by my team on 19th March 2023. Refer below for pictures of the road stretch of the Project:





3.32. DBL Hassan Periyapatna Tollways Limited ("DHPTL")

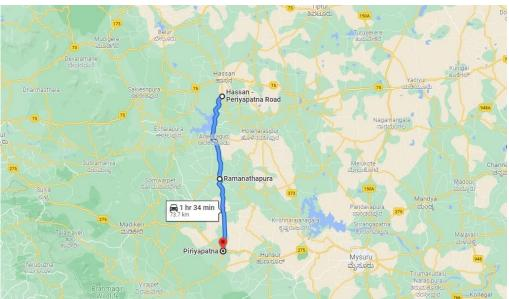
3.32.1. Summary of details of DHPTL are as follows:

Parameters	Details
Total Length	221.07 Lane Kms
Nos. of Lanes	2
NH / SH	SH-21
State Covered	Karnataka
Area (Start and End)	Hassan - Periyapatna
Project Cost	INR 255 Cr
PPP Model	DBFOT
Project Type	Annuity
Concession Granted by	KRDC
COD Date	28 February 2018
Nos. of Annuities	16
Annuity Amount	INR 262.8 Mn

Concession Period (CP)	10 years from Appointed Date i.e. 29th September 2016
Trust's stake	100% economic ownership

Source: Investment Manager

3.32.2. The map below illustrates the location of the project and the corridor it covers:



Source: Investment Manager

3.32.3. The corridor forms a part of the existing State Highway from Hassan-Ramanathapura-Periyapatna (approximate length of 73.69 kilometer).

Sr. No.	Salient Features	As per Site
1	Total Length of 2 Lane (Flexible)	71.080 Km
2	Total Length of 4 Lane (Flexible)	2.610 Km
3	Toll Plaza	3 Nos.
4	Bus Bays	24 Nos
5	Bus Shelters	21 Nos
6	Truck Lay Bays	Nil
7	Major Junction	5 Nos.
8	Minor Junctions	57 Nos.
9	Total Major Bridges	1 Nos.
10	Total Minor Bridges	13 Nos.
11	Total Pipe Culverts	139 Nos.
12	Total Box/ Slab Culverts	53 Nos.
13	Total Length of Drain	33,335 m

- 3.32.4. DBL was the original bidder for the Project SPVs, and was also responsible as the EPC contractor for the construction and development of each of the Projects. Pursuant to a term sheet dated 24th August 2017, master agreement dated 18th December 2017 and share acquisition agreements dated 26th March 2018, the Shrem group has acquired shareholding in the Project SPVs.
- 3.32.5. The O&M Contract for this project is signed between SPV, Project Manager and Dilip Buildcon Limited whereby DBL will be responsible for discharging all the O&M functions (routine operation and maintenance as well as major maintenance and repairs) required to be discharged under the Concession Agreement.

3.32.6. For DHPTL, physical site visit was carried out by my team on 18th March 2023. Refer below for pictures of the road stretch of the Project:

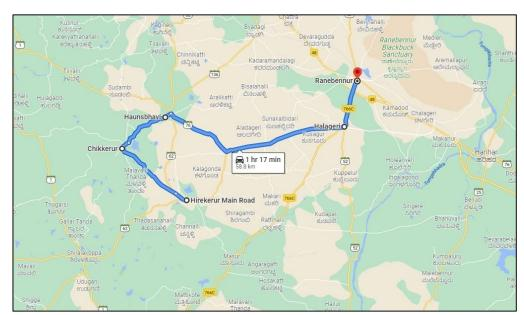




3.33. DBL Hirekerur Ranibennur Tollways Limited ("DHRTL")

3.33.1. Summary of details of DHRTL are as follows:

Parameters	Details
Total Length	167.07 Lane Kms
Nos. of Lanes	2
NH / SH	SH 62 and SH -76 and SH-57
State Covered	Karnataka
Area (Start and End)	Hirekerur - Ranibennur
Project Cost	INR 198 Cr
PPP Model	DBFOT
Project Type	Annuity
Concession Granted by	KRDC
COD Date	24 February 2018
Nos. of Annuities	16
Annuity Amount	INR 196.2 Mn
Concession Period (CP)	10 years from Appointed Date i.e. 29th September 2016
Trust's stake	100% economic ownership



3.33.2. The map below illustrates the location of the project and the corridor it covers:

Source: Investment Manager

3.33.3. The corridor forms a part of the existing State Highway from Hirekerur - Ranibennur (approximate length 55.69 kilometers).

Sr. No.	Salient Features	As per Site
1	Total Length of 2-Lane with paved & earthen shoulder	47.30 Kms.
2	Length of 2-Lane with paved shoulder	9.1 Kms
3	Length of 4-Lane road	0.0 Kms
4	Toll Plaza	1. Km. 19+050 (SH:76 Km.153+900) 2. Km. 43+660) (SH:62 Km.32+300)
5	Bus Bays / Bus Shelters	8 Nos both Bus shelters and Bus bays completed. 6Nos only bus bays completed. 8Nos descoped.
6	Truck Lay Bays	Nil
7	Major Junction	9 Nos.
8	Minor Junctions	21 Nos.
9	RUB/ROB	Nil
10	Level Crossing	Nil
11	Bypass	1.992
12a	Realignment	Km.14+246- Km14+366(0.120Kms)
12b	Realignment	Km.15+000 to 15+120(0.120Kms)
13	Major Bridges	0 Nos.
14	Minor Bridges	11
15	Causeway	0 Nos.
16	Box/Slab Culverts	18 Nos.
17	Pipe Culverts	76 Nos.

3.33.4. DBL was the original bidder for the Project SPVs, and was also responsible as the EPC contractor for the construction and development of each of the Projects. Pursuant to a term sheet dated 24th August 2017, master agreement dated 18th December 2017 and share acquisition

- agreements dated 26th March 2018, the Shrem group has acquired shareholding in the Project SPVs.
- 3.33.5. The O&M Contract for this project is signed between SPV, Project Manager and Dilip Buildcon Limited whereby DBL will be responsible for discharging all the O&M functions (routine operation and maintenance as well as major maintenance and repairs) required to be discharged under the Concession Agreement.
- 3.33.6. For DHRTL, physical site visit was carried out by my team on 20th March 2023. Refer below for pictures of the road stretch of the Project:





3.34. Jalpa Devi Tollways Limited ("JDTL")

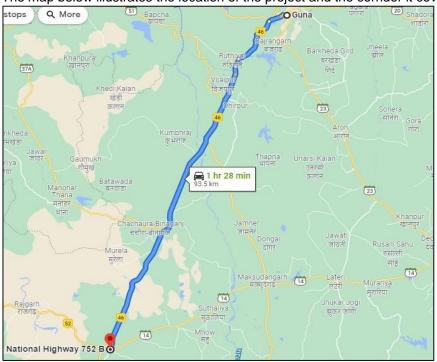
3.34.1. Summary of details of JDTL are as follows:

Parameters	Details
Total Length	506.70 Lane Kms
Nos. of Lanes	4
NH / SH	NH 3
State Covered	Madhya Pradesh
Area (Start and End)	Guna – Biaora
Project Cost	INR 901 Cr
PPP Model	DBFOT
Project Type	Toll

Concession Granted by	NHAI
COD Date	18 June 2018
Concession Period (CP)	26 years from Appointed Date i.e. 7 th September 2016
Concession End Date	6 September 2042
Trust's stake	100% economic ownership

Source: Investment Manager

3.34.2. The map below illustrates the location of the project and the corridor it covers:



Source: Investment Manager

3.34.3. The corridor forms a part of the existing NH 3 from kilometer 332.100 to kilometer 426.100 (approximately 93.500 kilometer) on the Guna-Biaora section of NH 3. Post the introduction of road, the time taken to cover this length of ~93.5 km has reduced from 5 hours to 1.5 hours.

Sr. No.	Salient Features	As per Site
1	Length of 4-Lane road	93.57 km
2	Service Road	23.90 Km
3	No and Length of Bypass	2 Nos., 7.95 Km
4	Toll Plaza	2 Nos.
5	Bus Bays / Bus Shelters	44 Nos.
6	Truck Lay Bays	4 Nos.
7	Rest Area	1 No.
8	Major Junction	7 Nos.
9	Minor Junctions	34 Nos.
10	Major Bridges	4 Nos.
11	Minor Bridges	34 Nos.
12	Box/Slab Culverts	18 Nos.
13	Pipe Culverts	84 Nos.
14	Flyovers	2 Nos.
15	Foot Over Bridge	2 Nos.
16	Public Under Pass/ Covered Under Pas	8 Nos
17	Vehicle Under Pass	4 Nos

- 3.34.4. DBL was the original bidder for the Project SPVs, and was also responsible as the EPC contractor for the construction and development of each of the Projects. Pursuant to a term sheet dated 24th August 2017, master agreement dated 18th December 2017 and share acquisition agreements dated 26th March 2018, the Shrem group has acquired shareholding in the Project SPVs.
- 3.34.5. The O&M Contract for this project is signed between SPV, Project Manager and Dilip Buildcon Limited whereby DBL will be responsible for discharging all the O&M functions (routine operation and maintenance as well as major maintenance and repairs) required to be discharged under the Concession Agreement.
- 3.34.6. For JDTL, physical site visit was carried out by my team on 21st April 2023. Refer below for pictures of the road stretch of the Project:





3.35. Suryavanshi Infrastructure Private Limited ("SUIPL")

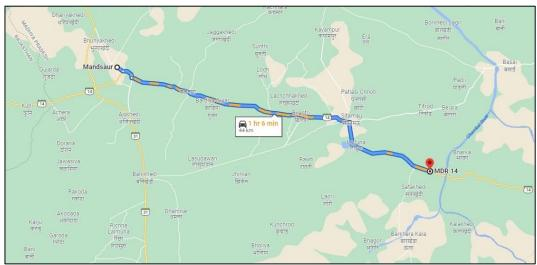
3.35.1. Summary of details of SUIPL are as follows:

Parameters	Details
Total Length	132 Lane Kms
Nos. of Lanes	2
NH / SH	SH 59
States Covered	Madhya Pradesh
Area (Start and End)	Mandsaur – Dipakheda
Project Cost	INR 29 Cr
PPP Model	DBFOT

Project Type	Toll
Concession Granted by	MPRDC
COD Date	05 February 2009
Concession Period (CP)	25 years from Appointed Date i.e. 27th November 2017
Concession End Date	30 March 2033
Trust's stake	100% economic ownership

Source: Investment Manager

3.35.2. The map below illustrates the location of the project and the corridor it covers:



Source: Investment Manager

3.35.3. The corridor forms a part of Mandsaur - Sitamau section from existing kilometer stone 18 and ends at the existing kilometer stone 62 at Chambal River (Rajasthan border) (total 44 kilometer) on SH 14.

Sr. No.	Salient Features	As per Site
1	Total Length of Intermediate (Flexible)	43 Km
2	Total Length of 5.5 to 7m wide (Flexible)	1 Km
3	Toll Plaza	1 No.
4	Bus Shelters	Nil
5	Truck Lay Bays (Both sides)	Nil
6	Major/Minor Junction	13 Nos.
7	ROB	Nil
8	Major Bridges	1 No.
9	Minor Bridges	4 Nos.
10	Pipe Culverts	27 Nos.
11	Slab Culverts	15 Nos.

- 3.35.4. DBL was the original bidder for the Project SPVs, and was also responsible as the EPC contractor for the construction and development of each of the Projects. Pursuant to a term sheet dated 24th August 2017 master agreement dated 18th December 2017 and share acquisition agreements dated 26th March 2018, the Shrem group has acquired shareholding in the Project SPVs.
- 3.35.5. The O&M Contract for this project is signed between SPV, Project Manager and Dilip Buildcon Limited whereby DBL will be responsible for discharging all the O&M functions (routine operation and maintenance as well as major maintenance and repairs) required to be discharged under the Concession Agreement.
- 3.35.6. For SUIPL, physical site visit was carried out by my team on 21st April 2023. Refer below for pictures of the road stretch of the Project:





<<This space is intentionally left blank>>

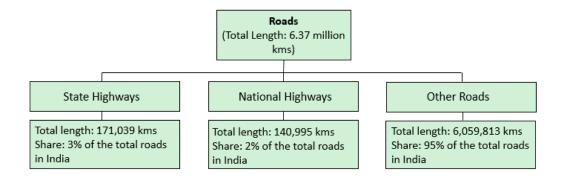
4. Overview of the Industry

4.1 Introduction

- 4.1.1 The road infrastructure is an important determinant of economic growth in India and it plays a significant role in the economy's overall development process.
- 4.1.2 Creation and operation of quality road infrastructure continue to be major requirements for enabling overall growth and development of India in a sustained manner.
- 4.1.3 Bridging of existing infrastructure gaps and creating additional facilities to cater to the increasing population are equally important. Apart from providing connectivity in terms of enabling movement of passengers and freight, roads act as force multipliers in the economy.
- 4.1.4 Further, roads play a significant role in times of natural calamities, wars and other such events in terms of timely evacuation of the impacted population, carriage of relief material and other associated movements. Government takes cognisance of this requirement and road infrastructure remains to be a focus area.

4.2 Road Network in India

4.2.1 India has the second largest road network in the world, spanning over 6.37 million kms. Over 64.5% of all goods in the country are transported through roads, while 90% of the total passenger traffic uses road network to commute.



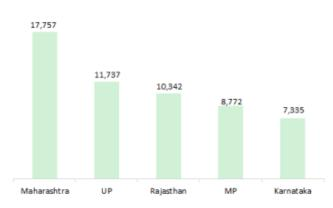
Source: IBEF Roads Report, November 2022

4.2.2 Out of this around 1.41 lakh km are National Highways ("NHs"). Significantly, NHs constitute around 2 per cent of the total road network in the country but carry about 40% of the road traffic. The density of India's highway network at 1.89 km of roads per square kilometer of land – is similar to that of the France (1.98) and much greater than China's (0.49) or USA's (0.68).

4.3 Government Agencies for Road Development

- 4.3.1 The Ministry of Road Transport & Highway ("**MoRTH**") is responsible for development of Road Transport and Highways in general and construction & maintenance of National Highways.
- 4.3.2 The National Highways Authority of India ("**NHAI**") is an autonomous agency of the Government of India, set up in 1988 and is responsible for implementation of National Highways Development Project ("**NHDP**").
- 4.3.3 The NHDP in the context of NHs is nearing completion- in seven phases. Later, the other highway development programmes like Special Accelerated Road Development Programme for Development of Road Network in North Eastern States (SARDP- NE) and National Highways Interconnectivity Improvement Project (NHIIP) were also taken up by MoRTH. Further, Bharatlmala Pariyojana is ongoing. For majority of the projects under NHDP and Bharatmala Pariyojana, NHAI is the implementation agency. Other NH related programmes/works are being implemented through agencies like National Highways Infrastructure Development Corporation

- Limited (NHIDCL), State Public Works Departments (PWDs), State Road Development Corporations and the Border Road Organization.
- 4.3.4 Roads in the jurisdiction of state governments are under different categories like State Highways ("SHs") and Major District Roads. They are being developed/ upgraded through State PWDs and State Road Development Corporations. Pradhan Mantri Gramm Sadak Yojana is being implemented for rural roads through the Ministry of Rural Affairs with active participation by state governments. Further, roads within urban areas are maintained/ developed mostly with PWDs and Urban Local Bodies.
- 4.3.5 State Governments have a significant role to play in developing the SHs, Major District Roads, Other District Roads to ensure the last mile connectivity. States have varying levels of maturity in terms of road infrastructure development due to issues such as inadequate identification and prioritization of projects, funding shortfall, limited institutional capacity to implement projects, etc.



Top 5 states by length of NHs in India (in Km)

Source: MoRTH, Government of India.

4.4 Trend of Road and Highways Construction

- 4.4.1 The length of National Highways awarded has almost doubled in the years FY15 to FY18 compared to FY11 to FY14. Length of NHs constructed has increased by 70% during the same period. This pace is expected to gain further ground, with the ambitious targets set by the ministry and the implementation of the Bharatmala Pariyojana as MORTH is planning to construct around 83,677 km of national highways at an estimated cost of Rs 10.63 trillion (US\$ 130 billion) after factoring in cost escalations up to December 2021.
- 4.4.2 India has become the fastest highway developer in the world with 28.64 kms of highways built each day in 2021-22 and plans to construct 18,000 kilometres of national highways in 2022-23 at a record speed of 50 kms per day.
- 4.4.3 Under the Union Budget 2022-23, the Government of India has allocated Rs. 199,107 crore (US\$ 26.04 billion) to the Ministry of Road Transport and Highways.
- 4.4.4 The GST on construction equipment has been reduced to 18% from 28%, which is expected to give a boost to infrastructure development in the country.
- 4.4.5 The NHDP is a program to upgrade, rehabilitate and widen major highways in India to a higher standard. The project was started in 1998 to be implemented in 7 phases.
- 4.4.6 With the launch of Bharatmala project, 10,000 km of highway construction left under NHDP was merged with Phase I of the Bharatmala project.
- 4.4.7 The Indian government launched Gati Shakti-National Master Plan, which has consolidated a list of 81 high impact projects, out of which road infrastructure projects were the top priority. The major highway projects include the Delhi-Mumbai expressway (1,350 kilometres), Amritsar-

- Jamnagar expressway (1,257 kilometres) and Saharanpur-Dehradun expressway (210 kilometres).
- 4.4.8 The main aim of this program is a faster approval process by digitizing the process through a dedicated Gati shakti portal.
- 4.4.9 In December 2021, the government set a highway monetization target of Rs. 2 trillion (US\$ 26.20 billion) for the next 3 years.
- 4.4.10 The Ministry of Road Transport and Highways awarded road projects with a total length of 12,731 kms in FY22 as against 10,964 km in FY 21.
- 4.4.11 In FY 22, 10,457 kms of highways have been constructed against 13,298 kms of highway constructed in FY 21 across India.
- 4.4.12 The Government of India has allocated Rs. 111 lakh crore (US\$ 13.14 billion) under the National Infrastructure Pipeline for FY 2019-25. The Roads sector is expected to account for 18% capital expenditure over FY 2019-25.
- 4.4.13 NHAI is planning to raise Rs. 40,000 crore (US\$ 5.72 billion) to monetise its highway assets through Infrastructure Investment Trust (InvIT). Launched in November 2021, NHAI InvIT had raised Rs 8,011 crore for NHAI in its maiden round, with initial portfolio of five operating toll roads of aggregate length of 390 km.
- 4.4.14 The development of market for roads and highways is projected to exhibit a CAGR of 36.16% during 2016-2025, on account of growing government initiatives to improve transportation infrastructure in the country.

Details of national highways awarded (by NHAI) and constructed in India (KMs):



4.5 Implementation of important projects and expressways:

4.5.1 Bharatmala Pariyojna

Bharatmala Pariyojana is a new umbrella program for the highways sector that focuses on optimizing efficiency of freight and passenger movement across the country by bridging critical infrastructure gaps through effective interventions like development of Economic Corridors, Inter Corridors and Feeder Routes, National Corridor Efficiency Improvement, Border and International connectivity roads, Coastal and Port connectivity roads and Green-field expressway.

The Bharatmala Pariyojana envisages development of about 26,000 km length of Economic Corridors, which along with Golden Quadrilateral (GQ) and North-South and East-West (NS-EW) Corridors are expected to carry majority of the Freight Traffic on roads.

A total length of 34,800 km in road projects have been proposed to be constructed with an estimated outlay of Rs 5.35 trillion (US\$ 74.15 billion) under Bharatmala Pariyojana Phase-I over a five year period (2017-18 to 2021-22). In Bharatmala Pariyojana, 60% projects on Hybrid Annuity Mode, 10% projects on BOT (Toll) Mode and 30% projects on EPC mode have been envisaged respectively.

Components under Bharatmala Pariyojana Phase-I are as given below:

Component	Length (Km)	Cost (INR Crore)
Economic corridors development	9,000	1,20,000
Inter-corridor & feeder roads	6,000	80,000
National Corridors Efficiency	5,000	1,00,000
Border & International connectivity	2,000	25,000
Coastal & port connectivity roads	2,000	20,000
Expressways	800	40,000
Sub Total	24,800	3,85,000
Other works - under NHDP	10,000	1,50,000
Total	34,800	5,35,000

Source: Ministry of Road Transport and Highways, Government of India

The completion cost of Phase-I is now estimated 10.63 trillion (US\$ 130 billion) after factoring in cost escalations up to December 2021 and is 99% higher than the initial estimates owing to substantial rise in land acquisition cost, and steep increase in input costs. It is expected to be completed in FY2028, a delay of six years from the initial envisaged completion date of FY2022. During the last seven years, around 60% (20,632 km vs 34,800 km) of highway length has been awarded as of December 2021, and ~23% of the total length completed till March 2022

4.5.2 Char Dham Vikas Mahamarg Pariyojna:

This project envisages development of easy access to the four dhams in India – Gangotri, Yamunotri, Kedarnath and Badrinath. Development of this route of 889 km route us expected at an estimated cost of INR 12,000 Crores.

4.5.3 <u>Eastern peripheral and western peripheral expressway</u>

These two projects will connect NH-1 and NH-2 from western and eastern side of Delhi.

4.5.4 <u>Setu Bharatam:</u>

This project aims to replace crossings on NHs with Road Over Bridges and Road Under Bridges. It is projected to construct 174 such structures.

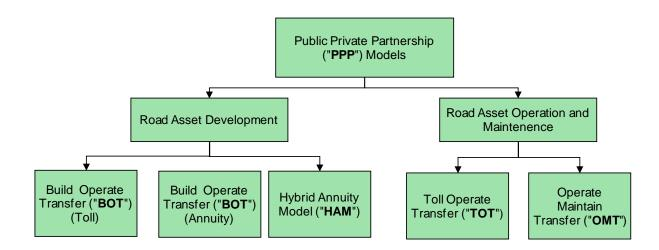
- 4.5.5 To further augment road infrastructure, more economic corridors are also being planned by Government of India as revealed in Budget 2021-22.
 - a. 3,500 km of National Highway works in the state of Tamil Nadu at an investment of INR
 1.03 lakh Crores. These include Madurai-Kollam corridor, Chittoor-Thatchur corridor.
 Construction will start next year.
 - b. 1,100 km of National Highway works in the State of Kerala at an investment of INR 65,000
 Crores including 600 km section of Mumbai Kanyakumari corridor in Kerala.
 - c. 675 km of highway works in the state of West Bengal at a cost of INR 25,000 Crores including upgradation of existing road-Kolkata –Siliguri.
 - d. National Highway works of around INR 19,000 Crores are currently in progress in the State of Assam. Further works of more than INR 34,000 Crores covering more than 1300 kms of National Highways will be undertaken in the State in the coming three years.
 - e. In the Union Budget of 2022-23, the increase in Budget was a whopping 68% compared to the last year and the government plans to complete 25,000 kilometres of National highways.

4.6 Opportunities in road development & maintenance in India

- a. India has joined the league of 15 of global alliance which will work towards the ethical use of smart city technologies
- b. The Government aims to construct 65,000 kms of national highways at a cost of Rs. 5.35 lakh crore (US\$ 741.51 billion).
- c. The government also aims to construct 23 new national highways by 2025.
- d. Road building in India is second least expensive in Asia.
- e. Andhra Pradesh will spend US\$ 296.05 million to build 8,970 kms of roads.
- f. In February 2022, NHAI rolled out a plan to construct 5,795 kilometres of highways that will connect 117 districts. The plan was worth Rs. 1 trillion (US\$ 13.09 billion).

4.7 Public Private Partnership ("PPP") Models of road development and maintenance in India

- 4.7.1 India has a well-developed framework for Public-Private-Partnerships (PPP) in the highway sector. PPP has been a major contributor to the success story of the roads and highway sector in India. With the emergence of private players over the last decade, the road construction market has become fragmented and competitive. Players bidding for projects also vary in terms of size. PPP modes have been used in India for both development and operation & maintenance of road assets.
 - NHAI is planning to award 500 km of the 6,500 km target for FY23 through BOT mode. It may give minimum toll revenue guarantee to make it easier for contractors to bid for BOT projects.
- 4.7.2 In August 2020, the Government of India revised the Model Concession Agreement for BOT projects to plug delays by imposing a deadline on the NHAI and incentivising timely work by concessionaires. According to revised norms, the NHAI will have to hand over 90% of the project land (vacant and ready to build) to private developers, thus creating a more market-friendly sector and attracting more private players.



4.7.3 Road Asset Development Models

BOT Toll

o In a BOT toll project, the concessionaire is responsible for designing, building, financing, operating, maintaining, tolling and transferring the project to the relevant authority at the end of the concession period. The concession period is project specific but is usually for 20-25 years. In BOT Toll model, the concessionaire earns revenue primarily in the form of toll revenue which in turns depends on the traffic on the road stretch. Toll rates are regulated by the government through rules.

BOT Annuity

Similar to a BOT Toll projects, in BOT Annuity project, the concessionaire is responsible for designing, building, financing, operating, maintaining, tolling and transferring the project to the relevant authority at the end of the concession period. However, in these projects, the right to collect toll on road stretch lies with the government. The concessionaire earns revenue in the form of pre-determined semi-annual annuity payments.

HAM

Similar to a BOT projects, in HAM project, the concessionaire is responsible for designing, building, financing, operating, maintaining, tolling and transferring the project to the relevant authority at the end of the concession period. However, in these projects, the right to collect toll on road stretch lies with the government. The construction period for HAM projects is project specific and a fixed operation period of 15 years.

4.8 Government Investment in the Sector

- 4.8.1 Under Union Budget 2022-23, the Government of India has allocated Rs. 199,107 crore (US\$ 26.04 billion) to the Ministry of Road Transport and Highways.
- 4.8.2 During 2019-23, NHAI is expected to generate Rs. 1 trillion (US\$ 14.30 billion) annually from toll and other sources.
- 4.8.3 NHAI is planning to raise Rs. 40,000 crore (US\$ 5.72 billion) to monetize its highway assets through Infrastructure Investment Trust (InvIT). Five operational roads with an estimated enterprise value of INR 5,000 crores have been transferred to the NHAI InvIT.

4.9 Growth Drivers

4.9.1 Robust Demand:

Growing domestic trade flows have led to rise in commercial vehicles and freight movement; supported by rise in production of commercial vehicles to 752,022 in FY20 which commands stronger road network in India. Higher individual discretionary spending has led to increased spending on two and four wheelers. Domestic sales of passenger vehicles, three-wheelers and two-wheelers, reached 3,069,499, 260,995, and 13,466,412 units, respectively, in FY22. Road's traffic share of the total traffic in India has grown from 13.8% to 65% in freight traffic and from 32% to 90% in passenger traffic over 1951–2019.

4.9.2 <u>Increasing Investment:</u>

Huge investment have been made in the sector with total investment increasing more than three times from Rs. 51,914 crore (US\$ 7.43 billion) in 2014-15 to Rs. 158,839 crore (US\$ 22.73 billion) in 2018- 19. Between FY16 and FY21, budget outlay for road transport and highways increased at a robust CAGR of 13.10%. In 2019-20. Under the Union Budget 2022-23, the Government of India has allocated Rs. 199,107.71 crore (US\$ 26.04 billion) to the Ministry of Road Transport and Highways.

4.9.3 Policy Support:

100% FDI is allowed under automatic route subject to applicable laws and regulations, standardized process for bidding and tolling. Under Union Budget 2022-23, allocation to the rural roads construction scheme PMGSY raised by 36 per cent to Rs 19,000 crore for the fiscal year 2022-23. Government of India has set up India Infrastructure Finance Company (IIFCL) to provide long-term funding for infrastructure projects.

4.10 Challenges & Issues in the Sector

4.10.1 Land Acquisition Delays & Cost:

- Land acquisition cost has increased more than 30% since 2017, primarily due to enhanced compensation payment requirements as per 'The Right to Fair Compensation and Transparency in Land Acquisition, Rehabilitation and Resettlement Act, 2013'.
- Delay in pre-construction activities (such as land acquisition, relocation) affects project timelines. Land acquisition for road projects involves various stages. Each stage involves a number of stakeholders and regulatory bodies. Thus processes consume considerable time.

4.10.2 Regulatory Approvals & Disputes:

- Road development process requires a number of approvals such as environmental clearance, forest clearance, railways clearance, etc. Each of these activities takes considerable time and non-adherence to timelines result in cost overruns due to delays.
- Claims arising out of disputes between the concessionaire/ contractor and the government authorities are also a significant cost which can lead to large liabilities.

4.10.3 Operational Issues:

- Uncertainty of toll revenue collection and variation of collected toll revenue compared to projected levels as Actual traffic is much less than the anticipated traffic.
- Often unforeseen weather conditions require unplanned O&M, over and above the routine and periodic maintenance activities. This results in enhanced O&M expenses. The increase in O&M costs is also affecting the project returns.

4.10.4 Financing road construction projects:

- In the case of toll motorways, the challenge of financing construction projects is different but still remains. Traditionally, the construction of toll motorways is a profitable investment but in the times of recession, funding may be rare or nonexistent.
- Powerful national economies may be able to efficiently tackle the problem but weaker economies can hardly find the financing sources for road construction projects.

4.10.5 Climate Change

- The road sector is vulnerable to climate change impacts. Climate change and extreme weather
 events pose a significant challenge to the safety, reliability, effectiveness and sustainability of
 road transportation systems. Tsunami waves, wildfires, floods and hurricanes constitute a big
 risk for passengers, vehicles and goods, as well as for the integrity of the transport
 infrastructure.
- Since reliable road transport is an essential driver of economic growth and social wellbeing worldwide, national road authorities and motorway operators must adapt the infrastructure to climate change and increase the resilience of road transport to extreme weather

4.10.6 Economy and cost effectiveness:

- Among all transport modes, road transport occupies a significant place in short- and medium distance travel operations. However, the unit cost of transportation (per ton x km), compared with other modes of transport, remains high and is getting higher and cost-ineffective as the travel distance increases.
- Road transport cost comprises direct costs (fuel, capital depreciation, maintenance, motorway tolls, ferry fares and wages) and external costs (noise, congestion, infrastructure damages, health and environmental issues).

4.11 Recent Initiatives by Government

4.11.5 Bhoomi Rashi – Land Acquisition Portal

The ministry has corroborated with the National Informatics Centre, to create Bhoomirashi, a web portal which digitises the cumbersome land acquisition process, and also helps in processing notifications relating to land acquisition online. Processing time, which was earlier two to three months has come down to one to two weeks now.

4.11.6 FASTag – Electronic Toll Collection

National Electronic Toll Collection (NETC) system, has been implemented on pan India basis in order to remove bottlenecks and ensure seamless movement of traffic and collection of user fee as per the notified rates, using passive Radio Frequency Identification (RFID) technology. India saw a 46 per cent growth in electronic toll collection through FASTags on highways in FY 22 from INR 34,778 Crores in FY 21 to INR 50,855 Crores in FY22. In 2021, the total amount collected through electronic toll was Rs 34,778 crore. Similarly, the number of FASTag transactions also witnessed a growth of around 48 per cent in 2022 as compared to that in 2021. The number of FASTag transactions in 2021 and 2022 was 219 crore and 324 crore, respectively.

4.11.7 Revival of languishing projects

Projects which were languishing for a number of years have been attempted to be revived, with the help of a number of policy measures taken by the government. Some of the policy measures like Premium deferment in stressed projects, extension of concession period for languishing projects to the extent of delay not attributable to concessionaires, One Time Capital Support for physical completion of languishing projects that have achieved at least 50 per cent physical progress, through one time fund infusion by NHAI, subject to adequate due diligence on a case to case basis.

4.11.8 Rural development

Under the Union Budget 2022-23, the Government of India allocated Rs. 19,000 (US\$ 2.37 billion) for Pradhan Mantri Gram Sadak Yojana (PMGSY), a 36% rise over the earlier estimate of INR 15,000 in Union Budget 2021-22. Under the Union Budget 2020-21, the Government of India has allocated Rs. 19,500 crore (US\$ 2.79 billion) for Pradhan Mantri Gram Sadak Yojana (PMGSY).

4.11.9 Improve safety standards

In October 2021, the government announced rules to improve road safety, such as fixed driving hours for commercial truck drivers and a mandate to install sleep detection sensors in commercial vehicles. In October 2020, a memorandum of understanding (MoU) has been signed with the National Highways Authority of India (NHAI) by Guru Nanak Dev University (GNDU) to conduct advanced research on various aspects, including highway architecture, protection and revitalisation. The GNDU will undertake studies on ~137 km length of the National Highways passing through Pathankot, Gurdaspur and Amritsar districts.

4.11.10 Portfolios in roads & highways sector

In October 2020, the National Investment and Infrastructure Fund (NIIF) is making progress towards integrating its road and highway portfolio. The NIIF has acquired Essel Devanahalli Tollway and Essel Dichpally Tollway through the NIIF master fund. These road infra-projects will be supported by Athaang Infrastructure, NIIF's proprietary road network, assisted by a team of established professionals with diverse domain expertise in the transport field.

4.11.11 International Tie-ups

In December 2020, the Ministry of Road Transport and Highways signed a MoU with the Federal Ministry of Climate Action, Environment, Energy, Mobility, Innovation and Technology of the Republic of Austria on technology cooperation in the road infrastructure sector.

4.11.12 Encourage private funding to reduce finance constraints

- From April 2000 to September 2022, the construction sector in India attracted 26 billion U.S. dollars in foreign direct investments (FDI) for construction development. Another 28 billion U.S. dollars went into construction activities. Maif 2 Investments India Pvt. Ltd. became the first-largest foreign investment in Indian roads sector under toll-operate-transfer (TOT) mode worth Rs. 9,681.5 crore (US\$ 1.50 billion).
- In October 2020, the Asian Development Bank (ADB) and the Government of India signed a US\$ 177 million loan to upgrade 450 kms of state highways and major district roads in Maharashtra.
- In January 2021, the Government of India and New Development Bank (NDB) signed two loan agreements for US\$ 646 million for upgrading the state highway and district road networks in Andhra Pradesh.
- In August 2020, the Government of India revised the Model Concession Agreement for BOT projects to plug delays by imposing a deadline on the NHAI and incentivising timely work by concessionaires.
- According to revised norms, the NHAI will have to hand over 90% of the project land (vacant
 and ready to build) to private developers, thus creating a more market-friendly sector and
 attracting more private players.

Sources: IBEF Roads Report, November 2022; KPMG Report - Roads and Highway Sector; website of Ministry of Road Transport and Highways, Government of India.

<<This space is intentionally left blank>>

5. Valuation Methodology and Approach

- 5.1. The present valuation exercise is being undertaken in order to derive the fair EV of the SPVs and the Associates.
- 5.2. The valuation exercise involves selecting a method suitable for the purpose of valuation, by exercise of judgment by the valuers, based on the facts and circumstances as applicable to the business of the company to be valued.
- 5.3. There are three generally accepted approaches to valuation:
 - (a) "Cost" approach
 - (b) "Market" approach
 - (c) "Income" approach

5.4. Cost Approach

The cost approach values the underlying assets of the business to determine the business value. This valuation method carries more weight with respect to holding companies than operating companies. Also, cost value approaches are more relevant to the extent that a significant portion of the assets are of a nature that could be liquidated readily if so desired.

Net Asset Value ("NAV") Method

The NAV Method under Cost Approach considers the assets and liabilities, including intangible assets and contingent liabilities. The Net Assets, after reducing the dues to the preference shareholders, if any, represent the value of a company.

The NAV Method is appropriate in a case where the main strength of the business is its asset backing rather than its capacity or potential to earn profits. This valuation approach is also used in cases where the firm is to be liquidated, i.e. it does not meet the "Going Concern" criteria.

As an indicator of the total value of the entity, the NAV method has the disadvantage of only considering the status of the business at one point in time.

Additionally, NAV does not properly take into account the earning capacity of the business or any intangible assets that have no historical cost. In many aspects, NAV represents the minimum benchmark value of an operating business.

5.5. Market Approach

Under the Market approach, the valuation is based on the market value of the company in case of listed companies, and comparable companies' trading or transaction multiples for unlisted companies. The Market approach generally reflects the investors' perception about the true worth of the company.

Comparable Companies Multiples ("CCM") Method

The value is determined on the basis of multiples derived from valuations of comparable companies, as manifest in the stock market valuations of listed companies. This valuation is based on the principle that market valuations, taking place between informed buyers and informed sellers, incorporate all factors relevant to valuation. Relevant multiples need to be chosen carefully and adjusted for differences between the circumstances.

Comparable Transactions Multiples ("CTM") Method

Under the CTM Method, the value is determined on the basis of multiples derived from valuations of similar transactions in the industry. Relevant multiples need to be chosen carefully and adjusted for differences between the circumstances. Few of such multiples are EV/Earnings before Interest, Taxes, Depreciation & Amortization ("EBITDA") multiple and EV/Revenue multiple.

Market Price Method

Under this method, the market price of an equity share of the company as quoted on a recognized stock exchange is normally considered as the fair value of the equity shares of that company where such quotations are arising from the shares being regularly and freely traded. The market value generally reflects the investors' perception about the true worth of the company.

5.6. Income Approach

The income approach is widely used for valuation under "Going Concern" basis. It focuses on the income generated by the company in the past as well as its future earning capability. The Discounted Cash Flow Method under the income approach seeks to arrive at a valuation based on the strength of future cash flows.

Discounted Cash Flow Method ("DCF Method")

Under DCF Method value of a company can be assessed using the Free Cash Flow to Firm ("FCFF") or Free Cash Flow to Equity Method ("FCFE"). Under the DCF method, the business is valued by discounting its free cash flows for the explicit forecast period and the perpetuity value thereafter. The free cash flows represent the cash available for distribution to both, the owners and creditors of the business. The free cash flows in the explicit period and those in perpetuity are discounted by the WACC. The WACC, based on an optimal vis-à-vis actual capital structure, is an appropriate rate of discount to calculate the present value of future cash flows as it considers equity-debt risk by incorporating debt-equity ratio of the firm.

The perpetuity (terminal) value is calculated based on the business' potential for further growth beyond the explicit forecast period. The "Constant Growth Model" is applied, which implies an expected constant level of growth for perpetuity in the cash flows over the last year of the forecast period.

The discounting factor (rate of discounting the future cash flows) reflects not only the time value of money, but also the risk associated with the business' future operations. The EV (aggregate of the present value of explicit period and terminal period cash flows) so derived, is further reduced by the value of debt, if any, (net of cash and cash equivalents) to arrive at value to the owners of the business.

Conclusion on Valuation Approach

- 5.7. It is pertinent to note that the valuation of any company or its assets is inherently imprecise and is subject to certain uncertainties and contingencies, all of which are difficult to predict and are beyond my control. In performing my analysis, I have made numerous assumptions with respect to industry performance and general business and economic conditions, many of which are beyond the control of the SPVs and the Associates. In addition, this valuation will fluctuate with changes in prevailing market conditions, and prospects, financial and otherwise, of the SPVs and Associates, and other factors which generally influence the valuation of companies and their assets.
- 5.8. The goal in selection of valuation approaches and methods for any business is to find out the most appropriate method under particular circumstances on the basis of available information. No one method is suitable in every possible situation. Before selecting the appropriate valuation approach and method, I have considered various factors, inter-alia, the basis and premise of current valuation exercise, purpose of valuation exercise, respective strengths and weaknesses of the possible valuation approach and methods, availability of adequate inputs or information and its reliability and valuation approach and methods considered by the market participants.

<<This space is intentionally left blank>>

Cost Approach

The existing book value of EV of the SPVs and Associates comprising of the value of its Net fixed assets, Net intangible assets and working capital based on the audited financial statements as at 31st March 2023 and provisional financial statements as at 30th June 2023 prepared as per Indian Accounting Standards (Ind AS) are as under:

C.		Book EV (INR Mn)	
Sr. No.	SPVs	30-Jun-23	31-Mar-23
1	DLSHL	8,171	8,690
2	DKZHL	2,701	2,908
3	DYWHL	3,037	2,792
4	DTAHL	2,508	2,673
5	DWBHL	3,338	3,064
6	DMYHL	3,200	3,451
7	DGKHL	3,631	3,854
8	DAAHL	8,461	9,060
9	DBBHL	4,465	4,313
10	DSBHL	5,235	5,355
11	DBCHL	2,567	2,746
12	DAVTL	376	369
13	DBSTL	1,605	1,706
14	DHDTL	569	537
15	DSSTL	444	411
16	Sitamau	198	186
17	DMSTL	417	463
18	DUNTL	497	541
19	DSBTL	160	201
20	DPRTL	1,555	1,498
21	DTNTL	445	491
22	DNMTL	713	671
23	DBDTL	512	472
24	DJSTL	552	618
25	DMHTL	617	558
26	DHPTL	1,097	1,016
27	DHRTL	815	753
28	JDTL	6,154	6,242
29	SUIPL	165	166
Total		64,204	65,804

Sr. No.	SPVs	Book EV (INR Mn) 30-Jun-23 31-Mar-23	
1	DCBHL	7,278	6,734
2	DRSHL	4,179	4,384
3	DBNHL	10,527	10,963
Total		21,984	22,081

In the present case, the SPVs and the Associates operate and maintain the project facilities in accordance with the terms and conditions under the relevant concession agreement. During the concession period, the SPVs and the Associates operate and maintain the road asset and earn

revenues through annuity fees that are pre-determine or through charges, fees or tolls generated from the asset. The amount of annuity fees are pre-determined and the charges, fees or tolls that they may collect are notified by the relevant government authority, which are usually revised annually as specified in the relevant concessions and toll notifications. In such scenario, the true worth of the business is reflected in its future earning capacity rather than the cost of the project. Accordingly, I have not considered the cost approach for the current valuation exercise.

Market Approach

The present valuation exercise is to undertake fair EV of the SPVs engaged in the road infrastructure projects for a predetermined tenure. Further, the tariff revenue and expenses are very specific to the SPVs depending on the nature of their geographical location, stage of project, terms of profitability. In the absence of any exactly comparable listed companies with characteristics and parameters similar to that of the SPVs, I have not considered CCM method in the present case. In the absence of adequate details about the Comparable Transactions, I was unable to apply the CTM method. Currently, the equity shares of the SPVs are not listed on any recognized stock exchange of India. Hence, I was unable to apply market price method.

Income Approach

Each of the SPVs operates under a BOT or DBFOT concession agreement with the relevant regulatory authorities. Government authorities in India typically award highway infrastructure development projects under BOT concessions, which are characterized by three distinct phases:

- 1. Build: upon successfully securing a project concession through a competitive bid, a concessionaire secures financing for, and completes construction, of a road;
- Operate: during the agreed concession period, the concessionaire operates, manages and maintains the road at its own expense and earns revenues by collecting tolls from vehicles using the road; and
- Transfer: at the end of the agreed concession period, the ownership of the road, the obligation to maintain the road and the right to collect tolls from the vehicles using the road revert to the government entity that granted the concession.

A DBFOT project involves, in addition to the activities required under a BOT project, the provision of engineering design and financing for such project.

Currently, each of the SPVs are completed and are revenue generating SPVs. The revenue of the SPVs is based on tenure, annuity fees, traffic volumes, operations and other factors that are unique to each of the SPVs. The revenue of all the SPVs, except for the Toll SPVs, is mainly derived from the annuity fees and interest income wherever applicable that is defined for a certain period of years under respective Concession Agreement, known as "Concession Period". The annuity fees are typically pre-determined with the relevant government authority and cannot be modified to reflect prevailing circumstances, other than annual adjustments to account for inflation as specified in the concession agreements. The Toll SPVs derive almost all of their revenue from their toll-road operations. Demand for toll roads is primarily dependent on sustained economic development in the regions that they operate in and government policies relating to infrastructure development. The Toll SPVs are substantially dependent on the accuracy of the traffic volume forecasts for their respective projects. The rights in relation to the underlying assets of all the SPVs shall be transferred after the expiry of the Concession Period. Accordingly, since all the SPVs are generating income based on pre-determined agreements / mechanism and since the Investment Manager has provided me with the financial projections of the SPVs for the balance tenor of the concession agreements, DCF Method under the income approach has been considered as the appropriate method for the present valuation exercise.

6. Valuation of the SPVs

6.1. I have estimated the fair EV of the SPVs and the Associates using the DCF Method. While carrying out this engagement, I have relied extensively on the information made available to me by the Investment Manager. I have considered the projected financial statement of the SPVs and the Associates as provided by the Investment Manager.

Valuation

6.2. The key assumptions of the projections provided to us by the Investment Manager are:

Key Assumptions:

6.2.1. Revenue cash flows for NHAI Hybrid Annuity Model SPVs (NHAI HAM SPVs)

The Cash flow for the NHAI SPVs can be divided into two segments:

Payment NHAI during the Construction Period:

Each SPV were eligible to receive 40% of the Bid Project Cost, adjusted for the price index multiple, in 5 equal installments during the construction period. I have been represented by the Investment Manager that all the NHAI HAM SPVs have received the agreed portion of the inflation adjusted bid project cost (of 40%) as per the respective concession agreements. Hence, no further cash flow receipts are attributable towards this segment of cash flows.

Payment by NHAI during the Operation Period: Accordingly, the revenue of each of the NHAI HAM SPVs would mainly consists of the following:

- a. Annuity payments: The Bid Project Cost remaining, adjusted for the price index multiple, to be paid in pursuance of the respective concession agreements is eligible to be received by the respective SPVs by way of specified biannual installments as mentioned in their respective concession agreement for the balance period of operations.
- b. Interest: As per the concession agreements, the SPVs are entitled to receive interest on reducing Balance Completion Cost equal to applicable Bank Rate (as decided by the Monetary Policy Committee and published by the Reserve Bank of India) + 3.00% spread. Such interest is due and payable along with each of the biannual installments as mentioned above; and
- c. **Operations and Maintenance Revenue**: In lieu of O&M expenses to be incurred by SPV, SPVs are eligible for the O&M cost at each biannual installment date duly adjusted for an appropriate inflation rate.

Cash flow for the Associates is also similar.

6.2.2. Revenue cash flows for the State Annuity and Toll Model SPVs (State ATM SPVs)

Under this model, concessionaire is responsible for designing, building, financing, operating, maintaining and transferring the project to the authority at the end of the concession period. The responsibility for tolling is with concessionaire. The concessionaire earns revenue in the following two forms

- a. Annuity Payments: The concessionaire earns a pre-determined biannual annuity
 payment which are made by the government to the concessionaire and are based on
 the amount or mechanism mentioned in the respective concession agreements;
- b. Toll Revenue: In addition to the annuity revenue, each SPV is allowed to levy, demand, collect and appropriate the fees (called as toll fees) from vehicles and persons liable to payment of fees for using their respective road asset. Toll revenues depend on toll receipts, which in turn depend on traffic volumes and toll fees on the toll roads. Based on the representation of the Investment Manager, toll revenue is escalated by 6% per annum throughout the balance project life. The toll revenue is based on the independent third party reports provided to us by the Investment Manager.

6.2.3. Revenue cash flows for the State 100% Annuity Model SPVs (State AM SPVs)

Under this model, concessionaire is responsible for designing, building, financing, operating, maintaining and transferring the project to the authority at the end of the concession period. Under this model, post completion of the road project, the responsibility for tolling is with government. Accordingly, only one mode of revenue is earned by these SPVs that is explained below:

Annuity Payments: The concessionaire earns revenue primarily in form of pre – determined biannual annuity payments which are made by the government to the concessionaire based on the respective concession agreements.

6.2.4. Revenue cash flows for the Toll SPVs:

Under this mode, the Toll SPVs Are responsible for designing, building, financing, operating, maintaining and transferring the project to the authority at the end of the concession period. The responsibility for tolling is with the Toll SPVs. The concessionaire earns revenue primarily in form of toll revenue.

Traffic Volumes

Traffic volumes are directly or indirectly affected by a number of factors, many of which are outside of the control of the Toll SPVs, including: toll fees; fuel prices in India; the frequency of traveler use; the quality, convenience and travel efficiency of alternative routes outside the Toll SPV's network of toll roads; the convenience and extent of a toll road's connections with other parts of the local, state and national highway networks; the availability and cost of alternative means of transportation, including rail networks and air transport; the level of commercial, industrial and residential development in areas served by the Toll SPVs' projects; adverse weather conditions; and seasonal holidays.

Toll Rates

During the concession period, the Toll SPVs operate and maintain the road asset and earn revenues through charges, fees or tolls generated from the asset. The amount of charges, fees or tolls that they may collect are notified by the relevant government authorities, which are usually revised annually as specified in the relevant concessions and toll notifications.

The toll rates for the projected period have been derived in the manner stipulated in the individual concession agreements of the Toll SPVs.

In the present case, the Investment Manager has appointed M/s Ramboll India Private Limited ("RFP") an independent third-party research agency to forecast the traffic volumes and toll revenues for JDTL. As confirmed by the Investment Manager, the traffic volumes and toll revenues for JDTL and other SPVs has been estimated by the traffic consultant after considering overall structure and condition of the projects including analysis of demand and supply and strategic geographical locations of the individual road projects. This was one of the most important input in projecting the toll revenues.

6.2.5. Revenue Sharing with NHAI for JDTL: This is applicable to JDTL only. The target traffic as per RFP of JDTL is deemed to be 27,136 PCUs as on 1st October 2025. Based on the above traffic forecast, the traffic estimated on the project road as the average of the traffic for the three consecutive accounting years (FY25 to FY27) is estimated to be 32,216 PCUs which is higher than the target traffic. As per concession agreement of JDTL, if the Actual Average Traffic shall have fallen short of or exceeded the target traffic by more than 2.5 percent, then there will be an increase or reduction in concession period. Based on the concession agreement of JDTL, if the traffic in PCUs at target date is higher than the target traffic, then for every 1 percent increase, the concession period shall be decreased by 0.75 percent, and no more than 10 per cent of the base concession period. The concession period may, therefore, be subject to a decrease by 2.6 years to 23.4 years. Accordingly the revised concession period arrive at 07 January 2041. In lieu of reduction in concession period, the concessionaire may opt to pay 25 percent of the realizable fee over the remaining period from 7th January 2041 to NHAI for the balance concession period. As represented to us by

the Investment Manager, JDTL is expected to share 25% of revenue for balance period, and has projected revenue of JDTL on the net of share of revenue basis (i.e. after deducting 25% of revenue to be shared to NHAI). Accordingly, no additional adjustment in relation to share of revenue that belongs to NHAI is required in order to derive the enterprise values of the SPVs.

6.2.6. Operating and Maintenance Expenses:

Since all the SPVs and Associates are operational on the Valuation Date, following are the major costs incurred by the SPV:

Operation and Maintenance Costs (Routine) ("O&M Costs")

These are routine costs incurred every year. These costs are related to normal wear and tear of the road and hence involve repairing the patches damaged mainly due to heavy traffic movement. The primary purpose of these expenses is to maintain the road as per the specifications mentioned in the respective concession agreement.

Major Maintenance and Repairs Costs ("MMR Costs")

MMR cost is typically incurred once in few years. These expenses are primarily related to the construction or re-laying of the top layer of the road. Accordingly such costs includes considerable amounts of materials and labour.

In the present case, all the SPVs along with its immediate holding company have entered into a sub-contracting agreement with DBL for the operations, maintenance and management of the SPVs' road projects. As per the sub-contracting agreement, I understand from the Investment Manager that DBL would be inter-alia responsible for the following:

- a. Operation and maintenance of the road assets (or project) in conformity with the specifications and standards mentioned in the O&M sub-contract agreement, O&M agreement and the concession agreement of the respective SPVs.
- b. Collection of toll fees, if any, from the users of the project as per the provisions of the respective concession agreements
- c. Performing all activities, for ensuring timely release of the annuity (wherever applicable) to the concessionaire in accordance with the provisions of the concession agreement, including coordination with the relevant authority, conducting site visits, undertaking requisite tests at the project site, liaising with relevant officials, submission of test reports;
- d. Performance and fulfilment of all other obligations of the sub-contractor and matters incidental to it

The operating and maintenance expenses that will be incurred by the sub-contractor i.e. DBL shall include:

- a. Cost of salaries and other compensation to employees of the sub-contractor;
- b. Cost of materials, supplies, utilities and other services,
- c. Premium for sub-contractors insurance,
- d. All profit, all license, royalty and other fees, all taxes, duties, cess and fees due and payable for O&M;
- e. All repairs, replacements, reconstruction, reinstatement, improvement, general and major maintenance costs and
- f. All other expenditure required to be incurred under the applicable laws, applicable permits or the concession agreement in connection with the O&M

The obligation of above mentioned activities including incurring major maintenance is with the sub-contractor. The sub-contractor i.e. DBL is expected to incur at its own cost and expenses to undertake the responsibilities of the operation and maintenance of the project including major maintenance and repairs. In lieu of the above services, the SPVs along with its immediate holding company shall be responsible to provide payment to the sub-contractor as per the schedule or mechanism agreed as per the individual concession agreements. I have relied on the details provided by the Investment Manager in relation to the routine

operating and maintenance expenses as well as the major maintenance and repairs expenses for the projected period.

6.2.7. Defect Liability Payments:

As per the respective EPC Agreements between the SPVs and DBL, DBL has provided security deposits to the SPVs in relation to the expected performance guarantee of the Major wear & tear on the project road in relation to the SPVs. This security deposit is expected to be paid back to DBL based on its performance of conducting and incurring the routine O&M and MMR activities for the SPVs. Accordingly, the outflows pertaining to the above security deposits have been considered during the projected period.

- 6.2.8. Depreciation and Amortization: For the purpose of corporate tax calculation, the toll collection rights or the financial rights (intangible assets) of the SPVs are being amortized using straight line method. Under this method, the carrying value of the toll collection rights or the financial rights are amortized in the proportion of balance useful life of the concessionaire period. However for DAAHL, DGKHL, DBSHL, DBBHL, DBCHL, DCBHL, DRSHL and DBNHL I have considered depreciation at the rate of 25% using written down value method as represented by the Investment Manager.
- 6.2.9. Capital Expenditure ("Capex"): As represented by the Investment Manager, regarding the maintenance Capex, the same has already been considered in the Operations & Maintenance expenditure and Major maintenance expenditure for the projected period and regarding the expansion Capex, the SPVs are not expected to incur any capex in the projected period.
- 6.2.10. Taxes: As per the discussions with the Investment Manager, taxes payable by the SPVs for the projected period shall be MAT rates or normal tax rates, whichever is beneficial. While projecting the tax numbers, 80-IA benefits under the Income Tax Act, 1961 has been considered wherever applicable to arrive at tax payable by the SPVs.

As per the discussion with the Investment Manager all the NHAI HAM SPVs except DAAHL, DGKHL, DSBHL, DBBHL, DBCHL, DCBHL, DRSHL are DBNHL are eligible for 80IA considering that the letter of allotment was signed before the sunset clause (i.e. 31st March 2017).

As per the discussions with the Investment Manager, for JDTL the company wish to continue with old tax regime till FY 30 and avail the benefits of additional depreciation, section 115 JB and section 80IA and thereafter shift to the new tax regime (the base tax rate of 22%) for the current valuation exercise.

6.2.11. Working Capital:

The Investment Manager has provided projected financial information on biannual basis for those SPVs and Associates where annuity payments are the material component of the revenue. The biannual period are based on the annuity dates of the respective SPVs and the Associates. The amount of O&M expenses payable to DBL by the SPVs on the basis of their respective O&M Agreements is also due and payable on the basis of the annuity amount and date on which annuities are received. Hence, for all the SPVs where annuity payments are material component of revenue, there are no receivables and payables estimated to be outstanding at their respective annuity dates during the biannually prepared projected period. Other working capital items outstanding as at the Valuation Date mainly represents the advance income tax, GST input tax (and cash) credit, receivable from NHAI/ State and payable to DBL, prepaid expenses, etc. that are separately adjusted in the calculation of the enterprise values of the SPVs. The Investment Manager has provided projected Working Capital information for all the SPVs. I have relied on the same.

For the Toll SPVs or toll revenues, all the routine expenses are expected to be met by the daily toll collections. Accordingly, I understand the working capital is expected to be stable and is not expected to vary drastically over a period of time. Hence, changes in working capital have been considered as an adjustment for its release or payment in the projected cash flows towards the end of the concession period.

6.3. Impact of Ongoing Material Litigation on Valuation

As on 30th June 2023, there are ongoing litigations and tax assessments as shown in Appendix 4A and 4B. As represented by the Investment Manager, the Sponsor would indemnify the Trust and its SPVs against any financial losses suffered or incurred in connection with any pending or threatened claims against the Trust made prior to the transfer of the assets to the Trust, hence no impact has been factored on the valuation of the SPVs.

6.4. Discounting Factor for the SPVs/ Associated

6.4.1. Cost of Equity:

Cost of Equity (CoE) is a discounting factor to calculate the returns expected by the equity holders depending on the perceived level of risk associated with the business and the industry in which the business operates.

For this purpose, I have used the Capital Asset Pricing Model (CAPM), which is a commonly used model to determine the appropriate cost of equity for the SPVs.

K(e) = Rf + [ERP* Beta] + CSRP

Wherein:

K(e) = cost of equity

Rf = risk free rate

ERP = Equity Risk Premium

Beta = a measure of the sensitivity of assets to returns of the overall market

CSRP = Company Specific Risk Premium (In general, an additional company-specific risk premium will be added to the cost of equity calculated pursuant to CAPM).

For valuation exercise, I have arrived at adjusted cost of equity of the SPVs based on the above calculation (Refer Appendix 2).

6.4.2. Risk Free Rate:

I have applied a risk free rate of return of 7.09% on the basis of the zero coupon yield curve as on 30th June 2023 for government securities having a maturity period of 10 years, as quoted on the website of Clearing Corporation of India Limited ("**CCIL**").

6.4.3. Equity Risk Premium ("ERP"):

Equity Risk Premium is a measure of premium that investors require for investing in equity markets rather than bond or debt markets. The equity risk premium is estimated based on consideration of historical realised returns on equity investments over a risk-free rate as represented by 10 year government bonds. Based on the aforementioned, a 7% equity risk premium for India is considered appropriate.

6.4.4. **Beta:**

Beta is a measure of the sensitivity of a company's stock price to the movements of the overall market index. In the present case, I find it appropriate to consider the beta of companies in similar business/ industry to that of the SPVs for an appropriate period.

For the valuation of the NHAI HAM SPVs, State ATM SPVs and State AM SPVs, I find it appropriate to consider the beta of MEP Infrastructure Developers Limited, Bharat Road Network Limited and IRB InvIT Fund for an appropriate period. The beta so arrived, is further adjusted based on advantageous factors of mentioned SPVs like completion of projects, revenue certainty, past collection trend, lack of execution uncertainty etc. to arrive at the adjusted unlevered beta appropriate to the SPV

I have further unlevered the beta of such companies based on market debt-equity of the respective company using the following formula:

Unlevered Beta = Levered Beta / [1 + (Debt / Equity) *(1-T)]

Further I have re-levered it based on debt-equity at 70:30 based on the industry Debt: Equity ratio of annuity based road DBFOT/BOT projects using the following formula:

Re-levered Beta = Unlevered Beta * [1 + (Debt / Equity) *(1-T)]

Accordingly, as per above, I have arrived at re-levered betas of the SPVs. (Refer Appendix 2)

For the valuation of the Toll SPVs, I find it appropriate to consider the beta of Ashoka Buildcon Limited and IRB Infrastructure Developers Limited for an appropriate period.

I have further unlevered the beta of such companies based on market debt-equity of the respective company using the following formula:

Unlevered Beta = Levered Beta / [1 + (Debt / Equity) *(1-T)]

Further I have re-levered it based on debt-equity at 50:50 based on the industry Debt: Equity ratio of a road toll based BOT/DBFOT projects using the following formula:

Re-levered Beta = Unlevered Beta * [1 + (Debt / Equity) *(1-T)]

Accordingly, as per above, I have arrived at re-levered betas of the SPVs. (Refer Appendix 2)

6.4.5. Company Specific Risk Premium ("CSRP"):

Discount Rate is the return expected by a market participant from a particular investment and shall reflect not only the time value of money but also the risk inherent in the asset being valued as well as the risk inherent in achieving the future cash flows. In the present case, considering the counter-party risk for certain SPVs and Associates, considering the length of the explicit period for the Toll SPVs, and basis my discussion with Investment Manager, I found it appropriate to consider the following CSRPs:

Cr. No.	SPV/	CCDD
Sr. No.	Associate	CSRP
1	DLSHL	0.0%
2	DKZHL	0.0%
3	DYWHL	0.0%
4	DTAHL	0.0%
5	DWBHL	0.0%
6	DMYHL	0.0%
7	DGKHL	0.0%
8	DBBHL	0.0%
9	DAAHL	0.0%
10	DSBHL	0.0%
11	DBCHL	0.0%
12	DCBHL	0.0%
13	DRSHL	0.0%
14	DBNHL	0.0%
15	DAVTL	0.5%
16	DBSTL	0.5%
17	DHDTL	0.5%
18	DSSTL	0.5%
19	Sitamau	0.5%
20	DMSTL	0.5%
21	DUNTL	0.5%
22	DSBTL	0.5%
23	DPRTL	0.5%
24	DTNTL	0.5%
25	DNMTL	0.5%
26	DBDTL	0.5%
27	DJSTL	0.5%
28	DMHTL	0.5%
29	DHPTL	0.5%
30	DHRTL	0.5%
31	JDTL	1.0%
32	SUIPL	1.0%

6.4.6. **Cost of Debt:**

The calculation of Cost of Debt post-tax can be defined as follows:

 $K(d) = K(d) \text{ pre-tax }^* (1 - T)$

Wherein:

K(d) = Cost of debt

T = tax rate as applicable

For the current valuation exercise, pre-tax cost of debt has been considered on the basis of available details and representation provided by the Investment Manager.

Further, the Investment Manager has represented to me that the current cost of debt at the Trust level is not expected to increase significantly even for any change in the Debt: Equity ratio upto the targeted Debt: Equity.

6.4.7. Weighted Average Cost of Capital (WACC):

The discount rate, or the WACC, is the weighted average of the expected return on equity and the cost of debt. The weight of each factor is determined based on the company's optimal capital structure.

Formula for calculation of WACC:

WACC = [K(d) * Debt / (Debt + Equity)] + [K(e) * (1 - Debt / (Debt + Equity))]

Accordingly, as per above, I have arrived the WACC for the explicit period of the SPVs. (Refer Appendix 2 for detailed workings).

6.4.8. Cash Accrual Factor:

Discounted cash flow require to forecast cash flows in future and discount them to the present in order to arrive at present value of the asset as on Valuation Date. To discount back the projections we use the Cash Accrual Factor ("CAF"). The Cash Accrual Factor refers to the duration between the Valuation date and the point at which each cash flow is expected to accrue.

In case of HAM Projects, the annuities are received bi-annually at a predetermined date and the concession agreement provides that the annuities would be realized in 15 days from the annuity date. Hence we have considered the annuity realizations date for the purpose of determination of the CAF Accordingly, the cash flows during each year of the projected period are discounted back from the respective annuity realization to Valuation Date.

Further, in case of State Annuity and State Annuity plus Toll Projects, we have considered the annuity dates for the purpose of determination of CAF.

In case of Toll Projects, since the cash inflows and outflows occur continuously year-round, it is assumed that the Cash Flows are received in the middle of the annual period ,i.e., Midpoint factor. Accordingly, the cash flows during each year of the projected period are discounted back from the mid-year to Valuation Date.

6.4.9. **Discounting Factor**

Discounted cash flow is equal to sum of the cash flow in each period divided by present value factor, where the present value factor is determined by raising one plus discount rate (WACC) raised to the power of the CAF.

```
DCF = [CF1 / (1+r)^{CAF1}] + [CF2 / (1+r)^{CAF2}] + ... + [CFn / (1+r)^{CAFn}]
```

Where,

CF = Cash Flows.

CAF = Cash accrual factor for particular period

R = Discount Rate (i.e. WACC)

6.5.	At the end of the agreed concession period, the rights in relation to the underlying assets, its operations, the obligation to maintain the road and the right to collect tolls from the vehicles using the road revert to the government authority that granted the concession by the SPVs. Hence, SPVs are not expected to generate cash flow after the expiry of their respective concession agreements. Accordingly, I found it appropriate not to consider terminal period value, which represents the present value at the end of explicit forecast period of all subsequent cash flows to the end of the life of the asset or into perpetuity if the asset has an indefinite life, in this valuation exercise.

<<This space is intentionally left blank>>

7. Valuation Conclusion

- 7.1. The current valuation has been carried out based on the discussed valuation methodology explained herein earlier. Further, various qualitative factors, the business dynamics and growth potential of the business, having regard to information base, management perceptions, key underlying assumptions and limitations were given due consideration.
- 7.2. I have been represented by the Investment Manager that there is no potential devolvement on account of the contingent liability as of valuation date; hence no impact has been factored in to arrive at fair EV of the SPVs.
- 7.3. Based on the above analysis, the fair EV as on the Valuation Date of the SPVs is as mentioned below:

	Explicit	Projection period	
SPVs	End Date	Balance Period	Fair Enterprise Value (INR Mn)
DLSHL	27 April 2034	~10 Years 10 Months	9,490
DKZHL	19 March 2035	~11 Years 9 Months	3,985
DYWHL	29 July 2034	~11 Years 1 Months	3,903
DTAHL	16 November 2034	~11 Years 5 Months	3,301
DWBHL	18 November 2034	~11 Years 5 Months	4,148
DMYHL	19 May 2035	~11 Years 11 Months	4,488
DGKHL	29 October 2036	~13 Years 4 Months	3,915
DAAHL	17 November 2036	~13 Years 5 Months	9,449
DBBHL	14 July 2034	~11 Years 1 Months	4,827
DSBHL	22 April 2037	~13 Years 10 Months	6,131
DBCHL	13 December 2035	~12 Years 6 Months	2,934
DAVTL	26 July 2027	~1 Years 4 Months	381
DBSTL	12 May 2028	~4 Years 10 Months	1,329
DHDTL	06 March 2030	~6 Years 8 Months	600
DSSTL	25 March 2026	~2 Years 9 Months	490
Sitamau	28 March 2026	~2 Years 9 Months	231
DMSTL	15 May 2026	~2 Years 11 Months	418
DUNTL	15 May 2027	~3 Years 11 Months	599
DSBTL	09 June 2025	~1 Years 11 Months	152
DPRTL	30 March 2030	~6 Years 9 Months	1,818
DTNTL	26 May 2028	~4 Years 11 Months	716
DNMTL	03 July 2026	~3 Years 0 Months	866
DBDTL	30 March 2027	~3 Years 9 Months	549
DJSTL	09 May 2027	~3 Years 10 Months	620
DMHTL	28 September 2026	~3 Years 3 Months	684
DHPTL	28 September 2026	~3 Years 3 Months	1,142
DHRTL	28 September 2026	~3 Years 3 Months	846
JDTL	06 September 2042	~19 Years 2 Months	20,010
SUIPL	30 March 2033	~9. Years 9 Months	270
Total			88,294

7.4. Based on the above analysis, the fair EV as on the Valuation Date of the Associates is as mentioned below:

	Explicit F					
Associates	End Date	Balance Period	Fair Enterprise Value (INR Mn)			
DCBHL	23 July 2037	~14 Years 1 Months	8,251			
DRSHL	09 November 2037	~14 Years 4 Months	5,884			
DBNHL	10 December 2037	~14 Years 5 Months	12,090			
Total			26,224			

(Refer Appendix 1 for detailed workings)

- 7.5. EV is described as the total value of the equity in a business plus the value of its debt and debt related liabilities, minus any cash or cash equivalents to meet those liabilities.
- 7.6. Valuation is based on estimates of future financial performance or opinions, which represent reasonable expectations at a particular point of time, but such information, estimates or opinions are not offered as predictions or as assurances that a particular level of income or profit will be achieved, a particular event will occur or that a particular price will be offered or accepted. Actual results achieved during the period covered by the prospective financial analysis will vary from these estimates and the variations may be material.
- 7.7. Accordingly, I have conducted sensitivity analysis on certain model inputs, the results of which are as indicated below:
 - 1. Weighted Average Cost of Capital (WACC) by increasing / decreasing it by 1.0%;
 - 2. Expenses by increasing / decreasing it by 20%

<<This space is intentionally left blank>>

1. Fair Enterprise Valuation Range based on WACC parameter (1.0%)

							INR Mn
Sr. No.	SPVs	WACC +1.0%	EV	Base WACC	EV	WACC -1.0%	EV
1	DLSHL	8.9%	9,083	7.9%	9,490	6.9%	9,929
2	DKZHL	8.9%	3,825	7.9%	3,985	6.9%	4,157
3	DYWHL	8.9%	3,741	7.9%	3,903	6.9%	4,077
4	DTAHL	9.0%	3,152	8.0%	3,301	7.0%	3,463
5	DWBHL	8.9%	3,969	7.9%	4,148	6.9%	4,342
6	DMYHL	8.9%	4,287	7.9%	4,488	6.9%	4,705
7	DGKHL	8.9%	3,754	7.9%	3,915	6.9%	4,090
8	DAAHL	8.7%	9,041	7.7%	9,449	6.7%	9,890
9	DBBHL	8.9%	4,639	7.9%	4,827	6.9%	5,032
10	DSBHL	8.7%	5,866	7.7%	6,131	6.7%	6,419
11	DBCHL	8.9%	2,817	7.9%	2,934	6.9%	3,061
12	DAVTL	9.4%	374	8.4%	381	7.4%	388
13	DBSTL	9.5%	1,299	8.5%	1,329	7.5%	1,360
14	DHDTL	9.3%	583	8.3%	600	7.3%	617
15	DSSTL	9.4%	483	8.4%	490	7.4%	496
16	Sitamau	9.5%	227	8.5%	231	7.5%	234
17	DMSTL	9.5%	412	8.5%	418	7.5%	424
18	DUNTL	9.4%	588	8.4%	599	7.4%	610
19	DSBTL	9.8%	151	8.8%	152	7.8%	154
20	DPRTL	9.5%	1,765	8.5%	1,818	7.5%	1,874
21	DTNTL	9.4%	699	8.4%	716	7.4%	733
22	DNMTL	9.5%	855	8.5%	866	7.5%	878
23	DBDTL	9.5%	539	8.5%	549	7.5%	560
24	DJSTL	9.6%	608	8.6%	620	7.6%	632
25	DMHTL	9.5%	670	8.5%	684	7.5%	699
26	DHPTL	9.6%	1,119	8.6%	1,142	7.6%	1,165
27	DHRTL	9.6%	828	8.6%	846	7.6%	865
28	JDTL	10.7%	18,495	9.7%	20,010	8.7%	21,716
29	SUIPL	10.9%	282	9.9%	270	8.9%	282
Total c	of all SPVs		84,151		88,294		92,852

							INR Mn
Sr. No.	Associates	WACC +1.0%	EV	Base WACC	EV	WACC -1.0%	EV
1	DCBHL	8.9%	7,917	7.9%	8,251	6.9%	8,613
2	DRSHL	8.8%	5,600	7.8%	5,884	6.8%	6,172
3	DBNHL	8.9%	11,542	7.9%	12,090	6.9%	12,684
Total of a	III Associates		25,059		26,224		27,468

2. Fair Enterprise Valuation Range based on Expense parameter (20%)

		EV at Expenses	EV at Base	EV at Expenses
Sr. No.	SPVs	+20.0%	Expenses	-20.0%
1	DLSHL	9,127	9,490	9,852
2	DKZHL	3,700	3,985	4,242
3	DYWHL	3,479	3,903	4,300
4	DTAHL	2,996	3,301	3,603
5	DWBHL	3,774	4,148	4,521
6	DMYHL	4,075	4,488	4,900
7	DGKHL	3,693	3,915	4,115
8	DAAHL	9,119	9,449	9,777
9	DBBHL	4,537	4,827	5,105
10	DSBHL	5,951	6,131	6,311
11	DBCHL	2,698	2,934	3,168
12	DAVTL	371	381	390
13	DBSTL	1,293	1,329	1,366
14	DHDTL	579	600	623
15	DSSTL	481	490	491
16	Sitamau	226	231	235
17	DMSTL	404	418	432
18	DUNTL	585	599	613
19	DSBTL	146	152	158
20	DPRTL	1,781	1,818	1,856
21	DTNTL	690	716	741
22	DNMTL	841	866	891
23	DBDTL	534	549	564
24	DJSTL	595	620	645
25	DMHTL	669	684	725
26	DHPTL	1,113	1,142	1,196
27	DHRTL	828	846	891
28	JDTL	19,313	20,010	20,700
29	SUIPL	251	270	290
Total o	f all SPVs	83,845	88,294	92,703

INR Mn

Sr. No.	Associates	EV at Expenses +20.0%	EV at Base Expenses	EV at Expenses -20.0%		
1	DCBHL	7,853	8,251	8,645		
2	DRSHL	5,715	5,884	6,052		
3	DBNHL	11,768	12,090	12,415		
Total of a	II Associates	25,336	26,224	27,112		

The above represents reasonable range of fair enterprise valuation of the SPVs and the Associates.

8. Additional Procedures to be complied with in accordance with InvIT regulations

Scope of Work

8.1. The Schedule V of the SEBI InvIT Regulations prescribes the minimum set of mandatory disclosures to be made in the valuation report. In this reference, the minimum disclosures in valuation report may include following information as well, so as to provide the investors with the adequate information about the valuation and other aspects of the underlying assets of the InvIT.

The additional set of disclosures, as prescribed under Schedule V of InvIT Regulations, to be made in the valuation report of the SPVs are as follows:

- List of one-time sanctions/approvals which are obtained or pending;
- · List of up to date/overdue periodic clearances;
- Statement of assets:
- Estimates of already carried as well as proposed major repairs and improvements along with estimated time of completion;
- Revenue pendencies including local authority taxes associated with SPV/ Associate and compounding charges, if any;
- On-going material litigations including tax disputes in relation to the assets, if any;
- Vulnerability to natural or induced hazards that may not have been covered in town planning/ building control.

Limitations

- 8.2. This Report is based on the information provided by the representatives of the Investment Manager. The exercise has been restricted and kept limited to and based entirely on the documents, records, files, registers and information provided to me. I have not verified the information independently with any other external source.
- 8.3. I have assumed the genuineness of all signatures, the authenticity of all documents submitted to me as original, and the conformity of the copies or extracts submitted to me with that of the original documents.
- 8.4. I have assumed that the documents submitted to me by the representatives of Investment Manager in connection with any particular issue are the only documents related to such issue.
- 8.5. I have reviewed the documents and records from the limited perspective of examining issues noted in the scope of work and I do not express any opinion as to the legal or technical implications of the same.

Analysis of Additional Set of Disclosures for the SPVs

A. List of one-time sanctions/approvals which are obtained or pending:

As informed by the Investment Manager there are no applications for government sanctions/licenses obtained by the SPVs related to the Road for which approval is pending as on 30th June 2023. The list of such sanctions/ approvals obtained by the SPVs till 30th June 2023 is provided in Appendix 3.1 to Appendix 3.24. For 4 SPVs viz. DBL Hassan Periyapatna Tollways Limited, DBL Mundargi Harapanahalli Tollways Limited, DBL Hirekerur Ranibennur Tollways Limited and DBL Kalmath Zarap Highways Limited, I was provided with the supplementary agreements entered with the respective Concessioning authorities, which stated that all listed approvals therein are in place. It is to be noted that I was not provided with documents to verify these approvals. Also, for few SPVs, I was not provided with any / complete set of documents. However, all the SPVs have received PCOD/COD and the SPVs have also started receiving annuity payments.

B. List of up to date/ overdue periodic clearances:

The Investment Manager has confirmed that the SPVs are not required to take any periodic clearances and hence there are no up to date/ overdue periodic clearances as on 30th June 2023.

C. Statement of assets included:

The details of assets of the SPVs as at 30th June 2023 are as mentioned below:

INR Mn Net Other Non -**Net Fixed** Current Sr. No. **SPVs** Intangible Current **Assets Assets Assets Assets** 1 DLSHL 7,524 1,147 2 **DKZHL** 2,868 356 3 **DYWHL** 2,924 609 4 2,528 455 **DTAHL** 5 **DWBHL** 539 3,111 6 **DMYHL** 3,173 497 7 **DGKHL** 3,279 591 8 DAAHL 7,491 1,234 9 **DBBHL** 3,892 841 10 935 **DSBHL** 4,631 2,641 373 11 **DBCHL** 0 35 12 323 68 DAVTL 13 **DBSTL** 500 1,029 184 14 DHDTL 72 571 68 15 DSSTL 0 27 382 215 16 1 55 147 80 Sitamau 17 **DMSTL** 74 324 136 193 18 **DUNTL** 38 456 19 **DSBTL** 45 112 84 20 **DPRTL** 318 1,368 155 21 **DTNTL** 622 115 61 22 **DNMTL** 824 245 23 DBDTL 508 133 24 DJSTL 600 180 25 **DMHTL** 734 203 26 **DHPTL** 1,104 365 314 27 **DHRTL** 837 28 2 31 JDTL 6,521 118 29 SUIPL 26 12 171 Total 4 7,916 54,145 10,359

Source: Investment Manager

The details of assets of the Associates as at 30th June 2023 are as mentioned below:

					INR Mn
Sr. No.	SPVs	Net Fixed Assets	Net Intangible Assets	Other Non - Current Assets	Current Assets
1	DCBHL	-	-	6,146	1,450
2	DRSHL	-	-	3,620	657
3	DBNHL	1	-	9,066	2,693
	Total	1	-	18,832	4,800

Source: Investment Manager

D. <u>Estimates of already carried as well as proposed major repairs and improvements along with estimated time of completion:</u>

I have been informed that maintenance is regularly carried out by DBL on behalf of the SPVs in order to maintain the working condition of the assets.

Major Maintenance & Repairs to be incurred by the SPVs and Associated (Refer Note 1)

																				INR Mn
SPVs	FY 24	FY 25	FY 26	FY 27	FY 28	FY 29	FY 30	FY 31	FY 32	FY 33	FY 34	FY 35	FY 36	FY 37	FY 38	FY 39	FY 40	FY 41	FY 42	FY 43
DLSHL	-	-	-	-	-	-	-	-	-	-	-	-	-	-	-	-	-	-	-	-
DKZHL	-	-	-	-	-	-	-	-	-	-	-	-	-	-	-	-	-	-	-	-
DYWHL	-	-	-	-	-	-	-	-	-	-	-	-	-	-	-	-	-	-	-	-
DTAHL	-	-	-	-	-	-	-	-	-	-	-	-	-	-	-	-	-	-	-	-
DWBHL	-	-	-	-	-	-	-	-	-	-	-	-	-	-	-	-	-	-	-	-
DMYHL	-	-	-	-	-	-	-	-	-	-	-	-	-	-	-	-	-	-	-	-
DGKHL	-	-	-	-	-	479	-	-	-	-	-	630	-	-	-	-	-	-	-	-
DAAHL	-	-	-	-	-	623	-	-	-	-	-	-	820	-	-	-	-	-	-	-
DBBHL	-	-	-	-	-	559	-	-	-	-	-	736	-	-	-	-	-	-	-	-
DSBHL	-	-	-	-	-	177	177	-	-	-	-	233	233	-	-	-	-	-	-	-
DBCHL	-	-	-	600	-	-	-	-	-	-	789	-	-	-	-	-	-	-	-	-
DCBHL	-	-	-	-	571	571	-	-	-	-	-	752	752	-	-	-	-	-	-	-
DRSHL	-	-	-	-	-	77	-	-	-	-	-	-	102	-	-	-	-	-	-	-
DBNHL	-	-	-	-	-	1,135	-	-	-	-	-	-	1,494	-	-	-	-	-	-	-
DAVTL	-	-	-	-	-	-	-	-	-	-	-	-	-	-	-	-	-	-	-	-
DBSTL	-	-	-	-	-	-	-	-	-	-	-	-	-	-	-	-	-	-	-	-
DHDTL	-	-	-	-	-	-	-	-	-	-	-	-	-	-	-	-	-	-	-	-
DSSTL	-	-	-	-	-	-	-	-	-	-	-	-	-	-	-	-	-	-	-	-
Sitamau	-	-	-	-	-	-	-	-	-	-	-	-	-	-	-	-	-	-	-	-
DMSTL	-	-	-	-	-	-	-	-	-	-	-	-	-	-	-	-	-	-	-	-
DUNTL	-	-	-	-	-	-	-	-	-	-	-	-	-	-	-	-	-	-	-	-
DSBTL	-	-	-	-	-	-	-	-	-	-	-	-	-	-	-	-	-	-	-	-
DPRTL	-	-	-	-	-	-	-	-	-	-	-	-	-	-	-	-	-	-	-	-
DTNTL	-	-	-	-	-	-	-	-	-	-	-	-	-	-	-	-	-	-	-	-
DNMTL	-	-	-	-	-	-	-	-	-	-	-	-	-	-	-	-	-	-	-	-
DBDTL	-	-	-	-	-	-	-	-	-	-	-	-	-	-	-	-	-	-	-	-
DJSTL	-	-	-	-	-	-	-	-	-	-	-	-	-	-	-	-	-	-	-	-
DMHTL	184	94	-	-	-	-	-	-	-	-	-	-	-	-	-	-	-	-	-	-
DHPTL	201	103	-	-	-	-	-	-	-	-	-	-	-	-	-	-	-	-	-	-
DHRTL	194	100	-	-	-	-	-	-	-	-	-	-	-	-	-	-	-	-	-	-
JDTL	-	-	-	-	-	-	-	-	-	-	-	-	-	-	-	-	-	-	-	-
SUIPL	-	-	-	-	-	-	-	-	-	-	-	-	-	-	-	-	-	-	-	-

Source: Investment Manager

INID NA

Note 1:

In the present case, all the SPVs and the Associates have entered into the O&M agreement with the Project Manager of InvIT and Dilip Buildcon Limited for the operations and maintenance services of the SPVs. As per the O&M Contract, I understand from the Investment Manager that DBL would be interalia responsible for incurring expenses related all repairs, replacements, reconstruction, reinstatement, improvement, general and major maintenance costs and all other expenditure required to be incurred under the applicable laws, applicable permits or the concession agreement in connection with the O&M. Accordingly, the obligation of incurring major maintenance is with the O&M contractor. The contractor i.e. DBL is expected to incur at its own cost and expenses to undertake the responsibilities of the operation and maintenance of the project including major maintenance and repairs.

As represented to us by the Investment Manager, all the SPVs except for DGKHL, DAAHL, DBBHL, DSBHL, DMHTL, DHPTL, DHRTL and JDTL, the amount payable as operating and maintenance (including Major Maintenance) expenses as per the individual schedule of the respective O&M contract, is the only amount payable by the SPVs to the contractor i.e. DBL in relation to the routine O&M costs as well as major maintenance and repairs costs. The amount payable as operating and maintenance expenses as per the individual schedule of the respective O&M agreement have been considered as part of the operating expenses. Accordingly, the costs attributable towards the major maintenance and repairs for all the SPVs except for DGKHL, DAAHL, DBBHL, DSBHL, DMHTL, DHPTL, DHRTL and JDTL is disclosed as Nil.

E. Revenue pendencies including local authority taxes associated with InvIT asset and compounding charges, if any:

Investment Manager has informed me that there are no material dues including local authority taxes (such as Municipal Tax, Property Tax, etc.) pending to be payable to the government authorities with respect to the SPVs (InvIT assets).

F. On-going material litigations including tax disputes in relation to the assets, if any:

As informed by the Investment Manager, the status of arbitration matters and status of tax assessments are updated in Appendix 4A and 4B respectively. I have noted that majority of the cases are filed by the SPVs against various entities:

Particulars	Number of Cases filed by SPVs	Number of Cases filed against SPVs
Litigations	0	0
Arbitrations	15	3

Investment Manager has informed us that it expects majority of the cases to be settled in favour of the SPVs. Further, Investment Manager has informed us that majority of the cases are having low to medium risk and accordingly no material outflow is expected against the litigations. As represented by the Investment Manager, DBL would indemnify the SPVs against any financial losses suffered or incurred in connection with any pending or threatened claims against the SPVs.

G. <u>Vulnerability to natural or induced hazards that may not have been covered in town planning/</u>building control:

Investment Manager has confirmed to me that there are no such natural or induced hazards which have not been considered in town planning/ building control.

9. Sources of Information

For the purpose of undertaking this valuation exercise, I have relied on the following sources of information provided by the Investment Manager:

- 9.1. Audited financial statements of the SPVs/ Associates for year ended 31st March 2019, 31st March 2020, 31st March 2021, 31st March 2022 and 31st March 2023;
- 9.2. Provisional financial statements of the SPVs/ Associates for three months ended 30th June 2023;
- 9.3. Projected financial information for the remaining project life for each of the SPVs and the Associates;
- 9.4. Details of projected Major Maintenance & Repairs (MMR) and Capital Expenditure (Capex);
- 9.5. Traffic Study Projection Report dated 27th January 2021 prepared by M/s Ramboll India Private Limited for JDTL;
- 9.6. Details of brought forward losses and MAT credit (as per Income Tax Act) of the SPVs/ Associates as at 30th June 2023;
- 9.7. Details of Written Down Value (WDV) (as per Income Tax Act) of assets as at 30th June 2023;
- 9.8. Concession Agreement of each of the SPVs/ Associate with respective authority;
- 9.9. Operation & Maintenance Subcontract Agreement entered for each of the SPVs/ Associate with DBL;
- 9.10. List of licenses / approvals, details of tax litigations, civil proceeding and arbitrations of the SPVs/ Associate;
- 9.11. Shareholding pattern as on 30th June 2023 of the SPVs and other entities mentioned in this Report;
- 9.12. Management Representation Letter by the Investment Manager dated 07th August 2023;
- 9.13. Relevant data and information about the SPVs and the Associate provided to us by the Investment Manager either in written or oral form or in the form of soft copy;
- 9.14. Information provided by leading database sources, market research reports and other published

The information provided to me by the Investment Manager in relation to the SPVs and the Associate included but not limited to historical financial statements, forecasts/projections, other statements and assumptions about future matters like forward-looking financial information prepared by the Investment Manager. The forecasts and projections as supplied to me are based upon assumptions about events and circumstances which are yet to occur.

I have not tested individual assumptions or attempted to substantiate the veracity or integrity of such assumptions in relation to the forward-looking financial information, however, I have made sufficient enquiries to satisfy myself that such information has been prepared on a reasonable basis.

Notwithstanding anything above, I cannot provide any assurance that the forward looking financial information will be representative of the results which will actually be achieved during the cash flow forecast period.

10. Exclusions and Limitations

- 10.1. My Report is subject to the limitations detailed hereinafter. This Report is to be read in totality, and not in parts, in conjunction with the relevant documents referred to herein.
- 10.2. Valuation analysis and results are specific to the purpose of valuation and is not intended to represent value at any time other than the valuation date of 30th June 2023 ("Valuation Date") mentioned in the Report and as per agreed terms of my engagement. It may not be valid for any other purpose or as at any other date. Also, it may not be valid if done on behalf of any other entity.
- 10.3. This Report, its contents and the results are specific to (i) the purpose of valuation agreed as per the terms of my engagements; (ii) the Valuation Date and (iii) are based on the financial information of the SPVs/ Associate till 30th June 2023. The Investment Manager has represented that the business activities of the SPVs have been carried out in normal and ordinary course between 30th June 2023 and the Report Date and that no material changes have occurred in the operations and financial position between 30th June 2023 and the Report date.
- 10.4. The scope of my assignment did not involve me performing audit tests for the purpose of expressing an opinion on the fairness or accuracy of any financial or analytical information that was provided and used by me during the course of my work. The assignment did not involve me to conduct the financial or technical feasibility study. I have not done any independent technical valuation or appraisal or due diligence of the assets or liabilities of the SPVs or any of other entity mentioned in this Report and have considered them at the value as disclosed by the SPVs in their regulatory filings or in submissions, oral or written, made to me.
- 10.5. In addition, I do not take any responsibility for any changes in the information used by me to arrive at my conclusion as set out herein which may occur subsequent to the date of my Report or by virtue of fact that the details provided to me are incorrect or inaccurate.
- 10.6. I have assumed and relied upon the truth, accuracy and completeness of the information, data and financial terms provided to me or used by me; I have assumed that the same are not misleading and do not assume or accept any liability or responsibility for any independent verification of such information or any independent technical valuation or appraisal of any of the assets, operations or liabilities of the SPVs or any other entity mentioned in the Report. Nothing has come to my knowledge to indicate that the material provided to me was misstated or incorrect or would not afford reasonable grounds upon which to base my Report.
- 10.7. This Report is intended for the sole use in connection with the purpose as set out above. It can however be relied upon and disclosed in connection with any statutory and regulatory filing in connection with the provision of SEBI InvIT Regulations. However, I will not accept any responsibility to any other party to whom this Report may be shown or who may acquire a copy of the Report, without my written consent.
- 10.8. It is clarified that this Report is not a fairness opinion under any of the stock exchange/ listing regulations. In case of any third party having access to this Report, please note this Report is not a substitute for the third party's own due diligence/ appraisal/ enquiries/ independent advice that the third party should undertake for his purpose.
- 10.9. Further, this Report is necessarily based on financial, economic, monetary, market and other conditions as in effect on, and the information made available to me or used by me up to, the date hereof. Subsequent developments in the aforementioned conditions may affect this Report and the assumptions made in preparing this Report and I shall not be obliged to update, revise or reaffirm this Report if information provided to me changes.

- 10.10. This Report is based on the information received from the sources as mentioned in Section 9 of this Report and discussions with the Investment Manager. I have assumed that no information has been withheld that could have influenced the purpose of my Report.
- 10.11. Valuation is not a precise science and the conclusions arrived at in many cases may be subjective and dependent on the exercise of individual judgment. There is, therefore, no indisputable single value. I have arrived at an indicative EV based on my analysis. While I have provided an assessment of the value based on an analysis of information available to me and within the scope of my engagement, others may place a different value on this business.
- 10.12. Any discrepancies in any table / appendix between the total and the sums of the amounts listed are due to rounding-off.
- 10.13. Valuation is based on estimates of future financial performance or opinions, which represent reasonable expectations at a particular point of time, but such information, estimates or opinions are not offered as predictions or as assurances that a particular level of income or profit will be achieved, a particular event will occur or that a particular price will be offered or accepted. Actual results achieved during the period covered by the prospective financial analysis will vary from these estimates and the variations may be material.
- 10.14. I do not carry out any validation procedures or due diligence with respect to the information provided/extracted or carry out any verification of the assets or comment on the achievability and reasonableness of the assumptions underlying the financial forecasts, save for satisfying ourselves to the extent possible that they are consistent with other information provided to me in the course of this engagement.
- 10.15. My conclusion assumes that the assets and liabilities of the SPVs, reflected in their respective latest balance sheets remain intact as of the Report date.
- 10.16. Whilst all reasonable care has been taken to ensure that the factual statements in the Report are accurate, neither myself, nor any of my associates, officers or employees shall in any way be liable or responsible either directly or indirectly for the contents stated herein. Accordingly, I make no representation or warranty, express or implied, in respect of the completeness, authenticity or accuracy of such factual statements. I expressly disclaim any and all liabilities, which may arise based upon the information used in this Report. I am not liable to any third party in relation to the issue of this Report.
- 10.17. The scope of my work has been limited both in terms of the areas of the business & operations which I have reviewed and the extent to which I have reviewed them. There may be matters, other than those noted in this Report, which might be relevant in the context of the transaction and which a wider scope might uncover.
- 10.18. For the present valuation exercise, I have also relied on information available in public domain; however the accuracy and timelines of the same has not been independently verified by me.
- 10.19. In the particular circumstances of this case, my liability (in contract or under any statute or otherwise) for any economic loss or damage arising out of or in connection with this engagement, however the loss or damage caused, shall be limited to the amount of fees actually received by me from the Investment Manager, as laid out in the engagement letter for such valuation work.
- 10.20. In rendering this Report, I have not provided any legal, regulatory, tax, accounting or actuarial advice and accordingly I do not assume any responsibility or liability in respect thereof.
- 10.21. This Report does not address the relative merits of investing in InvIT as compared with any other alternative business transaction, or other alternatives, or whether or not such alternatives could be achieved or are available.

- 10.22. I am not an advisor with respect to legal, tax and regulatory matters for the proposed transaction. No investigation of the SPVs' claim to title of assets has been made for the purpose of this Report and the SPVs' claim to such rights have been assumed to be valid. No consideration has been given to liens or encumbrances against the assets, beyond the loans disclosed in the accounts. Therefore, no responsibility is assumed for matters of a legal nature.
- 10.23. I have no present or planned future interest in the Trust, the Investment Manager or the SPVs and the fee for this Report is not contingent upon the values reported herein. My valuation analysis should not be construed as investment advice; specifically, I do not express any opinion on the suitability or otherwise of entering into any financial or other transaction with the Investment Manager or SPVs.
- 10.24. I have submitted the draft valuation report to the Trust and Investment Manager for confirmation of accuracy of the factual data used in my analysis and to prevent any error or inaccuracy in this Report.

10.25. Limitation of Liabilities

- i. It is agreed that, having regard to the RV's interest in limiting the personal liability and exposure to litigation of its personnel, the Sponsor, the Investment Manager and the Trust will not bring any claim in respect of any damage against any of RV personally.
- ii. In no circumstances RV shall be responsible for any consequential, special, direct, indirect, punitive or incidental loss, damages or expenses (including loss of profits, data, business, opportunity cost, goodwill or indemnification) in connection with the performance of the services whether such damages are based on breach of contract, tort, strict liability, breach of warranty, negligence, or otherwise, even if the Investment Manager had contemplated and communicated to RV the likelihood of such damages. Any decision to act upon the deliverables (including this Report) is to be made by the Investment Manager and no communication by RV should be treated as an invitation or inducement to engage the Investment Manager to act upon the deliverable(s).
- iii. It is clarified that the Investment Manager will be solely responsible for any delays, additional costs, or other liabilities caused by or associated with any deficiencies in their responsibilities, misrepresentations, incorrect and incomplete information including information provided to determine the assumptions.
- iv. RV will not be liable if any loss arises due to the provision of false, misleading or incomplete information or documentation by the Investment Manager.

10.26. Further, this Report is necessarily based on financial, economic, monetary, market and other conditions as in effect on, and the information made available to me or used by me up to, the date hereof. Subsequent developments in the aforementioned conditions may affect this Report and the assumptions made in preparing this Report and I shall not be obliged to update, revise or reaffirm this Report if information provided to me changes.

Yours faithfully,

SWAMINATHAN Digitally signed by SWAMINATHAN SUNDARARAMAN Date: 2023.08.14 15:16:07 +05'30'

S. Sundararaman

Registered Valuer

IBBI Registration No.: IBBI/RV/06/2018/10238 Asset Class: Securities or Financial Assets

Place: Chennai

UDIN: 23028423BGYWHQ4806

<<This space is intentionally left blank>>

Appendix 1 – Valuation of SPVs and Associates as on 30th June 2023

Abbreviations	Meaning
EBITDA	Operating Earnings Before Interest, Taxes, Depreciation and Amortization
MME	Actual Major Maintenance Expenses incurred during the year
Capex	Capital Expenditure
Wcap	Incremental Working Capital
FCFF	Free Cash Flow to the Firm
CAF	Cash Accrual Factor
DF	Discounting Factor
PVFCFF	Present value of Free Cash Flow to the Firm

<<This space is intentionally left blank>>

Appendix 1.1 – Valuation of DLSHL as on 30th June 2023 under the DCF Method

WACC	7.90%									INR Mn
Annuity Period Ended	Cash Receipt	Cash EBITDA	MMR	Capex	Wcap	Tax	FCFF	CAF	DF	PVFCFF
Oct-23	918	746	-	-	(87)	120	714	0.37	0.97	694
Apr-24	911	734	-	-	-	115	619	0.87	0.94	579
Oct-24	905	778	-	-	-	111	667	1.37	0.90	601
Apr-25	899	774	-	-	-	106	668	1.87	0.87	580
Oct-25	893	768	-	-	-	102	666	2.37	0.84	557
Apr-26	886	754	-	-	-	96	657	2.87	0.80	529
Oct-26	878	746	-	-	-	92	654	3.37	0.77	507
Apr-27	872	732	-	-	-	86	646	3.87	0.75	482
Oct-27	864	724	-	-	-	81	643	4.37	0.72	462
Apr-28	856	708	-	-	-	74	634	4.87	0.69	438
Oct-28	849	700	-	-	-	69	632	5.37	0.67	420
Apr-29	841	683	-	-	-	61	622	5.87	0.64	398
Oct-29	832	674	-	-	-	55	619	6.37	0.62	382
Apr-30	823	655	-	-	-	48	607	6.87	0.59	361
Oct-30	814	646	-	-	-	41	605	7.37	0.57	346
Apr-31	805	626	-	-	-	33	594	7.87	0.55	327
Oct-31	788	609	-	-	-	26	584	8.37	0.53	309
Apr-32	761	571	-	-	-	16	555	8.87	0.51	283
Oct-32	760	570	-	-	-	9	561	9.38	0.49	276
Apr-33	768	632	-	-	-	10	621	9.87	0.47	294
Oct-33	744	607	-	-	-	2	605	10.38	0.46	276
Apr-34	714	466	-	-	(426)	-	892	10.87	0.44	391
Enterprise Valu	ie									9,490

Appendix 1.2 – Valuation of DKZHL as on 30th June 2023 under the DCF Method

WACC	7.88%									INR Mn
Annuity Period Ended	Cash Receipt	Cash EBITDA	MMR	Capex	Wcap	Tax	FCFF	CAF	DF	PVFCFF
Sep-23	437	355	-	-	(42)	73	323	0.26	0.98	317
Mar-24	435	363	-	-	-	72	291	0.76	0.94	275
Sep-24	433	324	-	-	-	60	264	1.27	0.91	240
Mar-25	430	367	-	-	-	60	307	1.76	0.87	269
Sep-25	427	364	-	-	-	58	306	2.27	0.84	257
Mar-26	424	342	-	-	-	53	289	2.76	0.81	234
Sep-26	421	338	-	-	-	51	287	3.27	0.78	224
Mar-27	418	242	-	-	-	33	209	3.76	0.75	157
Sep-27	415	239	-	-	-	31	208	4.27	0.72	150
Mar-28	412	335	-	-	-	46	289	4.76	0.70	201
Sep-28	409	331	-	-	-	44	288	5.27	0.67	193
Mar-29	405	323	-	-	-	40	282	5.76	0.65	182
Sep-29	402	319	-	-	-	38	281	6.27	0.62	175
Mar-30	398	293	-	-	-	31	262	6.76	0.60	156
Sep-30	394	288	-	-	-	28	260	7.27	0.58	150
Mar-31	390	222	-	-	-	13	209	7.76	0.55	116
Sep-31	386	217	-	-	-	10	208	8.27	0.53	111
Mar-32	382	277	-	-	-	18	259	8.77	0.51	133
Sep-32	374	269	-	-	-	13	255	9.27	0.49	126
Mar-33	362	251	-	-	-	9	242	9.77	0.48	115
Sep-33	361	250	-	-	-	5	245	10.27	0.46	112
Mar-34	365	179	-	-	-	-	179	10.77	0.44	79
Sep-34	354	168	-	-	-	-	168	11.27	0.42	71
Mar-35	340	63	-	-	207	-	-143	11.77	0.41	(59)
Enterprise Valu	e									3,985

Appendix 1.3 – Valuation of DYWHPL as on 30th June 2023 under the DCF Method

WACC	7.93%									INR Mn
Annuity Period Ended	Cash Receipt	Cash EBITDA	MMR	Capex	Wcap	Tax	FCFF	CAF	DF	PVFCFF
Jul-23	492	382	-	-	(7)	84	305	0.12	0.99	302
Jan-24	489	327	-	-	-	65	262	0.62	0.95	250
Jul-24	486	307	-	-	-	60	247	1.12	0.92	226
Jan-25	482	303	-	-	-	59	245	1.63	0.88	216
Jul-25	479	291	-	-	-	46	245	2.12	0.85	208
Jan-26	476	291	-	-	-	44	246	2.63	0.82	202
Jul-26	472	361	-	-	-	55	306	3.12	0.79	241
Jan-27	468	357	-	-	-	53	304	3.63	0.76	231
Jul-27	465	279	-	-	-	37	241	4.12	0.73	176
Jan-28	461	275	-	-	-	35	240	4.63	0.70	169
Jul-28	457	290	-	-	-	35	255	5.13	0.68	172
Jan-29	453	286	-	-	-	32	254	5.63	0.65	165
Jul-29	449	260	-	-	-	25	235	6.13	0.63	147
Jan-30	444	255	-	-	-	22	233	6.63	0.60	141
Jul-30	439	289	-	-	-	25	265	7.13	0.58	154
Jan-31	435	285	-	-	-	21	264	7.63	0.56	147
Jul-31	430	241	-	-	-	9	232	8.13	0.54	125
Jan-32	421	232	-	-	-	5	227	8.63	0.52	117
Jul-32	407	100	-	-	-	-	100	9.13	0.50	50
Jan-33	406	100	-	-	-	-	100	9.63	0.48	48
Jul-33	410	303	-	-	-	5	299	10.13	0.46	138
Jan-34	398	290	-	-	-	-	290	10.63	0.44	129
Jul-34	382	183	-	-	(165)	-	348	11.13	0.43	149
Enterprise Valu	e									3,903

Appendix 1.4 – Valuation of DTAHL as on 30th June 2023 under the DCF Method

WACC	7.96%									INR Mn
Annuity Period Ended	Cash Receipt	Cash EBITDA	MMR	Capex	Wcap	Tax	FCFF	CAF	DF	PVFCFF
Nov-23	406	310	-	-	(16)	68	257	0.42	0.97	249
May-24	403	278	-	-	-	52	226	0.92	0.93	210
Nov-24	401	282	-	-	-	52	230	1.42	0.90	206
May-25	398	279	-	-	-	51	228	1.92	0.86	197
Nov-25	396	232	-	-	-	41	191	2.42	0.83	158
May-26	393	229	-	-	-	40	189	2.92	0.80	151
Nov-26	390	224	-	-	-	36	188	3.42	0.77	145
May-27	387	240	-	-	-	34	206	3.92	0.74	152
Nov-27	384	283	-	-	-	40	243	4.42	0.71	173
May-28	381	279	-	-	-	38	242	4.92	0.69	166
Nov-28	378	284	-	-	-	37	248	5.43	0.66	163
May-29	375	281	-	-	-	34	247	5.92	0.64	157
Nov-29	371	196	-	-	-	17	179	6.43	0.61	109
May-30	368	191	-	-	-	14	178	6.92	0.59	105
Nov-30	364	230	-	-	-	19	212	7.43	0.57	120
May-31	360	226	-	-	-	15	211	7.92	0.54	115
Nov-31	356	213	-	-	-	10	203	8.43	0.52	106
May-32	349	205	-	-	-	7	199	8.93	0.50	100
Nov-32	338	196	-	-	-	3	193	9.43	0.49	94
May-33	337	195	-	-	-	-	195	9.93	0.47	91
Nov-33	341	198	-	-	-	-	198	10.43	0.45	89
May-34	330	187	-	-	-	-	187	10.93	0.43	81
Nov-34	318	174	-	-	(217)	-	391	11.43	0.42	163
Enterprise Valu	ie									3,301

Appendix 1.5 - Valuation of DWBHL as on 30th June 2023 under the DCF Method

WACC	7.90%									INR Mn
Annuity Period Ended	Cash Receipt	Cash EBITDA	MMR	Capex	Wcap	Tax	FCFF	CAF	DF	PVFCFF
Nov-23	498	413	-	-	(9)	85	337	0.43	0.97	326
May-24	495	401	-	-	-	70	331	0.93	0.93	308
Nov-24	492	372	-	-	-	64	308	1.43	0.90	276
May-25	488	368	-	-	-	62	306	1.93	0.86	264
Nov-25	485	290	-	-	-	47	243	2.43	0.83	202
May-26	482	287	-	-	-	45	241	2.93	0.80	193
Nov-26	478	369	-	-	-	58	311	3.43	0.77	240
May-27	474	365	-	-	-	56	309	3.93	0.74	229
Nov-27	470	291	-	-	-	41	250	4.43	0.71	178
May-28	467	286	-	-	-	38	248	4.93	0.69	170
Nov-28	462	328	-	-	-	42	286	5.43	0.66	189
May-29	458	324	-	-	-	39	285	5.93	0.64	181
Nov-29	454	273	-	-	-	28	246	6.43	0.61	151
May-30	450	268	-	-	-	24	244	6.93	0.59	144
Nov-30	445	303	-	-	-	27	276	7.43	0.57	157
May-31	440	298	-	-	-	23	275	7.93	0.55	150
Nov-31	435	253	-	-	-	11	242	8.43	0.53	127
May-32	426	243	-	-	-	7	236	8.93	0.51	120
Nov-32	412	99	-	-	-	-	99	9.44	0.49	48
May-33	411	97	-	-	-	-	97	9.93	0.47	46
Nov-33	415	320	-	-	-	7	313	10.44	0.45	141
May-34	402	306	-	-	-	1	305	10.93	0.44	133
Nov-34	386	212	-	-	(202)	-	413	11.44	0.42	173
Enterprise Valu	е									4,148

Appendix 1.6 – Valuation of DMYHL as on 30th June 2023 under the DCF Method

WACC	7.93%									INR Mn
Annuity Period Ended	Cash Receipt	Cash EBITDA	MMR	Capex	Wcap	Тах	FCFF	CAF	DF	PVFCFF
Nov-23	537	449	-	-	(40)	93	397	0.43	0.97	384
May-24	534	418	-	-	-	91	327	0.93	0.93	304
Nov-24	531	383	-	-	-	72	311	1.43	0.90	279
May-25	527	362	-	-	-	67	296	1.93	0.86	255
Nov-25	524	357	-	-	-	65	292	2.43	0.83	242
May-26	520	319	-	-	-	51	268	2.93	0.80	214
Nov-26	517	316	-	-	-	49	267	3.43	0.77	205
May-27	513	398	-	-	-	62	336	3.93	0.74	249
Nov-27	508	394	-	-	-	59	334	4.43	0.71	238
May-28	505	299	-	-	-	41	258	4.93	0.69	177
Nov-28	500	295	-	-	-	38	257	5.44	0.66	170
May-29	496	317	-	-	-	40	277	5.93	0.64	176
Nov-29	492	312	-	-	-	36	276	6.44	0.61	169
May-30	487	288	-	-	-	29	259	6.93	0.59	152
Nov-30	482	283	-	-	-	25	257	7.44	0.57	146
May-31	477	322	-	-	-	29	293	7.93	0.55	160
Nov-31	472	317	-	-	-	25	292	8.44	0.53	154
May-32	466	273	-	-	-	13	260	8.93	0.51	131
Nov-32	456	263	-	-	-	8	255	9.44	0.49	124
May-33	441	128	-	-	-	-	128	9.93	0.47	60
Nov-33	440	127	-	-	-	-	127	10.44	0.45	57
May-34	445	312	-	-	-	3	310	10.93	0.43	135
Nov-34	431	298	-	-	-	-	298	11.44	0.42	125
May-35	414	206	-	-	(244)	-	450	11.93	0.40	181
Enterprise Value	е									4,488

Appendix 1.7 – Valuation of DGKHL as on 30th June 2023 under the DCF Method

WACC	7.91%									INR Mn
Annuity Period Ended	Cash Receipt	Cash EBITDA	MMR	Capex	Wcap	Tax	FCFF	CAF	DF	PVFCFF
Oct-23	377	338	-	-	(68)	53	352	0.33	0.98	344
Apr-24	374	333	-	-	(67)	51	349	0.83	0.94	328
Oct-24	371	330	-	-	(67)	50	347	1.33	0.90	313
Apr-25	368	325	-	-	(62)	49	339	1.83	0.87	295
Oct-25	365	323	-	-	-	47	275	2.33	0.84	231
Apr-26	362	318	-	-	-	46	272	2.83	0.81	219
Oct-26	359	315	-	-	-	44	270	3.33	0.78	210
Apr-27	356	309	-	-	-	42	267	3.83	0.75	199
Oct-27	353	306	-	-	-	41	265	4.33	0.72	191
Apr-28	349	301	239	-	-	-	61	4.84	0.69	42
Oct-28	345	297	239	-	-	-	58	5.34	0.67	38
Apr-29	342	291	-	-	-	35	256	5.84	0.64	164
Oct-29	338	287	-	-	-	33	254	6.34	0.62	157
Apr-30	334	281	-	-	-	31	251	6.84	0.59	149
Oct-30	330	277	-	-	-	29	248	7.34	0.57	142
Apr-31	326	271	-	-	-	26	245	7.84	0.55	135
Oct-31	321	266	-	-	-	30	237	8.34	0.53	126
Apr-32	317	259	-	-	-	67	192	8.84	0.51	98
Oct-32	312	255	-	-	-	67	188	9.34	0.49	92
Apr-33	307	247	-	-	-	66	182	9.84	0.47	86
Oct-33	302	242	-	-	-	65	177	10.34	0.46	81
Apr-34	295	232	-	-	-	54	178	10.84	0.44	78
Oct-34	283	221	-	-	-	52	169	11.34	0.42	71
Apr-35	281	216	315	-	-	-	-99	11.84	0.41	(40)
Oct-35	282	217	315	-	-	-	-98	12.34	0.39	(38)
Apr-36	272	204	-	-	-	-	204	12.84	0.38	77
Oct-36	259	254	-	-	(142)	40	356	13.34	0.36	129
Enterprise Value	е									3,915

Appendix 1.8 – Valuation of DAAHL as on $30^{\rm th}$ June 2023 under the DCF Method

WACC	7.74%									INR Mn
Annuity Period	Cash	Cash	MMR	Capex	Wcap	Tax	FCFF	CAF	DF	PVFCFF
Ended	Receipt	EBITDA	IVIIVIIX	Сарех	wcap	Iax	1 01 1	<u> </u>		1 11 011
Nov-23	833	760	-	-	150	(120)	790	0.40	0.97	767
May-24	826	751	-	-	149	(116)	783	0.90	0.94	733
Nov-24	819	744	-	-	147	(113)	778	1.40	0.90	701
May-25	812	734	-	-	146	(110)	770	1.90	0.87	669
Nov-25	805	727	-	-	118	(107)	738	2.40	0.84	617
May-26	798	717	-	-	-	(103)	614	2.90	0.81	495
Nov-26	790	709	-	-	-	(100)	610	3.40	0.78	473
May-27	782	698	-	-	-	(96)	603	3.90	0.75	451
Nov-27	775	691	-	-	-	(92)	599	4.40	0.72	431
May-28	767	679	(311)	-	-	(33)	335	4.90	0.69	232
Nov-28	758	671	(311)	-	-	(29)	330	5.40	0.67	221
May-29	749	658	-	-	-	(79)	579	5.90	0.64	373
Nov-29	740	649	-	-	-	(75)	575	6.40	0.62	357
May-30	731	637	-	-	-	(70)	567	6.90	0.60	339
Nov-30	721	627	-	-	-	(65)	562	7.40	0.58	323
May-31	712	614	-	-	-	(60)	554	7.90	0.56	307
Nov-31	702	604	-	-	-	(55)	549	8.40	0.53	293
May-32	691	589	-	-	-	(49)	540	8.90	0.52	278
Nov-32	680	577	-	-	-	(44)	534	9.41	0.50	265
May-33	669	562	-	-	-	(136)	427	9.90	0.48	204
Nov-33	657	551	-	-	-	(147)	404	10.41	0.46	186
May-34	639	529	-	-	-	(142)	386	10.90	0.44	171
Nov-34	613	503	-	-	-	(136)	367	11.41	0.43	157
May-35	608	493	(410)	-	-	(15)	69	11.90	0.41	28
Nov-35	610	495	(410)	-	-	(16)	69	12.41	0.40	27
May-36	586	466	-	-	-	(129)	337	12.90	0.38	129
Nov-36	557	532	-	-	174	(107)	598	13.41	0.37	220
Enterprise Valu	ie									9,449

Appendix 1.9 – Valuation of DBBHL as on $30^{\rm th}$ June 2023 under the DCF Method

WACC	7.92%									INR Mn
Annuity Period	Cash	Cash	MMR	Capex	Wcap	Tax	FCFF	CAF	DF	PVFCFF
Ended	Receipt	EBITDA	IVIIVIIX	Оарсх	Weap	I UA	1 01 1	OAI .	<u> </u>	1 11 011
Jul-23	443	395	-	-	80	(63)	411	0.04	1.00	410
Jan-24	440	392	-	-	79	(62)	409	0.54	0.96	393
Jul-24	436	387	-	-	79	(60)	405	1.04	0.92	374
Jan-25	433	383	-	-	78	(59)	403	1.54	0.89	358
Jul-25	429	378	-	-	47	(57)	368	2.04	0.86	315
Jan-26	426	374	-	-	-	(55)	319	2.54	0.82	263
Jul-26	422	368	-	-	-	(53)	315	3.04	0.79	250
Jan-27	418	365	-	-	-	(51)	313	3.54	0.76	239
Jul-27	414	358	-	-	-	(49)	309	4.04	0.73	227
Jan-28	411	355	-	-	-	(47)	307	4.54	0.71	217
Jul-28	406	348	(280)	-	-	-	69	5.04	0.68	47
Jan-29	402	344	(280)	-	-	-	64	5.55	0.66	42
Jul-29	397	337	-	-	-	(40)	296	6.04	0.63	187
Jan-30	393	332	-	-	-	(38)	294	6.55	0.61	179
Jul-30	388	325	-	-	-	(35)	290	7.04	0.58	169
Jan-31	383	320	-	-	-	(33)	287	7.55	0.56	161
Jul-31	379	313	-	-	-	(30)	283	8.04	0.54	153
Jan-32	374	308	-	-	-	(28)	280	8.55	0.52	146
Jul-32	368	299	-	-	-	(68)	232	9.05	0.50	116
Jan-33	362	294	-	-	-	(67)	226	9.55	0.48	109
Jul-33	357	285	-	-	-	(66)	219	10.05	0.46	102
Jan-34	351	279	-	-	-	(65)	214	10.55	0.45	96
Jul-34	342	267	-	-	-	(63)	204	11.05	0.43	88
Jan-35	329	254	-	-	-	(60)	194	11.55	0.41	80
Jul-35	326	248	(368)	-	-	-	-120	12.05	0.40	(48)
Jan-36	327	249	(368)	-	-	-	-119	12.55	0.38	(46)
Jul-36	315	233	-	-	-	-	233	13.05	0.37	86
Jan-37	300	259	-	-	94	(37)	316	13.55	0.36	113
Enterprise Valu	ie									4,827

Appendix 1.10 - Valuation of DSBHL as on 30th June 2023 under the DCF Method

WACC	7.69%									INR Mn
Annuity Period Ended	Cash Receipt	Cash EBITDA	MMR	Capex	Wcap	Tax	FCFF	CAF	DF	PVFCFF
Oct-23	522	484	-	-	94	(77)	501	0.35	0.97	488
Apr-24	518	478	-	-	93	(75)	496	0.85	0.94	466
Oct-24	514	475	-	-	93	(73)	494	1.36	0.90	447
Apr-25	510	468	-	-	92	(71)	489	1.85	0.87	426
Oct-25	506	465	-	-	91	(69)	486	2.36	0.84	408
Apr-26	501	458	-	-	11	(67)	402	2.85	0.81	326
Oct-26	498	455	-	-	-	(65)	389	3.36	0.78	304
Apr-27	493	448	-	-	-	(63)	385	3.85	0.75	289
Oct-27	488	443	-	-	-	(61)	382	4.36	0.72	277
Apr-28	483	436	-	-	-	(58)	378	4.86	0.70	264
Oct-28	479	432	(177)	-	-	(25)	230	5.36	0.67	155
Apr-29	473	424	(177)	-	-	(22)	225	5.86	0.65	146
Oct-29	468	419	-	-	-	(51)	369	6.36	0.62	230
Apr-30	462	411	-	-	-	(48)	364	6.86	0.60	219
Oct-30	457	406	-	-	-	(45)	361	7.36	0.58	209
Apr-31	451	398	-	-	-	(42)	356	7.86	0.56	199
Oct-31	446	393	-	-	-	(48)	345	8.36	0.54	186
Apr-32	439	384	-	-	-	(99)	285	8.86	0.52	148
Oct-32	433	378	-	-	-	(98)	279	9.36	0.50	140
Apr-33	426	368	-	-	-	(97)	271	9.86	0.48	130
Oct-33	420	362	-	-	-	(97)	265	10.36	0.46	123
Apr-34	412	352	-	-	-	(95)	257	10.86	0.45	115
Oct-34	402	341	-	-	-	(93)	249	11.36	0.43	107
Apr-35	385	322	-	-	-	(88)	234	11.86	0.42	97
Oct-35	383	320	(233)	-	-	(19)	68	12.36	0.40	27
Apr-36	383	318	(233)	-	-	(19)	66	12.86	0.39	25
Oct-36	369	304	-	-	-	(84)	219	13.36	0.37	81
Apr-37	351	343	-	-	4	(72)	275	13.86	0.36	98
Enterprise Valu	ie									6,131

Appendix 1.11 – Valuation of DBCHL as on 30th June 2023 under the DCF Method

WACC	7.90%									INR Mn
Annuity Period Ended	Cash Receipt	Cash EBITDA	MMR	Capex	Wcap	Tax	FCFF	CAF	DF	PVFCFF
Dec-23	349	307	-	-	58	(50)	314	0.50	0.96	303
Jun-24	346	301	-	-	50	(49)	303	1.00	0.93	280
Dec-24	344	298	-	-	-	(48)	251	1.50	0.89	224
Jun-25	341	294	-	-	-	(46)	248	2.00	0.86	213
Dec-25	338	291	-	-	-	(45)	246	2.50	0.83	203
Jun-26	335	286	-	-	-	(43)	243	3.00	0.80	193
Dec-26	332	283	-	-	-	(41)	241	3.50	0.77	185
Jun-27	329	278	(300)	-	-	-	(22)	4.00	0.74	(16)
Dec-27	325	274	(300)	-	-	-	(26)	4.50	0.71	(18)
Jun-28	322	269	-	-	-	(36)	233	5.00	0.68	159
Dec-28	319	265	-	-	-	(34)	231	5.50	0.66	152
Jun-29	315	259	-	-	-	(32)	228	6.00	0.63	144
Dec-29	311	255	-	-	-	(30)	225	6.50	0.61	138
Jun-30	308	250	-	-	-	(27)	222	7.00	0.59	131
Dec-30	304	245	-	-	-	(49)	197	7.50	0.57	111
Jun-31	300	239	-	-	-	(63)	176	8.00	0.54	96
Dec-31	295	234	-	-	-	(63)	172	8.50	0.52	90
Jun-32	291	228	-	-	-	(61)	166	9.00	0.50	84
Dec-32	286	223	-	-	-	(61)	162	9.50	0.49	79
Jun-33	279	213	-	-	-	(58)	155	10.00	0.47	72
Dec-33	269	203	-	-	-	(56)	147	10.50	0.45	66
Jun-34	267	198	(395)	-	(8)	-	(204)	11.00	0.43	(89)
Dec-34	268	199	(395)	-	(8)	-	(204)	11.50	0.42	(85)
Jun-35	259	187	-	-	16	-	202	12.00	0.40	81
Dec-35	247	217	-	-	145	(3)	360	12.50	0.39	139
Enterpri	se Value									2,934

Appendix 1.12 - Valuation of DCBHL as on 30th June 2023 under the DCF Method

WACC	7.86%									INR Mn
Annuity Period	Cash	Cash	MMR	Capex	Wcap	Tax	FCFF	CAF	DF	PVFCFF
Ended		EBITDA		Спрои	Попр					
Jul-23	737	678	-	-	125	(111)	692	0.10	0.99	687
Jan-24	732	673	-	-	126	(109)	690	0.60	0.96	659
Jul-24	727	666	-	-	125	(107)	685	1.10	0.92	630
Jan-25	721	660	-	-	124	(104)	680	1.60	0.89	602
Jul-25	716	652	-	-	123	(101)	674	2.10	0.85	575
Jan-26	709	646	-	-	32	(99)	579	2.60	0.82	476
Jul-26	704	638	-	-	-	(96)	542	3.10	0.79	429
Jan-27	697	631	-	-	-	(93)	538	3.60	0.76	410
Jul-27	691	623	-	-	-	(90)	533	4.10	0.73	391
Jan-28	684	615	-	-	-	(86)	529	4.60	0.71	373
Jul-28	678	607	(571)	-	-	-	35	5.10	0.68	24
Jan-29	671	599	(571)	-	-	-	28	5.61	0.65	18
Jul-29	664	589	-	-	-	(76)	514	6.10	0.63	324
Jan-30	655	581	-	-	-	(72)	509	6.61	0.61	309
Jul-30	649	571	-	-	-	(68)	503	7.10	0.58	294
Jan-31	640	563	-	-	-	(64)	499	7.61	0.56	281
Jul-31	632	552	-	-	-	(59)	492	8.10	0.54	267
Jan-32	624	543	-	-	-	(71)	472	8.61	0.52	246
Jul-32	616	532	-	-	-	(140)	392	9.10	0.50	197
Jan-33	606	522	-	-	-	(139)	384	9.61	0.48	185
Jul-33	597	510	-	-	-	(137)	373	10.10	0.47	174
Jan-34	587	500	-	-	-	(135)	364	10.61	0.45	163
Jul-34	577	487	-	-	-	(133)	354	11.10	0.43	153
Jan-35	561	471	-	-	-	(129)	342	11.61	0.42	142
Jul-35	540	446	(752)	-	-	-	(306)	12.10	0.40	(123)
Jan-36	535	440	(752)	-	-	-	(312)	12.61	0.39	(120)
Jul-36	537	439	-	-	-	(6)	433	13.11	0.37	160
Jan-37	516	417	-	-	-	(47)	371	13.61	0.36	132
Jul-37	491	428	-	-	221	(86)	563	14.11	0.34	193
										8,251

Appendix 1.13 - Valuation of DRSHL as on 30th June 2023 under the DCF Method

WACC	7.82%									INR Mn
Annuity Period Ended	Cash Receipt	Cash EBITDA	MMR	Capex	Wcap	Тах	FCFF	CAF	DF	PVFCFF
Nov-23	494	446	-	-	88	(76)	458	0.40	0.97	444
May-24	491	441	-	-	84	(74)	450	0.90	0.93	421
Nov-24	488	437	-	-	83	(73)	448	1.41	0.90	403
May-25	484	432	-	-	82	(71)	443	1.90	0.87	384
Nov-25	480	428	-	-	68	(69)	427	2.41	0.83	356
May-26	476	422	-	-	-	(67)	355	2.90	0.80	285
Nov-26	473	418	-	-	-	(66)	353	3.41	0.77	273
May-27	469	413	-	-	-	(64)	349	3.90	0.75	260
Nov-27	464	408	-	-	-	(62)	347	4.41	0.72	249
May-28	460	402	-	-	-	(59)	342	4.90	0.69	237
Nov-28	456	397	-	-	-	(57)	340	5.41	0.67	226
May-29	452	391	(39)	-	-	(48)	304	5.90	0.64	195
Nov-29	447	386	(39)	-	-	(46)	302	6.41	0.62	186
May-30	442	379	-	-	-	(50)	329	6.90	0.59	196
Nov-30	437	374	-	-	-	(47)	327	7.41	0.57	187
May-31	432	366	-	-	-	(44)	322	7.90	0.55	178
Nov-31	426	361	-	-	-	(41)	319	8.41	0.53	169
May-32	421	353	-	-	-	(38)	315	8.91	0.51	161
Nov-32	416	347	-	-	-	(87)	260	9.41	0.49	128
May-33	410	339	-	-	-	(88)	250	9.91	0.47	119
Nov-33	403	332	-	-	-	(88)	244	10.41	0.46	112
May-34	397	323	-	-	-	(75)	249	10.91	0.44	109
Nov-34	391	317	-	-	-	(74)	243	11.41	0.42	103
May-35	381	304	-	-	-	(71)	233	11.91	0.41	95
Nov-35	366	289	-	-	-	(68)	221	12.41	0.39	87
May-36	364	283	(51)	-	-	(55)	178	12.91	0.38	67
Nov-36	365	285	(51)	-	-	(55)	178	13.41	0.36	65
May-37	351	268	-	-	-	(64)	203	13.91	0.35	71
Nov-37	335	318	-	-	92	(59)	351	14.41	0.34	118
Enterprise Value	е									5,884

Appendix 1.14 - Valuation of DBNHL as on 30th June 2023 under the DCF Method

WACC	7.94%									INR Mn
Annuity Period Ended	Cash Receipt	Cash EBITDA	MMR	Capex	Wcap	Тах	FCFF	CAF	DF	PVFCFF
Dec-23	989	938	-	-	172	(147)	964	0.49	0.96	929
Jun-24	982	930	-	-	170	(143)	957	0.99	0.93	887
Dec-24	975	923	-	-	169	(140)	951	1.49	0.89	849
Jun-25	968	913	-	-	167	(136)	944	1.99	0.86	811
Dec-25	959	905	-	-	165	(133)	937	2.49	0.83	775
Jun-26	951	895	-	-	164	(129)	929	2.99	0.80	739
Dec-26	943	887	-	-	110	(126)	871	3.49	0.77	667
Jun-27	935	876	-	-	-	(121)	755	3.99	0.74	556
Dec-27	926	867	-	-	-	(117)	749	4.49	0.71	532
Jun-28	917	855	-	-	-	(113)	742	4.99	0.68	507
Dec-28	908	846	-	-	-	(109)	737	5.49	0.66	485
Jun-29	899	834	-	(568)	-	(5)	262	5.99	0.63	166
Dec-29	888	824	-	(568)	-	(0)	256	6.49	0.61	156
Jun-30	878	811	-	-	-	(94)	717	6.99	0.59	420
Dec-30	867	801	-	-	-	(89)	711	7.49	0.56	401
Jun-31	857	787	-	-	-	(84)	703	7.99	0.54	382
Dec-31	845	775	-	-	-	(79)	697	8.49	0.52	364
Jun-32	834	762	-	-	-	(73)	689	8.99	0.50	347
Dec-32	822	750	-	-	-	(67)	682	9.50	0.48	330
Jun-33	810	734	-	-	-	(61)	673	9.99	0.47	314
Dec-33	797	721	-	-	-	(55)	666	10.50	0.45	299
Jun-34	784	705	-	-	-	(48)	657	10.99	0.43	284
Dec-34	770	691	-	-	-	(100)	591	11.50	0.42	246
Jun-35	750	667	-	-	-	(180)	487	11.99	0.40	195
Dec-35	719	637	-	-	-	(173)	464	12.50	0.39	179
Jun-36	713	627	-	(747)	-	-	(120)	13.00	0.37	(44)
Dec-36	715	629	-	(747)	-	-	(118)	13.50	0.36	(42)
Jun-37	687	597	-	-	-	(75)	522	14.00	0.34	179
Dec-37	653	618	-	-	42	(120)	540	14.50	0.33	178
Enterprise Valu	е									12,090

Appendix 1.15 - Valuation of DAVTL as on 30th June 2023 under the DCF Method

WACC	8.44%									INR Mn
Annuity Period Ended	Cash Receipt	Cash EBITDA	MMR	Capex	Wcap	Tax	FCFF	CAF	DF	PVFCFF
Jul-23	62.22	53.10	-	-	-	(3.33)	49.76	0.11	0.99	49.31
Jan-24	62.22	53.10	-	-	-	(3.05)	50.05	0.62	0.95	47.61
Jul-24	62.93	53.26	-	-	-	(2.77)	50.49	1.12	0.91	46.13
Jan-25	62.93	53.26	-	-	-	(2.46)	50.81	1.62	0.88	44.56
Jul-25	63.68	53.85	-	-	-	(2.22)	51.63	2.12	0.84	43.50
Jan-26	63.68	53.85	-	-	-	(1.86)	51.98	2.62	0.81	42.04
Jul-26	64.48	53.73	-	-	-	(1.47)	52.26	3.12	0.78	40.60
Jan-27	64.48	53.73	-	-	-	(1.07)	52.65	3.62	0.75	39.27
Jul-27	59.94	42.13	-	-	(3.70)	-	38.43	4.12	0.72	27.53
Enterprise Valu	е									381

Appendix 1.16 - Valuation of DBSTL as on 30th June 2023 under the DCF Method

WACC	8.48%									INR Mn
Annuity Period Ended	Cash Receipt	Cash EBITDA	MMR	Capex	Wcap	Тах	FCFF	CAF	DF	PVFCFF
May-23	-	-	-	-	-	-	-	-	-	-
Nov-23	202	171	-	-	-	(9)	162	0.41	0.97	156
May-24	205	172	-	-	-	(8)	163	0.91	0.93	152
Nov-24	205	172	-	-	-	(7)	164	1.41	0.89	147
May-25	208	174	-	-	-	(7)	168	1.91	0.86	143
Nov-25	208	174	-	-	-	(6)	169	2.41	0.82	139
May-26	212	174	-	-	-	(4)	170	2.91	0.79	134
Nov-26	212	174	-	-	-	(3)	171	3.41	0.76	130
May-27	215	175	-	-	-	(2)	173	3.91	0.73	126
Nov-27	215	175	-	-	-	(2)	173	4.41	0.70	121
May-28	169	113	-	-	9	-	122	4.91	0.67	82
Enterprise Value	е									1,329

Appendix 1.17 – Valuation of DHDTL as on 30th June 2023 under the DCF Method

WACC	8.26%									INR Mn
Annuity Period Ended	Cash Receipt	Cash EBITDA	MMR	Capex	Wcap	Тах	FCFF	CAF	DF	PVFCFF
Sep-23	78	62	-	-	-	(6)	56	0.23	0.98	55
Mar-24	78	62	-	-	-	(6)	56	0.73	0.94	53
Sep-24	79	62	-	-	-	(5)	56	1.23	0.91	51
Mar-25	79	62	-	-	-	(5)	57	1.73	0.87	49
Sep-25	79	62	-	-	-	(5)	57	2.23	0.84	48
Mar-26	79	62	-	-	-	(4)	58	2.73	0.81	46
Sep-26	80	61	-	-	-	(4)	57	3.23	0.77	44
Mar-27	80	61	-	-	-	(3)	58	3.73	0.74	43
Sep-27	81	60	-	-	-	(2)	58	4.23	0.71	41
Mar-28	81	60	-	-	-	(2)	58	4.73	0.69	40
Sep-28	81	65	-	-	-	(5)	60	5.23	0.66	40
Mar-29	81	65	-	-	-	(12)	53	5.73	0.63	34
Sep-29	81	50	-	-	-	(8)	42	6.23	0.61	26
Mar-30	81	53	-	-	6	(8)	51	6.73	0.59	30
Enterprise Value	е									600

Appendix 1.18 – Valuation of DSSTL as on 30th June 2023 under the DCF Method

WACC	8.35%									INR Mn
Annuity Period Ended	Cash Receipt	Cash EBITDA	MMR	Capex	Wcap	Tax	FCFF	CAF	DF	PVFCFF
Sep-23	116	97	-	-	-	(6)	90	0.28	0.98	88
Mar-24	116	97	-	-	-	(6)	91	0.78	0.94	86
Sep-24	117	97	-	-	-	(5)	92	1.28	0.90	83
Mar-25	117	97	-	-	-	(4)	93	1.78	0.87	81
Sep-25	118	96	-	-	-	(3)	93	2.28	0.83	77
Mar-26	118	96	-	-	(1)	(2)	93	2.78	0.80	74
Enterprise Valu	е									490

Appendix 1.19 – Valuation of Sitamau as on 30th June 2023 under the DCF Method

WACC	8.53%									INR Mn
Annuity Period	Cash	Cash	MMR	Capex	Wcap	Tax	FCFF	CAF	DF	PVFCFF
Ended	Receipt	EBITUA								
Sep-23	53	45	-	-	-	(3)	42	0.29	0.98	41
Mar-24	53	45	-	-	-	(3)	42	0.79	0.94	39
Sep-24	54	45	-	-	-	(2)	43	1.29	0.90	38
Mar-25	54	45	-	-	-	(2)	43	1.79	0.86	37
Sep-25	55	45	-	-	-	(2)	43	2.29	0.83	36
Mar-26	55	45	-	-	4	-	49	2.79	0.80	39
Enterprise Valu	ie									231

Appendix 1.20 - Valuation of DMSTL as on 30th June 2023 under the DCF Method

WACC	8.45%									INR Mn
Annuity Period Ended	Cash Receipt	Cash EBITDA	MMR	Capex	Wcap	Тах	FCFF	CAF	DF	PVFCFF
Nov-23	104	87	-	-	-	(4)	82	0.42	0.97	79
May-24	105	87	-	-	-	(4)	83	0.92	0.93	77
Nov-24	105	87	-	-	-	(3)	84	1.42	0.89	75
May-25	106	88	-	-	-	(3)	85	1.92	0.86	73
Nov-25	106	88	-	-	-	(2)	86	2.42	0.82	71
May-26	89	46	-	-	8	-	55	2.92	0.79	43
Enterprise Valu	ie									418

Appendix 1.21 - Valuation of DUNTL as on 30th June 2023 under the DCF Method

WACC	8.45%									INR Mn
Annuity Period Ended	Cash Receipt	Cash EBITDA	MMR	Capex	Wcap	Tax	FCFF	CAF	DF	PVFCFF
Nov-23	111	96	-	-	-	(8)	88	0.42	0.97	85
May-24	112	97	-	-	-	(8)	89	0.92	0.93	83
Nov-24	112	97	-	-	-	(7)	90	1.42	0.89	80
May-25	114	98	-	-	-	(7)	92	1.92	0.86	78
Nov-25	114	98	-	-	-	(6)	92	2.42	0.82	76
May-26	116	99	-	-	-	(5)	94	2.92	0.79	74
Nov-26	116	99	-	-	-	(4)	94	3.42	0.76	72
May-27	93	71	-	-	0	-	71	3.92	0.73	51
Enterprise Valu	е									599

Appendix 1.22 - Valuation of DSBTL as on 30th June 2023 under the DCF Method

WACC	8.83%									INR Mn
Annuity Period Ended	Cash Receipt	Cash EBITDA	MMR	Capex	Wcap	Tax	FCFF	CAF	DF	PVFCFF
Dec-23	59	48	-	-	-	(1)	47	0.48	0.96	45
Jun-24	59	48	-	-	-	(0)	48	0.99	0.92	44
Dec-24	59	48	-	-	-	-	48	1.49	0.88	42
Jun-25	52	27	-	-	(2)	-	24	1.99	0.85	21
Enterprise Valu	е									152

Appendix 1.23 - Valuation of DPRTL as on 30th June 2023 under the DCF Method

WACC	8.46%									INR Mn
Annuity Period Ended	Cash Receipt	Cash EBITDA	MMR	Capex	Wcap	Тах	FCFF	CAF	DF	PVFCFF
Sep-23	205	183	-	-	-	(19)	163	0.29	0.98	160
Mar-24	205	183	-	-	-	(19)	164	0.79	0.94	154
Sep-24	207	183	-	-	-	(18)	166	1.30	0.90	149
Mar-25	207	183	-	-	-	(16)	167	1.79	0.86	145
Sep-25	209	185	-	-	-	(15)	169	2.30	0.83	141
Mar-26	209	185	-	-	-	(14)	171	2.79	0.80	136
Sep-26	211	184	-	-	-	(13)	172	3.30	0.77	131
Mar-27	211	184	-	-	-	(12)	173	3.79	0.74	127
Sep-27	213	185	-	-	-	(10)	175	4.30	0.71	123
Mar-28	213	185	-	-	-	(9)	176	4.79	0.68	119
Sep-28	215	193	-	-	-	(8)	185	5.30	0.65	120
Mar-29	215	193	-	-	-	(6)	186	5.79	0.62	117
Sep-29	217	175	-	-	8	(6)	178	6.30	0.60	107
Mar-30	217	180	-	-	-	(23)	156	6.79	0.58	90
Enterprise Value	е									1,818

Appendix 1.24 - Valuation of DTNTL as on 30th June 2023 under the DCF Method

WACC	8.41%									INR Mn
Annuity Period Ended	Cash Receipt	Cash EBITDA	MMR	Capex	Wcap	Тах	FCFF	CAF	DF	PVFCFF
Nov-23	113	94	-	-	-	(8)	86	0.45	0.96	83
May-24	115	94	-	-	-	(8)	87	0.95	0.93	80
Nov-24	115	94	-	-	-	(7)	87	1.45	0.89	78
May-25	116	95	-	-	-	(7)	89	1.95	0.85	76
Nov-25	116	95	-	-	-	(6)	89	2.45	0.82	73
May-26	118	95	-	-	-	(5)	90	2.95	0.79	71
Nov-26	118	95	-	-	-	(4)	91	3.45	0.76	69
May-27	120	95	-	-	-	(4)	92	3.95	0.73	67
Nov-27	120	95	-	-	-	(3)	93	4.45	0.70	65
May-28	99	59	-	-	24	-	83	4.95	0.67	55
Enterprise Valu	ie .									716

Appendix 1.25 - Valuation of DNMTL as on 30th June 2023 under the DCF Method

	8.47%									INR Mn
Annuity Period Ended	Cash Receipt	Cash EBITDA	MMR	Capex	Wcap	Tax	FCFF	CAF	DF	PVFCFF
Jul-23	175	147	-	-	-	(8)	139	0.05	1.00	138
Jan-24	175	147	-	-	-	(7)	140	0.55	0.96	134
Jul-24	175	146	-	-	-	(5)	140	1.05	0.92	129
Jan-25	175	146	-	-	-	(4)	142	1.56	0.88	125
Jul-25	175	145	-	-	-	(2)	143	2.05	0.85	121
Jan-26	175	145	-	-	-	(0)	145	2.56	0.81	118
Jul-26	175	115	-	-	15	-	131	3.05	0.78	102
Enterprise Valu	ie									866

Appendix 1.26 - Valuation of DBDTL as on 30th June 2023 under the DCF Method

WACC	8.47%									INR Mn
Annuity Period Ended	Cash Receipt	Cash EBITDA	MMR	Capex	Wcap	Тах	FCFF	CAF	DF	PVFCFF
Sep-23	99	82	-	-	-	(6)	76	0.29	0.98	75
Mar-24	99	82	-	-	-	(5)	77	0.79	0.94	72
Sep-24	99	81	-	-	-	(4)	77	1.30	0.90	69
Mar-25	99	81	-	-	-	(3)	78	1.79	0.86	67
Sep-25	99	81	-	-	-	(2)	79	2.30	0.83	65
Mar-26	99	81	-	-	-	(1)	80	2.79	0.80	64
Sep-26	99	78	-	-	-	(0)	78	3.30	0.76	60
Mar-27	99	78	-	-	26	-	105	3.79	0.73	77
Enterprise Valu	е									549

Appendix 1.27 - Valuation of DJSTL as on 30th June 2023 under the DCF Method

WACC	8.57%									INR Mn
Annuity Period Ended	Cash Receipt	Cash EBITDA	MMR	Capex	Wcap	Tax	FCFF	CAF	DF	PVFCFF
Nov-23	121	98	-	-	-	(7)	91	0.40	0.97	88
May-24	121	97	-	-	-	(6)	91	0.90	0.93	84
Nov-24	121	97	-	-	-	(5)	92	1.41	0.89	82
May-25	121	97	-	-	-	(4)	93	1.90	0.86	79
Nov-25	121	97	-	-	-	(3)	94	2.41	0.82	77
May-26	121	94	-	-	-	(1)	93	2.90	0.79	73
Nov-26	121	94	-	-	-	-	94	3.41	0.76	71
May-27	121	63	-	-	27	-	89	3.90	0.73	65
Enterprise Valu	ie									620

Appendix 1.28 - Valuation of DMHTL as on 30th June 2023 under the DCF Method

WACC	8.55%									INR Mn
Annuity Period Ended	Cash Receipt	Cash EBITDA	MMR	Capex	Wcap	Tax	FCFF	CAF	DF	PVFCFF
Sep-23	177	62	-	-	-	(2)	60	0.29	0.98	59
Mar-24	177	62	-	-	-	(0)	62	0.79	0.94	58
Sep-24	177	57	-	-	-	-	57	1.29	0.90	51
Mar-25	177	57	-	-	-	-	57	1.79	0.86	49
Sep-25	177	149	-	-	-	(8)	142	2.29	0.83	117
Mar-26	177	149	-	-	-	(4)	145	2.79	0.80	115
Sep-26	177	153	-	-	156	(1)	308	3.29	0.76	235
Enterprise Valu	ie									684

Appendix 1.29 - Valuation of DHPTL as on 30th June 2023 under the DCF Method

WACC	8.57%									INR Mn
Annuity Period Ended	Cash Receipt	Cash EBITDA	MMR	Capex	Wcap	Tax	FCFF	CAF	DF	PVFCFF
Sep-23	263	126	-	-	-	(6)	120	0.29	0.98	117
Mar-24	263	126	-	-	-	(4)	122	0.79	0.94	114
Sep-24	263	119	-	-	-	-	119	1.29	0.90	107
Mar-25	263	119	-	-	-	-	119	1.79	0.86	103
Sep-25	263	220	-	-	-	(9)	211	2.29	0.83	175
Mar-26	263	220	-	-	-	(5)	216	2.79	0.79	171
Sep-26	263	229	-	-	236	(1)	465	3.29	0.76	354
Enterprise Valu	ie									1,142

Appendix 1.30 - Valuation of DHRTL as on 30th June 2023 under the DCF Method

WACC	8.56%									INR Mn
Annuity Period Ended	Cash Receipt	Cash EBITDA	MMR	Capex	Wcap	Tax	FCFF	CAF	DF	PVFCFF
Sep-23	196	73	-	-	-	(2)	71	0.29	0.98	69
Mar-24	196	73	-	-	-	(1)	73	0.79	0.94	68
Sep-24	196	67	-	-	-	-	67	1.29	0.90	60
Mar-25	196	67	-	-	-	-	67	1.79	0.86	58
Sep-25	196	165	-	-	-	(8)	157	2.29	0.83	130
Mar-26	196	165	-	-	-	(4)	161	2.79	0.80	128
Sep-26	196	169	-	-	267	(1)	435	3.29	0.76	332
Enterprise Valu	е									846

Appendix 1.31 - Valuation of JDTL as on 30th June 2023 under the DCF Method

WACC	9.66%									INR Mn
Period Ended	Cash Receipt	Cash EBITDA	MMR	Capex	Wcap	Tax	FCFF	CAF	DF	PVFCFF
Mar-24	1,266	786	-	-	-	(93)	693	0.38	0.97	669
Mar-25	1,842	1,712	-	-	-	(240)	1,472	1.25	0.89	1,312
Mar-26	2,010	1,872	-	-	-	(268)	1,605	2.25	0.81	1,304
Mar-27	2,192	2,078	-	-	-	(304)	1,774	3.25	0.74	1,314
Mar-28	2,404	2,282	-	-	-	(339)	1,943	4.25	0.68	1,313
Mar-29	2,648	2,484	-	-	-	(427)	2,057	5.26	0.62	1,266
Mar-30	2,898	1,375	-	-	-	(260)	1,115	6.26	0.56	626
Mar-31	3,151	3,004	-	-	-	(670)	2,334	7.26	0.51	1,195
Mar-32	3,462	3,306	-	-	-	(745)	2,560	8.26	0.47	1,195
Mar-33	3,782	3,573	-	-	-	(813)	2,760	9.26	0.43	1,175
Mar-34	4,152	3,930	-	-	-	(903)	3,027	10.26	0.39	1,175
Mar-35	4,542	4,307	-	-	-	(998)	3,309	11.26	0.35	1,171
Mar-36	4,934	2,021	-	-	-	(422)	1,599	12.26	0.32	516
Mar-37	5,321	5,107	-	-	-	(1,199)	3,908	13.26	0.29	1,150
Mar-38	5,796	5,569	-	-	-	(1,315)	4,254	14.26	0.27	1,142
Mar-39	6,283	6,042	-	-	-	(1,434)	4,608	15.26	0.24	1,128
Mar-40	6,474	6,218	-	-	-	(1,478)	4,740	16.27	0.22	1,057
Mar-41	5,580	638	-	-	-	(74)	564	17.27	0.20	115
Mar-42	6,061	5,803	-	-	-	(1,374)	4,428	18.27	0.19	821
Sep-42	2,866	2,739	-	-	16	(652)	2,104	18.98	0.17	365
Enterprise Valu	ie									20,010

Appendix 1.32 – Valuation of SUIPL as on 30th June 2023 under the DCF Method

WACC	9.93%									INR Mn
Period Ended	Cash Receipt	Cash EBITDA	MMR	Capex	Wcap	Tax	FCFF	CAF	DF	PVFCFF
Mar-24	33	28	-	-	2	(3)	28	0.38	0.96	27
Mar-25	58	49	-	-	(3)	(5)	40	1.25	0.89	36
Mar-26	61	52	-	-	(3)	(6)	43	2.25	0.81	35
Mar-27	65	56	-	-	(3)	(6)	46	3.25	0.74	34
Mar-28	69	(14)	-	-	(3)	-	(17)	4.25	0.67	(11)
Mar-29	73	63	-	-	(3)	(8)	52	5.26	0.61	32
Mar-30	77	67	-	-	(3)	(8)	56	6.26	0.55	31
Mar-31	82	72	-	-	(3)	(9)	60	7.26	0.50	30
Mar-32	87	77	-	-	(3)	(10)	64	8.26	0.46	29
Mar-33	92	82	-	-	(4)	(11)	67	9.26	0.42	28
Enterprise Valu	ie									270

Appendix 2.1 – Weighted Average Cost of Capital of the NHAI HAM SPVs as on 30th June 2023

Particulars	DLSHL	DKZHL	DYWHL	DTAHL	DWBHL	DMYHL	Remarks
Risk Free Rate (Rf)	7.09%	7.09%	7.09%	7.09%	7.09%	7.09%	Risk Free Rate has been considered based on zero coupon yield curve as at 30th June 2023 of Government Securities having maturity period of 10 years, as quoted on CCIL's website
Equity Risk Premium (ERP)	7.00%	7.00%	7.00%	7.00%	7.00%	7.00%	Based on historical realized returns on equity investments over a risk free rate represented by 10 years government bonds, a 7% equity risk premium is considered appropriate for India
Beta (relevered)	0.50	0.50	0.50	0.51	0.50	0.50	Beta has been considered based on the beta of companies operating in the similar kind of business in India
Base Cost of Equity (Ke)	10.59%	10.59%	10.61%	10.62%	10.59%	10.61%	Base Ke = Rf + ERP * β
Company Specific Risk Premium (CSRP)	0.00%	0.00%	0.00%	0.00%	0.00%	0.00%	Based on SPV specific risk(s)
Adjusted Cost of Equity (Ke	10.59%	10.59%	10.61%	10.62%	10.59%	10.61%	Adjusted Ke = Rf + ERP * β + CSRP
Pre-tax Cost of Debt (Kd)	8.10%	8.10%	8.10%	8.10%	8.10%	8.10%	As represented by the Investment Manager
Tax rate of SPV	17.04%	16.71%	16.19%	15.74%	16.70%	16.29%	Tax Rate Applicable to SPVs is considered
Post-tax Cost of Debt	6.72%	6.75%	6.79%	6.83%	6.75%	6.78%	Post-tax Kd = Pre-tax Kd * (1-Tax rate)
Debt / (Debt + Equity)	70.00%	70.00%	70.00%	70.00%	70.00%	70.00%	Debt : Equity ratio computed as [D/(D+E)] is considered as 70%
WACC	7.88%	7.90%	7.93%	7.96%	7.90%	7.93%	WACC = [Ke * (1 - D/(D+E))] + [Kd * (1-t) * D/(D+E)]

Appendix 2.1 – Weighted Average Cost of Capital of the NHAI HAM SPVs and Associates as on 30th June 2023

Particulars	DGKHL	DAAHL	DBBHL	DSBHL	DBCHL	DCBHL	DRSHL	DBNHL	Remarks
Risk Free Rate (Rf)	7.09%	7.09%	7.09%	7.09%	7.09%	7.09%	7.09%	7.09%	Risk Free Rate has been considered based on zero coupon yield curve as at 30th June 2023 of Government Securities having maturity period of 10 years, as quoted on CCIL's website
Equity Risk Premium (ERP)	7.00%	7.00%	7.00%	7.00%	7.00%	7.00%	7.00%	7.00%	Based on historical realized returns on equity investments over a risk free rate represented by 10 years government bonds, a 7% equity risk premium is considered appropriate for India
Beta (relevered)	0.50	0.49	0.50	0.49	0.50	0.50	0.54	0.54	Beta has been considered based on the beta of companies operating in the similar kind of business in India
Base Cost of Equity (Ke)	10.60%	10.52%	10.60%	10.50%	10.59%	10.58%	10.83%	10.83%	Base Ke = Rf + ERP * β
Company Specific Risk Premium (CSRP)	0.00%	0.00%	0.00%	0.00%	0.00%	0.00%	0.00%	0.00%	Based on SPV specific risk(s)
Adjusted Cost of Equity (Ke	10.60%	10.52%	10.60%	10.50%	10.59%	10.58%	10.83%	10.83%	Adjusted Ke = Rf + ERP * β + CSRP
Pre-tax Cost of Debt (Kd)	8.10%	8.10%	8.10%	8.10%	8.10%	8.10%	8.10%	8.10%	As represented by the Investment Manager
Tax rate of SPV	16.59%	19.21%	16.40%	19.99%	16.77%	17.30%	19.36%	17.34%	Tax Rate Applicable to SPVs is considered
Post-tax Cost of Debt	6.76%	6.54%	6.77%	6.48%	6.74%	6.70%	6.53%	6.70%	Post-tax Kd = Pre-tax Kd * (1-Tax rate)
Debt / (Debt + Equity)	70.00%	70.00%	70.00%	70.00%	70.00%	70.00%	70.00%	70.00%	Debt : Equity ratio computed as [D/(D+E)] is considered as 70%
WACC	7.91%	7.74%	7.92%	7.69%	7.90%	7.86%	7.82%	7.94%	WACC = [Ke * (1 - D/(D+E))] + [Kd * (1-t) * D/(D+E)]

Appendix 2.2 – Weighted Average Cost of Capital of the State ATM SPVs as on 30th June 2023

Particulars	DAVTL	DBSTL	DHDTL	DSSTL	Sitamau	DSBTL	DUNTL	DMSTL	Remarks
Risk Free Rate (Rf)	7.09%	7.09%	7.09%	7.09%	7.09%	7.09%	7.09%	7.09%	Risk Free Rate has been considered based on zero coupon yield curve as at 30th June 2023 of Government Securities having maturity period of 10 years, as quoted on CCIL's website
Equity Risk Premium (ERP)	7.00%	7.00%	7.00%	7.00%	7.00%	7.00%	7.00%	7.00%	Based on historical realized returns on equity investments over a risk free rate represented by 10 years government bonds, a 7% equity risk premium is considered appropriate for India
Beta (relevered)	0.60	0.60	0.58	0.59	0.60	0.62	0.60	0.60	Beta has been considered based on the beta of companies operating in the similar kind of business in India
Base Cost of Equity (Ke)	11.26%	11.28%	11.17%	11.21%	11.30%	11.44%	11.26%	11.26%	Base Ke = Rf + ERP * β
Company Specific Risk Premium (CSRP)	0.50%	0.50%	0.50%	0.50%	0.50%	0.50%	0.50%	0.50%	Based on SPV specific risk(s)
Adjusted Cost of Equity (Ke)	11.76%	11.78%	11.67%	11.71%	11.80%	11.94%	11.76%	11.76%	Adjusted Ke = Rf + ERP * β + CSRP
Pre-tax Cost of Debt (Kd)	8.30%	8.30%	8.30%	8.30%	8.30%	8.30%	8.30%	8.30%	As represented by the Investment Manager
Tax rate of SPV	15.43%	14.78%	18.09%	16.69%	14.18%	9.70%	15.35%	15.26%	Tax Rate Applicable to SPVs is considered
Post-tax Cost of Debt	7.02%	7.07%	6.80%	6.91%	7.12%	7.50%	7.03%	7.03%	Post-tax Kd = Pre-tax Kd * (1-Tax rate)
Debt / (Debt + Equity)	70.00%	70.00%	70.00%	70.00%	70.00%	70.00%	70.00%	70.00%	Debt : Equity ratio computed as [D/(D+E)] is considered as 70%
WACC	8.44%	8.48%	8.26%	8.35%	8.53%	8.83%	8.45%	8.45%	WACC = [Ke * (1 - D/(D+E))] + [Kd * (1-t) * D/(D+E)]

Appendix 2.3 – Weighted Average Cost of Capital of the State AM SPVs as on 30th June 2023

Particulars	DTNTL	DPRTL	DNMTL	DBDTL	DJSTL	DMHTL	DHPTL	DHRTL	Remarks
Risk Free Rate (Rf)	7.09%	7.09%	7.09%	7.09%	7.09%	7.09%	7.09%	7.09%	Risk Free Rate has been considered based on zero coupon yield curve as at 30th June 2023 of Government Securities having maturity period of 10 years, as quoted on CCIL's website
Equity Risk Premium (ERP)	7.00%	7.00%	7.00%	7.00%	7.00%	7.00%	7.00%	7.00%	Based on historical realized returns on equity investments over a risk free rate represented by 10 years government bonds, a 7% equity risk premium is considered appropriate for India
Beta (relevered)	0.59	0.60	0.60	0.60	0.60	0.60	0.61	0.60	Beta has been considered based on the beta of companies operating in the similar kind of business in India
Base Cost of Equity (Ke)	11.24%	11.26%	11.27%	11.27%	11.32%	11.31%	11.33%	11.31%	Base Ke = Rf + ERP * β
Company Specific Risk Premium (CSRP)	0.5%	0.5%	0.5%	0.5%	0.5%	0.5%	0.5%	0.5%	Based on SPV specific risk(s)
Adjusted Cost of Equity (Ke)	11.7%	11.8%	11.8%	11.8%	11.8%	11.8%	11.8%	11.8%	Adjusted Ke = Rf + ERP * β + CSRP
Pre-tax Cost of Debt (Kd)	8.30%	8.30%	8.30%	8.30%	8.30%	8.30%	8.30%	8.30%	As represented by the Investment Manager
Tax rate of SPV	15.81%	15.20%	14.98%	14.95%	13.57%	13.82%	13.13%	13.68%	Tax Rate Applicable to SPVs is considered
Post-tax Cost of Debt	6.99%	7.04%	7.06%	7.06%	7.17%	7.15%	7.21%	7.16%	Post-tax Kd = Pre-tax Kd * (1-Tax rate)
Debt / (Debt + Equity)	70.00%	70.00%	70.00%	70.00%	70.00%	70.00%	70.00%	70.00%	Debt : Equity ratio computed as [D/(D+E)] is considered as 70%
WACC	8.41%	8.46%	8.47%	8.47%	8.57%	8.55%	8.60%	8.56%	WACC = [Ke * (1 - D/(D+E))] + [Kd * (1-t) * D/(D+E)]

Appendix 2.4 – Weighted Average Cost of Capital of the Toll SPVs as on 30th June 2023

Particulars	JDTL	SUIPL	Remarks
Risk Free Rate (Rf)	7.09%	7.09%	Risk Free Rate has been considered based on zero coupon yield curve as at 30th June 2023 of Government Securities having maturity period of 10 years, as quoted on CCIL's website
Equity Risk Premium (ERP)	7.00%	7.00%	Based on historical realized returns on equity investments over a risk free rate represented by 10 years government bonds, a 7% equity risk premium is considered appropriate for India
Beta (relevered)	0.67	0.69	Beta has been considered based on the beta of companies operating in the similar kind of business in India
Base Cost of Equity (Ke)	11.77%	11.90%	Base Ke = Rf + ERP * β
Company Specific Risk Premium (CSRP)	1.00%	1.00%	Based on SPV specific risk(s)
Adjusted Cost of Equity (Ke)	12.77%	12.90%	Adjusted Ke = Rf + ERP * β + CSRP
Pre-tax Cost of Debt (Kd)	8.50%	8.50%	As represented by the Investment Manager
Tax rate of SPV	22.90%	18.14%	Tax Rate Applicable to SPVs is considered
Post-tax Cost of Debt	6.55%	6.96%	Post-tax Kd = Pre-tax Kd * (1-Tax rate)
Debt / (Debt + Equity)	50.00%	50.00%	Debt : Equity ratio computed as [D/(D+E)] is considered as 50%
WACC	9.66%	9.93%	WACC = [Ke * (1 - D/(D+E))] + [Kd * (1-t) * D/(D+E)]

Appendix 3.1 – DLSHL: Summary of approval and licences

Sr.				
No.	Approvals	Date of Issue	Validity	Issuing Authority
1	Clearing of Pollution Control Board for Batching Plant		_	
	Gata 220	21-Mar-17	1 year	Uttar Pradesh Pollution Control Board
	Gata 107	9-Mar-17	2 years	Uttar Pradesh Pollution Control Board
	Gata 81	9-Mar-17	2 years	Uttar Pradesh Pollution Control Board
	Gata 132	9-Mar-17	2 years	Uttar Pradesh Pollution Control Board
	Gata 137, 139	9-Mar-17	2 years	Uttar Pradesh Pollution Control Board
2	Permission of Village Panchayat and Pollution control			
	board for installation of crushers			
	Village Panchayat NOC	2-Sep-15		Gram Panchayat, Lalai
	Pollution control board NOC	1-Dec-16	31-Dec-18	Uttar Pradesh Pollution Control Board
3	Permission of state government for cutting of trees			
	Permission for cutting trees for widening of Lucknow Sultanpur	10-Mar-17	-	Office of Divisional Director, Social Forestry
	Route			Division, Sultanpur
4	Permission for Camp and Stockyard			
	NOC for Camp (Gata 268)			Gram Panchayat - Gotauna
	NOC for Camp (Gata 210,213,211,286,218,267,	-	-	Gram Panchayat - Gotauna
	272,264,266,219,221,253,274,273,276,268,262)			
	NOC for Camp	15-Dec-16	-	Gram Panchayat - Gunnaur
5	<u>Labour License</u>			
	License of Contract Labour (for 300 workers per day)	8-Mar-17	7-Mar-18	GOI, Ministry of Labour and Employment
	License of Contract Labour (for 300 workers per day)	15-Feb-22	6-Jun-23	GOI, Ministry of Labour and Employment
6	Clearing of Pollution Control Board for Plant			
	NOC for Hot Mix Plant	21-Mar-17	1 year	Uttar Pradesh Pollution Control Board

Appendix 3.2 - DKZHL: Summary of approval and licences (1/3)

Sr.				
No.	Approvals	Date of Issue	Validity	Issuing Authority
1	Permission of the State Government for extraction of boulders from			
	quarry			
	Minor Mineral Extraction License for Kanakvali under Maharashtra Minor	1-Aug-17	20-Dec-17	Collector and District Magistrate Office, Sindhudurg
	Mineral Extraction (Development and Regulations) Rules, 2013			
	Minor Mineral Extraction License for Kanakvali under Maharashtra Minor	8-Jan-19	7-Jun-19	Collector and District Magistrate Office, Sindhudurg
	Mineral Extraction (Development and Regulations) Rules, 2013			
	Minor Mineral Extraction License for Kanakvali under Maharashtra Minor	19-Mar-19	-	Collector and District Magistrate Office, Sindhudurg
	Mineral Extraction (Development and Regulations) Rules, 2013			
2	Permission of Village Panchayat and state government for Borrow			
	<u>earth</u>			
	Permission for soil excavation on 20 villagers' land	-	-	Sub treasury Officer Kudal & Kankavli, Maharashtra
	Permission for soil excavation in Salgaon on an area of 2.67 hectare.	22-Feb-19	-	Collector and District Magistrate Office, Sindhudurg
	Permission for soil excavation in Anav on an area of 2.87 hectare. Survey	19-Mar-19	-	Collector and District Magistrate Office, Sindhudurg
	number is 15/1.			
	Permission for soil excavation in Kalsuli on an area of 0.61 hectare. Survey	19-Mar-19	-	Collector and District Magistrate Office, Sindhudurg
	number is 43/8, 43/9 and 43/12.			
	Permission for soil excavation in Kasal on an area of 3.73 hectare.	19-Mar-19	-	Collector and District Magistrate Office, Sindhudurg
	Permission for soil excavation in Pavshi on a total area of 1.94 hectare. The	30-Mar-19	-	Collector and District Magistrate Office, Sindhudurg
	survey number is 35/24 (235).			
	Permission for soil excavation in Zarap on an area of 2.74 hectare.	30-Mar-19	-	Collector and District Magistrate Office, Sindhudurg
	Permission for soil excavation in Kalsuli on an area of 0.61 hectare. Survey	25-Dec-19	-	Collector and District Magistrate Office, Sindhudurg
	Number is 43/15 and 43/17.			
	Permission for soil excavation in Zarap on a total area of 2.09 hectare for	25-Dec-19	-	Collector and District Magistrate Office, Sindhudurg
	survey numbers 2653 B/ 2560 B.			

Appendix 3.2 - DKZHL: Summary of approval and licences (2/3)

Sr. No.	Ammanuala	Data of laws	Validio.	Lancing Authority
	Approvals	Date of Issue	Validity	Issuing Authority
3	Permission of Village Panchayat and Pollution control board for			
	installation of crushers	44 0 - 47		Crom Danahayat Office Dardova
	NOC from Gram Panchayat for Crusher, stone stocks, RMC Plant, hot mix	11-Apr-17	-	Gram Panchayat Office, Bordave
	plant, staff quarters, office building, way bridge and WM Plant subject to relevant conditions.			
	Permission is granted for setting up of stone crusher with maximum allowed	16-Aug-18	-	Maharashtra Pollution Control Board, Regional Office
	quantity of 2800 metric tonne per day.	10-Aug-10	-	Kolhapur
	Consent No.: RO-KOLHAPUR/ CONSENT/ 1808000698/ 705/ 18	16-Aug-18	31-12-2021	Maharashtra Pollution Control Board, Regional Office
	Consent to Operate Stone crusher at Kankavali under the Water Act, Air Act	10-Aug-10	31-12-2021	Kolhapur
	and HW and OW (M and TM) Rules			Tomapai
	Consent No.: RO-KOLHAPUR/ CONSENT/ 1709000847/ 503/ 17	22-Sep-17	Commissioning of the	Maharashtra Pollution Control Board, Regional Office
	Consent to Establish Stone crusher at Kankavali under the Water Act, Air		unit or 5 years.	Kolhapur
	Act and HW and OW (M and TM) Rules		whichever is earlier	1 11
4	Clearance of Pollution Control Board			
	Consent No.: MPCB/ SRO-RATNAGIRI/ CONSENT/ 1707001094 (95/96)/ 17	26-Jul-17	Commissioning of the	Maharashtra Pollution Control Board, Sub Regional
	Consent to Establish Ready Mix Concrete (RMC) plant at Kudal under the		unit or 5 years,	Office, Ratnagiri
	Water Act, Air Act and HW and OW (M and TM) Rules		whichever is earlier	
	Consent No.: MPCB/ SRO-RATNAGIRI/ CONSENT/ 1711000702 (05/07)/ 17	18-Nov-17	31-12-2020	Maharashtra Pollution Control Board, Sub Regional
	Consent to Operate Ready Mix Concrete (RMC) plant at Kudal under the			Office, Ratnagiri
	Water Act, Air Act and HW and OW (M and TM) Rules			
	Consent No.: MPCB/ SRO-RATNAGIRI/ CONSENT/ 1707001093/ 17	26-Jul-17	Commissioning of the	Maharashtra Pollution Control Board, Sub Regional
	Consent to Establish Dry Lean Concrete (DLC) plant at Kudal under the		unit or 5 years,	Office, Ratnagiri
	Water Act, Air Act and HW and OW (M and TM) Rules		whichever is earlier	
	Consent No.: MPCB/ SRO-RATNAGIRI/ CONSENT/ 1711000706/ 17	18-Nov-17	31-12-2020	Maharashtra Pollution Control Board, Sub Regional
	Consent to Operate Dry Lean Concrete (DLC) plant at Kudal under the Water			Office, Ratnagiri
	Act, Air Act and HW and OW (M and TM) Rules			
	Consent No.: RO-KOLHAPUR/ CONSENT/ 1709000848/ 502/ 17	22-Sep-17	J	Maharashtra Pollution Control Board, Regional Offic
	Consent to Establish Hot Mix plant at Kankavali under the Water Act, Air Act		unit or 5 years,	Kolhapur
	and HW and OW (M and TM) Rules	10 10 10	whichever is earlier	Mahayaahtya Dallutian Control Board David of Office
	Consent No.: RO-KOLHAPUR/ CONSENT/ 1808000695/ 704/ 18	16-Aug-18	31-12-2021	Maharashtra Pollution Control Board, Regional Offic
	Consent to Operate Hot Mix plant at Kankavali under the Water Act, Air Act			Kolhapur
	and HW and OW (M and TM) Rules			

Appendix 3.2 - DKZHL: Summary of approval and licences (3/3)

Sr.				
No.	Approvals	Date of Issue	Validity	Issuing Authority
5	Permission of state government for cutting of trees			
	Cutting trees in Rambambuli	7-Dec-17	-	Office of Deputy Conservators of Forest
	Cutting trees in Oras, Wadihamarmala and Pandur	8-Dec-17	-	Office of Deputy Conservators of Forest
	Cutting trees in Osargaon	6-Feb-18	-	Office of Deputy Conservators of Forest
	Cutting trees in Kudal, Sangirde and Kankavali	4-Sep-18	-	Office of Deputy Conservators of Forest
	Cutting trees in Halwal	6-Dec-18	-	Range Forest Officer (Pvt.) Kudal - Kudal
	Cutting trees in Wagde	24-Dec-18	-	Range Forest Officer (Pvt.) Kudal - Kudal
	Cutting trees in Betal Bambarde, Powasi, Borbhati, Belnadi, Guldepur,	28-Dec-18	-	Range Forest Officer (Pvt.) Kudal - Kudal
	Pinguli, Temdhuri Nagar, Bibwane, Mangaon, Salgaon and Zarap			
6	NOC from Gram Panchayat for Camp			
	Camp 2 September 2018 to August 2019	27-Apr-17	-	Gram Panchayat, Salgaon
	Camp 1 September 2018 to August 2019	11-May-17	-	Gram Panchayat, Bordave
	Camp 3 September 2018 to August 2019	26-Jul-17	-	Gram Panchayat, Wagde
7	<u>Labour License</u>			
	Labour License under Contract Labour (Regulation and Abolition) Act, 1970	05-07-2021	05-07-2024	Ministry of Labour & Employment, GOI
	and Central Rules, 1971			
	Labour License under Contract Labour (Regulation and Abolition) Act, 1970	05-07-2022	05-07-2023	Ministry of Labour & Employment, GOI
	and Central Rules, 1971			
	Labour License under Contract Labour (Regulation and Abolition) Act, 1970	5-Jul-22	05-07-2023	Ministry of Labour & Employment, GOI
	and Central Rules, 1971			

Appendix 3.3 – DYWHL: Summary of approval and licences (1/2)

Sr.				
No.	Approvals	Date of Issue	Validity	Issuing Authority
1	Permission of state government for cutting of trees			
	Cutting of trees under Maharashtra Tree Cutting Act 1964	09-Nov-17	-	Forest Range Office, Forest Department, Yavatmal
	Cutting of trees under Maharashtra Tree Cutting Act 1964	03-Nov-17	-	Forest Range Office, Forest Department, Jodmoha
	Cutting of trees under Maharashtra Tree Cutting Act 1964	16-Nov-17	-	Forest Range Office, Forest Department, Wardha
2	Permission for diversion of forest land and non-agricultural use			
	Permission for diversion of forest land for construction purposes (Issued to Forest and Revenue Department, Government of Maharashtra)	19-Feb-18	-	Ministry of Environment, Forests and Climate Change Government of India
3	Permission of Village Panchayat and Pollution control board for installation of crushers			
	Temporary non-agricultural permission for shed construction and storage of construction material	5-Aug-17	-	Sub-Divisional Office, Ralegaon
	Temporary non-agricultural permission for shed construction and storage of construction material	5-Aug-17	-	Sub-Divisional Office, Ralegaon
	Temporary non-agricultural permission / industrial permission - crusher plant, storage of construction material	3-Nov-17	30-Nov-20	Tehsildar, Deoli
4	Clearance from Pollution control board for Wet Mix / DLC, Ready Mix (RMC), Dry Sand, Stone Metals			
	Consent to establish under Water Act, Air Act, Hazardous and Other Waste Rules	29-Jul-17	28-Jul-22	Maharashtra Pollution Control Board
	Consent to operate under Water Act, Air Act, Hazardous and Other Waste Rules	13-Nov-17	31-Aug-19	Maharashtra Pollution Control Board
5	Permission of the State Government for extraction of boulders from quarry			
	Permission for mining	5-Sep-17	-	Office of Gram Panchayat, Wabgaon
	Permission for mining	23-Jul-17	-	Office of Gram Panchayat, Bhidi
	Excavation / Mining of minor minerals	13-Sep-17	13-Nov-17	Mining Office, Wardha

Appendix 3.4 - DTAHL: Summary of approval and licences (1/2)

No.	Approvals	Date of Issue	Validity	Issuing Authority
1	Permission of the State Government for extraction of boulders from quarry			
	Minor Mineral Extraction License for Khandala under Maharashtra Minor Mineral			
	Extraction (Development and Regulations) Rules, 2013	28-Jul-17	27-Oct-17	Minor Mineral Branch, Osmanabad District Office
	(22,000 Brass stones - INR 66 lakh)			
	Minor Mineral Extraction License for Khandala under Maharashtra Minor Mineral			
	Extraction (Development and Regulations) Rules, 2013	8-Nov-17	07-Feb-18	Minor Mineral Branch, Osmanabad District Office
	(25,000 Brass stones - INR 75 lakh)			
	Minor Mineral Extraction License for Karla under Maharashtra Minor Mineral			
	Extraction (Development and Regulations) Rules, 2013	1-Jan-18	31-Mar-18	Minor Mineral Branch, Osmanabad District Office
	(25,000 Brass stones - INR 75 lakh)			
	Minor Mineral Extraction License for Karla under Maharashtra Minor Mineral			
	Extraction (Development and Regulations) Rules, 2013	27-Jun-18	26-Sep-18	Minor Mineral Branch, Osmanabad District Office
	(25,000 Brass stones - INR 75 lakh)			
	Minor Mineral Extraction License for Karla under Maharashtra Minor Mineral			
	Extraction (Development and Regulations) Rules, 2013	30-Oct-18	29-Jan-19	Minor Mineral Branch, Osmanabad District Office
	(25,000 Brass stones - INR 75 lakh)			
	Minor Mineral Extraction License for Belkund under Maharashtra Minor Mineral	00 Can 47	24 Mar 40	Miner Mineral Branch Letus District Office
	Extraction (Development and Regulations) Rules, 2013	22-Sep-17	31-Mar-18	Minor Mineral Branch, Latur District Office
	(25,000 Brass stones - INR 1 Crore) Minor Mineral Extraction License for Belkund under Maharashtra Minor Mineral			
		12-Dec-17	31-Mar-18	Minor Mineral Branch, Latur District Office
	Extraction (Development and Regulations) Rules, 2013 (25,000 Brass stones - INR 1 Crore)	12-Dec-17	31-Wai-10	WIII OF WIII LEFA BIANCH, LAUR DISTRICT OFFICE
	Minor Mineral Extraction License for Belkund under Maharashtra Minor Mineral			
	Extraction (Development and Regulations) Rules, 2013	28-Feb-18	31-Mar-18	Minor Mineral Branch, Latur District Office
	(25,000 Brass stones - INR 1 Crore)	2010010	or mar to	Willion William Brahen, Eater District Office
	Minor Mineral Extraction License for Belkund under Maharashtra Minor Mineral			
	Extraction (Development and Regulations) Rules, 2013	28-Aug-18	31-Dec-18	Minor Mineral Branch, Latur District Office
	(25,000 Brass stones - INR 1 Crore)	_c / .ug 10	3. 200 10	Zianon, Latar Diotriot Omoo
	Minor Mineral Extraction License for Belkund under Maharashtra Minor Mineral			
	Extraction (Development and Regulations) Rules, 2013	28-Nov-18	30-Apr-19	Minor Mineral Branch, Latur District Office
	(25,000 Brass stones - INR 1 Crore)			

Appendix 3.4 - DTAHL: Summary of approval and licences (2/2)

Sr. No.	Approvals	Date of Issue	Validity	Issuing Authority
2	License for use of explosives		-	-
	License for Possession for Use of Explosives	18-Mar-13	31-Mar-16	Potroloum and Explosives Safety Organisation, COI
	(Issued to M/s Mewara Explosives)	10-Wai-13	31-Wai-10	Petroleum and Explosives Safety Organisation, GOI
	License to transport explosives in a road van	11-Feb-16	31-Mar-20	Petroleum and Explosives Safety Organisation, GOI
	(Issued to Prithviraj Mewara)	11-1 60-10	31-Mai-20	r etroleum and Explosives Salety Organisation, GOI
	License to transport explosives in a road van	25-Jan-16	31-Mar-21	Petroleum and Explosives Safety Organisation, GOI
	(Issued to Prithviraj Mewara)	25-5411-10	31-Mai-21	r etroleum and Explosives Salety Organisation, GOI
	Certificate of competency to carry out blasting	2-Jul-10	5	Petroleum and Explosives Safety Organisation, GOI
	(Issued to Vikas Mewara and Ramdev Gujar)	2 001 10		- Choledin and Explosives Salety Organisation, Sol
	Certificate of competency to carry out blasting	30-Aug-11	5	Petroleum and Explosives Safety Organisation, GOI
	(Issued to Chandrakant Kadam)	00 / tug 11		T circlean and Explosives Galety Organication, Gol
3	Permission of state government for cutting of trees			
	Tree cutting permission	15-Sep-17		Range Forest Officer and Tree Officer, Latur
	Tree cutting permission	25-Sep-17		Range Forest Officer and Tree Officer, Tuljapur
4	Clearance of Pollution Control Board			
	Consent No.: RO-Aurangabad/Consent/1910000149			
	Consent to Operate RMC plant and Aggregate (Hot mix) plant at Belkund under the	3-Oct-19	31-Jul-21	Maharashtra Pollution Control Board
	Water Act, Air Act and HW and OW (M and TM) Rules			
	Consent No.: SRO-Latur/Consent/1909001169			
	Consent to Operate RMC plant and Wet mix plant at Khandala under Water Act,	27-Sep-19	31-Jul-22	Maharashtra Pollution Control Board
	Air Act and H&OW (M&TM) Rules			
5	<u>Labour License</u>			
	Labour License under Contract Labour (Regulation and Abolition) Act, 1970 and	8-Aug-17	07-Aug-20	Ministry of Labour & Employment, GOI
	Central Rules, 1971	o Aug-17	07 //ug-20	williarly of Labour & Employment, OOI
	Labour License under Contract Labour (Regulation and Abolition) Act, 1970 and	26-Apr-21	25-Apr-22	Ministry of Labour & Employment, GOI
	Central Rules, 1971	2υ-Αρι-2 ι	2υ-πρι-22	williany of Labout & Employment, Ooi

Appendix 3.5 – DWBHL: Summary of approval and licences (1/2)

Sr. No.	Approvals	Date of Issue	Validity	Issuing Authority
1	Permission of the State Government for extraction of boulders from quarry			
	Mining Licence for extraction in Selu under Maharashtra Minor Mineral Extraction (Development and Regulations) Rules, 2013	26-Jul-17	25-Sep-17	District Mining Office, Wardha
	Order for Extension of Mining Licence for extraction in Selu under Maharashtra Minor Mineral Extraction (Development and Regulations) Rules, 2013	28-Sep-17	25-Nov-17	Upper District Collector, Wardha
	Mining Licence for extraction in Wardha under Maharashtra Minor Mineral Extraction (Development and Regulations) Rules, 2013	22-Aug-17	21-Nov-17	District Mining Office, Wardha
	Mining Licence for extraction in Deoli under Maharashtra Minor Mineral Extraction (Development and Regulations) Rules, 2013	13-Sep-17	13-Nov-17	District Mining Office, Wardha
	Mining Licence for extraction in Wardha under Maharashtra Minor Mineral Extraction (Development and Regulations) Rules, 2013	15-Sep-17	13-Nov-17	District Mining Office, Wardha
	Order for Extension of Mining Licence for extraction in Wardha under Maharashtra Minor Mineral Extraction (Development and Regulations) Rules, 2013	16-Nov-17	15-Jan-18	Upper District Collector, Wardha
2	Clearing of Pollution control board (Kelzar and Umari)			
	Consent No.: MPCB/1711000400 and Consent No.: MPCB/1711000401 Consent to Operate under the Water Act, Air Act and HW and OW (M and TM) Rules	9-Nov-17	31-Aug-19	Maharashtra Pollution Control Board
	Consent No.: MPCB/1707001282 and Consent No.: MPCB/1707001283 Consent to Establish under the Water Act, Air Act and HW and OW (M and TM) Rules	29-Jul-17	Commissioning of the Unit or 5 years whichever is earlier	Maharashtra Pollution Control Board
3	Clearance of Village Panchayats for Asphalt plant			
	NOC for laying machinery, Asphalt Plant / RMC Plant / Crusher / WMM Plant / Diesel Pipe / Electrical Diesel Machine on Land for construction of Butibori to Wardha Road (NH-361).	20-Jun-17	-	Office of Gram Panchayat, Kelzar
	NOC for laying machinery, Asphalt Plant / RMC Plant / Crusher / WMM Plant / Diesel Pipe / Electrical Diesel Machine on Land (Survey No. 184/1, 185) for construction of Butibori to Wardha Road (NH-361).	11-Jul-17	3 years	Office of Gram Panchayat, Umari
	NOC for laying machinery, Asphalt Plant / RMC Plant / Crusher / WMM Plant / Diesel Pipe / Electrical Diesel Machine on Land (Survey No. 269/2) for construction of Butibori to Wardha Road (NH-361).	11-Jul-17	3 years	Office of Gram Panchayat, Umari
	NOC for laying machinery, Asphalt Plant / RMC Plant / Crusher / WMM Plant / Diesel Pipe / Electrical Diesel Machine on Land for construction of Butibori to Wardha Road (NH-361).	27-Oct-17	-	Office of Gram Panchayat, Ashola
	NOC for laying machinery, Asphalt Plant / RMC Plant / Crusher / WMM Plant / Diesel Pipe / Electrical Diesel Machine on Land for construction of Butibori to Wardha Road (NH-361).	23-Jun-17	-	Office of Gram Panchayat, Bhidi

Appendix 3.5 – DWBHL: Summary of approval and licences (2/2)

Sr. No.	Approvals	Date of Issue	Validity	Issuing Authority
4	Permission of state government for cutting of trees			
	Tree cutting permission for upgradation of Wardha-Butibori section of NH-361	24-Oct-17	-	Forest Range Officer, Butibori
	Tree cutting permission for upgradation of Wardha-Butibori section of NH-361	16-Nov-17	-	Forest Range Officer, Wardha
	Tree cutting permission for upgradation of Wardha-Butibori section of NH-361	15-Nov-17	-	Forest Range Officer, Hingi
5	Permission of Village Panchayat and Pollution control board for installation of			
	<u>crushers</u> Permission for temporary non-agricultural use for construction of shed for storage purposes	14-Jun-17	30-Jun-18	Tehsildar, Kankavli
	Permission for temporary non-agricultural use for lying Crusher Plant, RMC Plant, Workshop, storage for construction materials, etc.	28-Aug-17	16-May-20	Tehsildar, Selu
6	<u>Labour License</u>			
	Certificate of Registration (ALCN-42/R/72/2017-BOCW) under The Building & Other Construction Workers Act, 1996 & Central Rules, 1998 for the execution of contract work of Wardha to Butibori section of NH-361.	11-Jul-17	04-May-20	Ministry of Labour and Employment Office
	License (ALCN/46/L/127/2017-CL) under The Contract Labour (Regulation & Abolition) Act, 1970 & Central Rules, 1971 for the execution of contract work of Wardha to Butibori section of NH-361.	11-Jul-17	10-Jul-17	Ministry of Labour Office
	License (CLRA/ALCNAGPUR/2020/L-196) under The Contract Labour (Regulation & Abolition) Central Rules, 1971 for the execution of contract work of Wardha to Butibori section of NH-361.	19-Nov-20	18-Nov-21	Office of the Licensing Officer
	License (CLRA/ALCNAGPUR/2020/L-196) under The Contract Labour (Regulation & Abolition) Central Rules, 1971 for the execution of contract work of Wardha to Butibori section of NH-361.	26-Nov-21	18-Nov-22	Office of the Licensing Officer
7	Permission for laying extra pipes			
	Permission to lay pipes along the canal side for Butibori to Wardha quadrangle road (NH-361)	5-Jul-17	-	Sub-Divisional Engineer, Irrigation Subdivision, Selu.

Appendix 3.6 –DMYHL: Summary of approval and licences (1/2)

Sr. No.	Approvals	Date of Issue	Validity	Issuing Authority
1	Other permits / clearances			
	Environment Health & Safety Manual, Environment Management Plan, Traffic Management and Safety plan	-	-	National Highway Authority of India
2	Permission for power supply			
	Load sanction for power supply new temporary HT consumer	16-Mar-18	6 months	Maharashtra State Distribution Co.Ltd. O.&M. Circle, Yavatma
	Load sanction for power supply new temporary HT consumer	16-Mar-18	6 months	Maharashtra State Distribution Co.Ltd. O.&M. Circle, Yavatma
3	Clearing of Pollution control board for Stone Crusher, DLC, RMC			
	and Sand Classifier (Mhasola and Sukali)			
	Consent to establish under Water Act, Air Act, Hazardous and Other	9-Aug-17	08-Aug-22	Maharashtra Pollution Control Board
	Waste Rules			
	Consent to operate under Water Act, Air Act, Hazardous and Other	7-Dec-17	31-Oct-19	Maharashtra Pollution Control Board
	Waste Rules			
4	Permission of Village Panchayat and Pollution control board for			
	installation of crushers			
	No Objection Certificate, Mhasola	23-Jun-17	-	Gram Panchayat, Mhasola
	No Objection Certificate, Sukali	10-Jul-17	-	Gram Panchayat, Sukali
	No Objection Certificate, Sukali	14-Jul-17	-	Gram Panchayat, Sukali
5	<u>Diesel Storage</u>			
	No objection certificate for HS Diesel Storage Tank, Mhasola	18-Dec-17	-	Office of Sub-Divisional Officer and Magistrate, Yavatmal
	No objection certificate for HS Diesel Storage Tank, Sukali	18-Dec-17	-	Office of Sub-Divisional Officer and Magistrate, Yavatmal

Appendix 3.6 – DMYHL: Summary of approval and licences (2/2)

Sr. No.	Approvals	Date of Issue	Validity	Issuing Authority
6	<u>Labour License</u>			
	Issue of registration certificate under Contract Labour Act	31-Jul-17	-	GOI, Ministry of Labour and Employment
	Contract labour - Issuance of and renewal licence (No ALCH 46(L)/54/2017)	31-Jul-17	30-Jul-21	GOI, Ministry of Labour and Employment
	Issue of registration certificate under Building and Other Construction Workers Act	31-Jul-17	-	GOI, Ministry of Labour and Employment
	Contract labour - Issue of licence (No ALCH 42('R)/4/2017)	31-Jul-17	30-Jul-18	GOI, Ministry of Labour and Employment
	Contract labour - Issuance of and renewal licence (No ALCH 46(L)/54/201	27-Nov-21	26-Nov-22	GOI, Ministry of Labour and Employment
7	Permission of state government for cutting of trees			
	Tree cutting permission for 80.195 km under NHDP phase-IV	27-Oct-17	-	Forest Range Officer, Kali
	Tree cutting permission for 80.195 km under NHDP phase-IV	3-Nov-17	-	Forest Range Officer, South Arni
	Tree cutting permission for 80.195 km under NHDP phase-IV	8-Nov-17	-	Forest Range Officer, Hiwari
	Permission for diversion of forest land for non-agricultural use			
	Diversion of 34.9831 ha of forest land in favour of NHAI	19-Feb-18	-	Ministry of Environment, Forests and climate change
8	License for use of explosives			
	Licence for nitrate mixture, safety fuse and electric and/or Ordinary detonators	5-Feb-02	31-Mar-03	Controller of explosives
	Blasting Permission Letter	2-Nov-17	-	Swapnil Su, Tagade, Sub Divisional Magistrate's Office, Yavatmal
	Blasting Permission Letter	2-Nov-17	-	Swapnil Su, Tagade, Sub Divisional Magistrate's Office, Yavatmal
9	Permission of the State Government for extraction of boulders			
	from quarry	0.1140	4	Oallandaria Variational
	Mhasola boulder permission	6-Nov-18	1 month	Collectorate Yavatmal
	Sukli Boulder permission	27-Feb-19	3 months	Collectorate Yavatmal
	Stone Quarry	27-Feb-19	3 months	Collectorate Yavatmal

Appendix 3.7 - DGKHL: Summary of approval and licences

Sr. No.	Approvals	Date of Issue	Validity	Issuing Authority
	Permission of Village Panchayat for installation of crushers, RMC, HMP,			·
1	Weigh Bridge, camp, etc			
	NOC from Village Panchayat	17-Jul-18	3 years	Gram Panchayat - Atka Village
	NOC from Village Panchayat	19-Jul-18	3 years	Gram Panchayat - Ghujhadih Village
2	Permission for Camp and Stockyard		-	, , , , , , , , , , , , , , , , , , ,
	Certificate of dealer registration	4-Dec-18		Gram Panchayat - Sontyam Village
3	License to work a factory			
	License of Inspector of factories or other competent authority for setting up Plant		21 Dec 10	Inappartur of factoring Cividle
	at Atka		31-Dec-19	Inspector of factories, Giridh
	License of Inspector of factories or other competent authority for setting up Plant		31-Dec-19	Inappartur of factoring Cividle
	at Ghujadih		31-Dec-19	Inspector of factories, Giridh
4	Clearing of Pollution Control Board			
	Consent to establish ready mix concrete in Atkadih	9-Jan-19	6 months	Jharkhand State Pollution control board
	Consent to operate ready mix concrete in Atkadih	27-Dec-19	31-Dec-21	Jharkhand State Pollution control board
	Consent to establish ready mix concrete in Ghujadih	24-Jan-19	6 months	Jharkhand State Pollution control board
	Consent to operate ready mix concrete in Ghujadih	31-Dec-19	31-Dec-21	Jharkhand State Pollution control board
5	Permission from Department of Mines & Geology			
	Temporary permission for excavation of stone at Ghujadih	16-May-19		Department of Mines & Geology
	Temporary permission for excavation of stone at Atkadih	16-May-19		Department of Mines & Geology
6	Permission for cutting trees			
	Tree felling permission	3-Jan-19		
	Tree felling permission	10-May-19		
	Tree felling permission	2-Jul-19		
7	<u>Labour License</u>			
	License of Contract Labour (for 300 workers per day)	20-Oct-21	9-Oct-22	GOI, Ministry of Labour and Employment
8	Certificate of registration for employer			
	Certificate of registration for employer (Under Rule 24(1) of the Building and Other			
	Construction Workers (Regulation of Employment and Conditions of Service)	05-Mar-20		GOI, Registering Officer
	Central Rules, 1998)			
9	Permission for diversion of forest land and non-agricultural use			
	Permission for diversion of forest land for construction purposes	19-Feb-18	-	Ministry of Environment, Forests and Climate Change - Government of India
10	Handing over site land			
	Handing over of the area of the quarry lease to excavate the boulders	17-Oct-17	16-Oct-27	Permission from private land owner
	Handing over of the area of the quarry lease to excavate the boulders	12-Mar-11	5-Mar-20	Permission from private land owner
	Handing over of the area of the quarry lease to excavate the boulders	22-Oct-19	3 years	Department of Mines & Geology
	Handing over of the area of the quarry lease to excavate the boulders	22-Oct-19	3 years	Department of Mines & Geology
	Handing over of the area for removal of sand at Giridih	28-Nov-19	•	Permission from private land owner

Appendix 3.8 – DAAHL: Summary of approval and licences

Sr. No.	Approvals	Date of Issue	Validity	Issuing Authority
4	Permission of Village Panchayat for installation of crushers, RMC, HMP,			
1	Weigh Bridge, camp, etc			
	NOC from Village Panchayat	23-Jul-18	-	Gram Panchayat - Sontyam Village
	NOC from Village Panchayat	15-Mar-18	-	Gram Panchayat - Mogalipuram Village
2	Handing over site land			
	Handing over of the area of the quarry lease to excavate the boulders	21-Aug-18	4 years	Permission from private land owner
3	License for use of explosives			<u>'</u>
	License is granted to M/s Dilip Buildcon Ltd. which is valid for petroleum	7.5 1.40		B. I
	consumer pump	7-Feb-19		Petroleum and Explosives Safety Organisation, Govt. of India
4	Permission for Camp and Stockyard			
	NOC for Proposed Own Consumer outlet facitlities to meet the diesel	4.5. 40		0 0 1 1 0 1 1/11
	requirements	4-Dec-18		Gram Panchayat - Sontyam Village
5	Permission for land conversion from Revenue Divisional Officer			
	Conversion of agricultural land into non agricultural land	23-Nov-18		Revenue Divisional Officer
6	Electricity			
	Extension of HT temporary supply to Jawadi Nagendra Kumar	22-Apr-19		Executive Engineer operation : zone III : Vishakhapatnam
	Provisional Approval of drawings- electrical installation exceeding 650V	20-Apr-19	1 year	Govt of Andhra Pradesh : Directorate of electrical safety
	Provisional Approval of drawings- electrical installation exceeding 650V	3-May-19	1 year	Govt of Andhra Pradesh : Directorate of electrical safety
7	Clearing of Pollution Control Board		, , ,	,
	Consent for establishment of stone crusher at sontyam village	27-Aug-18		Andhra Pradesh Pollution control board
	Consent for establishment of ready mix concrete under Water Act, Air Act	30-Oct-18	3 years	Andhra Pradesh Pollution control board
	Consent to operate the industrial plant under Water Act, Air Act to discharge the		-	
	effluents from the outlets and Emissions from the chimney's at Anakapalli	18-Jan-19	31-Dec-21	Andhra Pradesh Pollution control board
	Consent to operate the industrial plant under Water Act, Air Act to discharge the			
	effluents from the outlets and Emissions from the chimney's at Vavilapadu	27-Dec-18	31-Oct-21	Andhra Pradesh Pollution control board
8	Permission from Department of Mines & Geology			
-	Temporary permission for excavation of 1000 cubic meter of gravel in survey no.			
	108 of Gorinta Village.	23-Jan-19		Assistant director of Department of Mines & Geology
	Temporary permission for excavation of 2000 cubic meter of gravel in survey no.			
	258 of Gidijala Village.	11-Nov-19		Assistant director of Department of Mines & Geology
	Temporary permission for excavation of 3000 cubic meter of gravel in survey no.			
	258 of Gidijala Village.	13-Nov-19		Assistant director of Department of Mines & Geology
9	Permission for cutting trees			
- 3	Tree felling permission	31-Aug-18		Ministry of road transport & highways
10	Labour License	JI-Aug-10		willing of road transport & flighways
10	License of Contract Labour (for 200 workers per day)	18-May-22	7-Jun-23	GOI, Ministry of Labour and Employment
11	License to work a factory	10-111ay-22	1-Jul1-23	OOI, WIIIIISTIY OI LADOUI AIIU LIIIPIOYIIIGIIL
11	License of Inspector of factories for setting up Plant at Sontayam	1-Jun-19		Inspector of factories, Vishakhapatnam
	License of Inspector of factories for setting up Plant at Sontayam	12-Apr-19		
		· · · · · · · · · · · · · · · · · · ·		Inspector of factories, Vishakhapatnam
	License of Inspector of factories for setting up Plant at Koduru	20-Jun-18		Inspector of factories, Vishakhapatnam
	License of Inspector of factories for setting up Plant at Mogalipuram	4-Jul-19		Inspector of factories, Vishakhapatnam

Appendix 3.9 – DBBHL: Summary of approval and licences

Sr. No.	Approvals	Date of Issue	Validity	Issuing Authority
1	Permission of Village Panchayat for installation of crushers, HMP, WMM			
1	Plant, Workshop, Laboratory etc			
	NOC from Village Panchayat	28-Jul-18	-	Gram Panchayat - Hirehal Village
2	Clearing of Pollution Control Board			
	Consent for operation of commercial production activity under Water Act, Air Act	11-May-21	29-Jun-21	Andhra Pradesh Pollution control board
	Consent to operate the industrial plant under Water Act, Air Act to discharge the			
	effluents from the outlets and the quantity of Emissions per hour from the chimney's at Madanhalli	4-Jul-20	28-Feb-21	Andhra Pradesh Pollution control board
	Consent to operate the industrial plant under Water Act, Air Act to discharge the			
	effluents from the outlets and the quantity of Emissions per hour from the chimney's at Madanhalli	19-Mar-19	28-Feb-21	Andhra Pradesh Pollution control board
	Consent for establishment of stone crusher at Madanhalli	5-Feb-19	7 years	Andhra Pradesh Pollution control board
3	Permission for land conversion from Revenue Divisional Officer			
	Conversion of agricultural land into non agricultural land	27-Aug-21	26-Aug-21	Revenue Divisional Officer
4	<u>Electricity</u>			
	Power supply for Hirehal operation sub division	4-Dec-19		Southern Power distribution company of A.P. Ltd.
	Power Supply & temporary HT installation for Molakalmuru Sub Division	20-Jan-20		Bangalore Electricity Supply Company Limted
5	Permission from Department of Mines & Geology			
	Temporary permission for road metal & building stone	28-Nov-18	10 years	Deputy director of Department of Mines & Geology
6	Permission for cutting trees			
	Permission for cutting of road side trees	28-Dec-18		Deputy Conservator of forest Chitradurga Division
7	<u>Labour License</u>			
	License of Contract Labour	21-Feb-19	20-Feb-23	GOI, Ministry of Labour and Employment
8	Certificate of registration for employer			
	Certificate of registration for employer (Under Rule 24(1) of the Building and Other			
	Construction Workers (Regulation of Employment and Conditions of Service)	03-Jun-20		GOI, Registering Officer
	Central Rules, 1998)			
9	Handing over site land			
	NOC for 2 Acres land - Survey No. 9-3, Jajarkal Village, Hirehal Taluka,			
	Anantapuram District	3-Mar-21		Permission from private land owner
	NOC for 3.29 Acres land - Nagasamudra Village, Molakalamuru, Chitradurga	21-Jul-20		Permission from private land owner
	NOC for 3.13 Acres land - Gowrasamudra Village, Molakalamuru, Chitradurga	21-Jul-20		Permission from private land owner

Appendix 3.10 - DSBHL: Summary of approval and licences

r and District Magistrate, sangli
r and District Magistrate, sangli
ol Board Bogional Office Kalhanu
ol Board, Regional Office, Kolhapu
of India
of India
umer Protection Department Lega
umer Protection Department Lega

Appendix 3.11 – DBCHL: Summary of approval and licences

Sr. No.	Approvals	Date of Issue	Validity	Issuing Authority
1	Permission of State Govt. for extraction of boulders from quarry			
	Quarrying of Building Stone	26-May-17		District Level Environment Impact Assesment Authority
	Quarrying Licence	24-Jan-18		
2	Permission of village panchayat & Pollution control board for installation			
	of Crushers			
	Consent for blasting operations	26-May-16		
3	Clearance of Pollutin control board for setting up batching plant			
	Combined consent for discharge of effluents under water & emission under air,	12-Nov-19	26-Apr-22	Karnataka Pollution Control Board
	Monnekote	12-110ν-13 20-Αμι		Namataka i oliution control boalu
	Combined consent for discharge of effluents under water & emission under air,	25-Sep-19	26-Apr-22	Karnataka Pollution Control Board
	Chitradurga	20-0cp-10	20-Api-22	Namataka i oliation oontroi boara
4	Permission of village panchayat & state govt. for borrow earth			
	Permission of lifting of soil (silt) from zp tank	27-Aug-19		P.R.E.sub-division, Challakere
5	Permission of State Govt. for cutting trees			
	Tree felling permission	26-Nov-18		Ministry of Road Transport & Highways
	Tree felling permission	21-Feb-19		Ministry of Environment, Forests & Climate Change
6	Any other permits & clearances as per applicable laws			
	Electrical Installation Drawing Approval	17-Jul-19		Electrical Inspectorate, Government of Karnataka
	Electrical Installation Drawing Approval	3-Oct-19		Electrical Inspectorate, Government of Karnataka

Appendix 3.12 – DCBHL: Summary of approval and licences

r. No.	Approvals	Date of Issue	Validity	Issuing Authority
1	Permission of State Govt. for extraction of boulders from quarry			
	Consent to operate in Rahadpur	5-Dec-18	1.5 years	State Pollution Control Board, Odisha
	Consent to operate for new operation of mines	19-Mar-18	4 years	State Pollution Control Board, Odisha
	Consent to operate for new operation of mines	8-Mar-18	4 years	State Pollution Control Board, Odisha
2	Clearing of Pollution Control Board for installation of crushers			
	Consent for instalaltion of crushers in Dankari	26-Sep-18	3 Years	State Pollution Control Board, Odisha
	No Objection certificate	24-Sep-18	28-Feb-21	Gram Panchayat - BAYANBANAPUR
	Consent for discharge of sewage and trade effluent under Water Act	21-Dec-18	31-Mar-21	State Pollution Control Board, Odisha
	No Objection certificate for Nuelpur	30-Jul-18	3 Years	State Pollution Control Board, Odisha
	Environmental Clearance	27-Jul-17		State Environment Assesment Authority, Odisha
3	Explosive Permission			
	No objection Certificate	24-Aug-18		Revenue Divisional Officer
4	Clearing of Pollution Control Board for setting up batching plant			
	No objection Certificate for setting up crusher plant	10-May-18		Gram Panchayat - Gelpur
	Consent for discharge of sewage and trade effluent under Water Act	25-Mar-21		State Pollution Control Board, Odisha
	No Objection certificate	24-Sep-18		Gram Panchayat - BAYANBANAPUR
5	Clearing of Pollution Control Board for setting up Asphalt plant			
	Consent for discharge of sewage and trade effluent under Water Act	25-Mar-21		State Pollution Control Board, Odisha
	Consent to establish commercial operations	26-Mar-19		State Pollution Control Board, Odisha
6	Permission for Borrowing Earth			
	Grant of Quarry Permit	26-Mar-19	15 days	Office of the Tehsildar, Maitapur
7	Permission for cutting trees			
	Permission for cutting of road side trees	25-Apr-19	1 month	Office of the Divisional Forest Officer, Ghatakula, Nuapada
	Permission for cutting of road side trees	4-Feb-19		National Highways Authority of India
8	HSD Pump License			
	Petrol Pump Permission	25-Oct-18		District Office, Bhadrak
_				

Appendix 3.13 – DRSHL: Summary of approval and licences

Sr. No.	Approvals	Date of Issue	Validity	Issuing Authority
1	Permission of State Govt. for extraction of boulders from quarry			
	Stockyard Permission	12-Jun-19	2 Years	Office of the District Collector, Sidhi, Madhya Pradesh
	Stockyard Permission	24-Aug-19	2 Years	Office of the District Collector, Sidhi, Madhya Pradesh
	Mining and Royalty Rates	1-Jan-20		Madhya Pradesh State Government
	Stone Transportation Permission	8-May-19		Office of the District Collector, Rewa, Madhya Pradesh
2	Permission of Village Panchayat for installation of crushers			·
	NOC from Village Panchayat	5-Jun-18		Gram Panchayat - Barsaita Village
3	Explosive Permission			<u> </u>
	No Objection certificate	10-Oct-18		Gram Panchayat - Sidhi Village
4	Permission for drawing water from rivers			
	No Objection certificate	30-Mar-19		Gram Panchayat - Rewa
5	Permission for setting up batching plants			
	No Objection certificate	5-Jun-18		Gram Panchayat - Barsaita Village
6	Clearing of Pollution Control Board			
	No Objection certificate			
7	Permission for Borrowing Earth			
	No Objection certificate	8-Jul-18		Gram Panchayat - Raipur
8	Permission for cutting trees			
	Permission for cutting of road side trees / Forest Permission	24-Apr-18		GOI, Ministry of Environment, forest and climate change Regional
	_			Office, Bhopal
9	Electricity Connection Permission/ HSD Pump License			
	No Objection certificate	8-May-18		Gram Panchayat - Koshta Kotar
	No Objection certificate	5-Jun-18		Gram Panchayat - Barsaita Village
	No Objection certificate	4-Aug-18		Gram Panchayat - Mohaniya
^				

Appendix 3.14 - DBNHL: Summary of approval and licences

Sr. No.	Approvals	Date of Issue	Validity	Issuing Authority
1	Permission of State Govt. for extraction of boulders from quarry			
	Agreement for carriage, drilling & blating operation	19-Aug-18		
	Environment Clearance	2-Mar-20	2 years	State Level Impact Assesment Authority - Karnataka
	Quarrying Licence	8-Aug-18		Sub-Registrar of Ramanagara District
2	Permission of village panchayat & Pollution control board for installation of Crushers			
	Crusher Licence	22-Apr-19		Gopahali Gram Panchayat
	No Objection Certificate, Ramanahali Village	3-Dec-18		Gopahali Gram Panchayat
	Consent for discharge of emissions under the air	13-Mar-19	1.5 years	Karnataka Pollution Control Board
	Consent for Operation, Bilagumba Village	24-May-21	30-Sep-23	Karnataka Pollution Control Board
3	<u>License for use of explosives</u>			
	Bypass Blasting Permission	15-Mar-19		District Magistrate, Ramangara district
	Quarry Vlasting No Objection Certificate	13-Feb-19		District Magistrate, Ramangara district
4	Permission of state Govt. for drawing water from rivers (or reservoirs)			
	Minor Irrigation Permission	29-Oct-18		
5	Licence from Inspector of Factories or other competent authority for setting up batching plants			
	Licence to Work a Factory, Vishakapatnam	25-Mar-19		
6	Clearance of Pollution Control Board for setting up batching plant			
	Consent for discharge of emissions under the air & affluents under the water, Bilagumb Village	17-Feb-19	31-Dec-28	Karnataka Pollution Control Board
	Consent for discharge of emissions under the air & affluents under the water, Bairapatna Village	17-Feb-19	31-Dec-28	Karnataka Pollution Control Board
	Consent for discharge of emissions under the air & affluents under the water, Belakere Village	20-May-19	31-Dec-28	Karnataka Pollution Control Board
7	Clearance of village panchayat & Pollution control board for Asphalt Plant			
	Consent for discharge of emissions under the air & affluents under the water, Belakere Village	29-Jul-19	9-Oct-22	Karnataka Pollution Control Board
8	Permission of State Govt. for cutting trees			
	Tree Felling Permission of Bangalore South Taluk-Reg	05-Jul-18		Ministry of Road Transport & Highways
9	Any other permits & clearances as per applicable laws			
	Electricity Connection Permission, Vishakapatnam	22-Apr-19	-	Eastern Distribution Company of A.P. Ltd

Source: Investment Manager

Appendix 3.15 – DAVTL: Summary of approval and licences

I have not been provided with any documents for this SPV. However, SPV has received PCOD/COD and has also started receiving annuity payments.

Appendix 3.16 - DBSTL: Summary of approval and licences (1/3)

r. No.	Approvals	Date of Issue	Validity	Issuing Authority
1	Permission for diversion of forest land		-	
	Permission granted for diversion of 12.026 hectare of Reserved, Protected	26-Feb-18	-	Ministry of Environment, Forest and Climate
	and Revenue forest land for construction of Betul-Parasia road, State			Change, Western Region, Bhopal, Governmen
	Highway no. 43.			of India
	Permission granted for diversion of forest land for widening and upgradation	5-May-17	-	State Chief Wildlife Wardens Office, Madhya
	of Betul project road passing through Satpura-Pench corridor			Pradesh
	Permission granted for diversion of 19.653 hectare of Reserved, Protected	10-Nov-15	-	Office of Forest Divisional Officer, West
	and Revenue forest land for construction of Betul-Parasia road, State			Chhindwara Forest Division
	Highway no. 43 in Chhindwara District of MP.			
	NoC from Gram Panchayat for carrying out road construction work of Betul-	3-Oct-13	-	Gram Panchayat, Kumhartek
	Parasia, National Highway 43 on forest land of the village.			
	NoC from Gram Panchayat for carrying out road construction work of Betul-	5-Oct-13	-	Gram Panchayat, Maramjhiri
	Parasia, National Highway 43 on forest land of the village.			
	Certicate for land diversion of 33.660 hectares of forest land	24-Mar-14	-	Office of Collector, Betul
	Permission granted for diversion of forest land for widening and upgradation	11-Feb-14	-	Office of deputy forest officer, Betul
	of Betul zone.			
	Proposal for diversion of Affected forest land	17-Jan-14	-	Office of Forest Zone Officer Sarni

Appendix 3.16 - DBSTL: Summary of approval and licences (2/3)

Sr. No.	Approvals	Date of Issue	Validity	Issuing Authority
2	Permission for Commercial use of land			
	Land measuring upto 0.809 hectare in Ghoradogri taken on lease for setting up plant and construction of temporary office / camp for storage of materials and machinery which will be used for construction of road.	2-Apr-14	FY 2013-14 and FY 2014-15	Court, Sub-Divisional Officer (Revenue), Shahpur Distt. Betul
	Land measuring upto 0.405 hectare in Ghoradogri, taken on lease for construction of temporary office / camp for storage of materials and machinery which will be used for construction of road.	2-Apr-14	FY 2013-14 and FY 2014-15	Court, Sub-Divisional Officer (Revenue), Shahpur Distt. Betul
	Land measuring upto 0.405 hectare in Ghoradogri, taken on lease for construction of temporary office / camp for storage of materials and machinery which will be used for construction of road.	2-Apr-14	FY 2013-14 and FY 2014-15	Court, Sub-Divisional Officer (Revenue), Shahpur Distt. Betul
	Permission for setting up temporary office / camp in Ghoradogri, Betul for facilitating construction of road.	5-Sep-13	-	Gram Panchayat Office, Ghoradogri, Betul
3	Permission for Extraction Work and Setting-up plant			
	Permission for extraction of stone from 0.959 hectares of land.	4-Oct-13	-	Gram Panchayat Office, Ghogri Rayat
	Permission granted for extraction of 2000 mm Muram and 25000 mm stone from area of 1.250 hectares out of total 1.805 hectares and 500 mm Muram and 5000 mm stone from area of 0.250 hectares out of total 1.505 hectares.		-	Office Colletor (Mineral Branch), Betul
	NoC for establishment of stone crusher on 0.765 hectares of land.	27-Jan-14	-	Gram Panchayat Office, Ghogri Rayat and Janpad Panchayat, Parrasia, Chindwara M.P.
	Permission granted for setting-up RMC plant and DG Set on 1.892 acre of land.	27-Jan-14	-	Gram Panchayat Office, Ghogri Rayat and Janpad Panchayat, Parrasia, Chindwara M.P.
	Permission for setting-up DVM plant on 2.10 acre land.	27-Jan-14	-	Gram Panchayat Office, Ghogri Rayat and Janpad Panchayat, Parrasia, Chindwara M.P.
	Permission for setting-up WMM plant on 2.02 acre land.	27-Jan-14	-	Gram Panchayat Office, Ghogri Rayat and Janpad Panchayat, Parrasia, Chindwara M.P.
4	Approval of Drawings			
	Drawings for development and operation of Betul Sarni Parasia road on BOT basis.	10-Mar-14	-	Theme Engineering Services Pvt. Ltd.

Appendix 3.16 - DBSTL: Summary of approval and licences (3/3)

r. No.	Approvals	Date of Issue	Validity	Issuing Authority
5	Permission of state government for cutting of trees			
	Permission greanted for Cutting trees for widening and contruction of two-	4-Mar-14	-	Offiice of Forest Officer, North Betul Forest
	lane road stated in order dated 8-5-12			Division
	Letter for permission regarding felling of trees in Betul, Sarani, Tika Dhana,	8-May-12	-	Court Collector, Betul
	Junnadev and Parasia			
	Promissory note	3-Mar-14	-	Madhya Pradesh road development Corporation
				limited
	Permission greanted for Cutting trees for widening and contruction of two-	6-Mar-14	-	Offiice of Forest Officer, North Betul Forest
	lane road stated in order dated 8-5-12			Division
•				
6	Permission for Land Diversion	0.0	0	Out Divisional Officer (Decree) Decree's
	Gopal Omkar - Survey No. 36 - 0.4 hectares	2-Apr-14	2 years	Sub-Divisional Officer (Revenue), Parasia
	Ramdas Ramkrishna - Survey No. 34/1, 34/2, 34/3 - 0.757 hectares	2-Apr-14	2 years	Sub-Divisional Officer (Revenue), Parasia
	Joheb Hasan - Survey No. 12/1 - 1 hectare	2-Apr-14	2 years	Sub-Divisional Officer (Revenue), Parasia
	Baikundth Rai - Survey No. 33 - 0.765 hectares	2-Apr-14	2 years	Sub-Divisional Officer (Revenue), Parasia
	Nawnit - Survey No. 40 - 0.279 hectares	2-Apr-14	2 years	Sub-Divisional Officer (Revenue), Parasia
7	Permission for construction of pond			
	Consent for construction of pond in 2 acres of land in Junnardeo Village	4-Mar-14	-	Office of the Collector (Mining Branch),
				Chhindwara
8	Permission of the State Government for extraction of boulders from			
	quarry			
	Temporary permit for excavation and transportation of mineral stone/ ballast	25-Oct-13	23-Oct-14	Office of the Collector (Mining Branch),
				Chhindwara
9	Clearance of Pollution Control Board			
	For Hot Mix and WMM Plant	21-Mar-14	31-Dec-14	M.P. Pollution Control Board
	For RMC Mix and Stone Chips	21-Mar-14	31-Dec-14	M.P. Pollution Control Board

Appendix 3.17 - DHDTL: Summary of approval and licences

	Approvals	Date of Issue	Validity	Issuing Authority
1	Handing over site land Handing /taking over the land for the development of Hata-Darguan (SH 48) road section.	9-Nov-15	-	MP Road Development Corporation Ltd.

Source: Investment Manager

Appendix 3.18 - DSSTL: Summary of approval and licences

I have not been provided with any documents for this SPV. However, SPV has received PCOD/COD and has also started receiving annuity payments.

Appendix 3.19 –Sitamau: Summary of approval and licences

Approvals	Date of Issue	Validity	Issuing Authority
Handing over site land			
Handing over the right to access over the site - 112.218 hectares (99.80% of the total land propose)	03-May-12	-	Madhya Pradesh Road Development Corporation Ltd
	Handing over site land Handing over the right to access over the site - 112.218	Handing over site land Handing over the right to access over the site - 112.218 03-May-12	Handing over site land Handing over the right to access over the site - 112.218 03-May-12 -

Appendix 3.20 - DMSTL: Summary of approval and licences

Sr. No.	Approvals	Date of Issue	Validity	Issuing Authority
1	Annual safety report	22-Aug-16	-	Madhya Pradesh Road Development Corporation Limited
2	Permission of state government for cutting of trees			
	Permission for cutting trees for Upgradation work of the route passing through the forest area	7-Aug-13	-	General Forest Division, Khandwa
	Permission for cutting trees obstructing in upgrading/widening of roads	30-Jun-12	-	Sub divisional Officer, Khandwa
3	Permission of the State Government for extraction of boulders from quarry			
	Permission for extraction of Stone Boulder and Murum Quarry in Village Cheerakhan, Khandwa	26-Feb-13	-	State Environment Impact Assessment Authority, MP
	Permission for extraction of Stone Boulder and Murum Quarry in Village Udaipur Raiyyat, Khandwa	27-Feb-13	-	State Environment Impact Assessment Authority, MP
	Granting permission for excavation of minerals	11-Sep-13	-	Office of Collector (Mineral), District Khandwa
	Permission for setting up a temporary stone crusher and hard mix plant for extraction of minerals	19-Mar-12	-	Office of Collector (Mineral), District Khandwa

Source: Investment Manager

Appendix 3.21 - DUNTL: Summary of approval and licences

I have not been provided with any documents for this SPV. However, SPV has received PCOD/COD and has also started receiving annuity payments.

Appendix 3.22 - DSBTL: Summary of approval and licences

Sr. No.	Approvals	Date of Issue	Validity	Issuing Authority
1	Handing over site land			
	Handing over of site for pre-construction / construction activities	14-Sep-11	-	Madhya Pradesh Road Development Corporation Ltd

Source: Investment Manager

Appendix 3.23 – DPRTL: Summary of approval and licences

Sr. No.	Approvals	Date of Issue	Validity	Issuing Authority
1	Handing over site land			
	Permission for handing over of "Right of access to the site" for	28-Oct-15	-	Madhya Pradesh Road Development
	development of Patan - Tendukheda- Rehli Road			Corporation Limited
2	Permission of state government for cutting of trees			
	Permission to upgradation of road which comes under Nauradehi	12-Jan-17	-	Office of the Forest Officer, Nauradehi
	Sanctuary			

Source: Investment Manager

Appendix 3.24 – DTNTL: Summary of approval and licences

Sr. No.	Approvals	Date of Issue	Validity	Issuing Authority
	Handing over site land			
1	Handing over of road for development work - 14,60,800 sq. meter	13-Aug-14	-	Madhya Pradesh Road Development Corporation Ltd

Appendix 3.25 - DNMTL: Summary of approval and licences

Sr. No.	Approvals	Date of Issue	Validity	Issuing Authority
1	Permission of state government for cutting of trees			
	Diversion of 39.69 hectare protected forest land in Kheda	18-May-12	-	Forest and Environment Department, Govt. of Gujra
	District of Gujrat			
	Diversion of 39.69 hectare protected forest land in Kheda	15-Feb-12	-	Ministry of Environment and Forests, Govt. of India
	District of Gujrat			
	Diversion of 39.06 hectare protected forest land in	23-Jul-12	-	Ministry of Environment and Forests, Govt. of India
	Sabarkantha District of Gujrat			
	Diversion of 39.06 hectare protected forest land in	27-Jul-12	-	Forest and Environment Department, Govt. of Gujra
	Sabarkantha District of Gujrat			
2	Clearance of Pollution Control Board			
	Consent No.: GPCB/ CTE-KH/ 559169	16-Mar-20	17-Feb-27	Gujrat Pollution Control Board, Gandhinagar
	Consent to Establish Asphalt Concrete plant at Kheda under			
	the Water Act, Air Act and HW and OW (M and TM) Rules			
3	Setting up industrial unit for operation of plant or carrying out industrial activity	1-Sep-20	9-Aug-25	Gujrat Pollution Control Board, Nadiad
4	Workmen's Compensation Policy	18-Feb-20	30-Jan-21	The New India Assurance Company Limited
5	Workmen's Compensation Policy	30-Jan-22	30-Jan-23	Reliance General Insurance Co Ltd
6	Project Insurance Policy	27-Mar-20	1 year	National Insurance Company Limited
7	Industrial All Risk Policy	28-Mar-22	1 year	The Oriental Insurance Company Limited
8	Oriental Bharat Laghu Udyam Suraksha Policy	28-Mar-22	1 year	The Oriental Insurance Company Limited

Appendix 3.26 - DBDTL: Summary of approval and licences

Sr. No.	Approvals	Date of Issue	Validity	Issuing Authority
1	Handing over site land			
	Handing over of Bankhalfata-Dogawa site for development of road measuring total length of 65.40 kms.	26-Mar-13	-	Madhya Pradesh Road Development Corporation limited
2	Permission for upgradation of route			
	NOC for upgradation of route from Mandla to Seldamal and NOC from Forest Officer	30-Nov-12	-	NHDC Limited, Govt. of Madhya Pradesh

Source: Investment Manager

Appendix 3.27 - DJSTL: Summary of approval and licences

Sr. No.	Approvals	Date of Issue	Validity	Issuing Authority
1	Handing over site land			
	Permission for handing over of "Right of access to the site" for development of Road	14-May-13	-	Madhya Pradesh Road Development Corporation Limited
2	Permission of state government for cutting of trees			
	Permission for cutting tress for obstruction in the widening of the route	6-Jun-13	-	Collector, Ratlam

Appendix 3.28 - DMHTL: Summary of approval and licences (1/3)

I have been provided with the supplementary agreement entered with the Governor of Karnataka, which stated that all listed approvals therein are in place. It is to be noted that I was provided with only few documents (like NOC from Tehsildar and NOC from Gram Panchayat for installation of crusher plant) to verify this permit status. However, SPV has received PCOD/COD and has also started receiving annuity payments.

Sr. No.	Approvals	Permit Status	Management Comments
1	Permission for new quarries from Department of Mines and Geology, State Pollution Control Board, land conversion from State Revenue Department and District Administration. If mining area comes under forest land, permission from State Forest Department	Conditionally fulfilled	Concessionaire has identified 2 quarries for the project, i.e. (i) Devanagere district (government quarry); (ii) Koyilagaratti (private quarry). Permission from Department of Mines & Geology, PCB and land conversion permission for development of quarry is pending with the District Commissioner. NOC form the Village Panchayat have been received. Conditionally, accepted based on submission of all applicable permits to KRDCL before carrying out quarrying operations.
2	Permission of Village Panchayat and Pollution Control Board for and installation of crushers	Conditionally fulfilled	Concessionaire is installing new crushers at Devanagere district and Koyilagaratti. PCB Permission for operation & establishment of crusher is pending. Supporting documents for crushers includes: NOC from Village Panchayat. Conditionally accepted based on submission of all applicable permits to KRDCL before carrying out crushing operations.
3	License for use of explosive from the office of Explosives controller	Conditionally Fulfilled	Valid license to possess explosives, transport explosives and carry out blasting operations is pending. According to the concessionaire, application can be made after the approval of quarry license. Conditionally accepted based on submission of all applicable permits to KRDCL before using explosives.
4	Permission for drawing water from bore well / pond / river from Village Panchayat / Irrigation Department as applicable	Conditionally Fulfilled	Permission for drawing water from bore well from Village Panchayat and agreement with private land owner to supply the water from his own borewell is pending. Conditionally fulfilled subject to submission of such permits to KRDCL before drawing of water from any bore well/ pond for the project.
5	License for Inspector of factories or other competent authority for setting up Batching Plant	Conditionally Fulfilled	Permission from Village Panchayat and PCB have been received. Permission from Dept of Factory and Boiler is pending. Conditionally fulfilled subject to submission of such permits to KRDCL before the operations of Batching Plants.
6	Consent for Establishment and Operation of Asphalt Plant, WMM Plant and Concrete Batching Plant from State Pollution Control Board	Conditionally Fulfilled	Permission from Village Panchayat and PCB for establishment of Asphalt plant, WMM Plant and Concrete Batching Plant have been received. PCB permission for establishment of Asphalt plant, WMM Plant and Concrete Batching Plant is pending. Conditionally fulfilled subject to submission of Village Panchayat permission to KRDCL before the operations of Asphalt plant and WMM plant.

Appendix 3.28 - DMHTL: Summary of approval and licences (2/3)

Sr. No.	Approvals	Permit Status	Management Comments
7	Borrow Earth		
	i) Permission required from Village Panchayat and	Conditionally	Permission from Village Panchayat & Private land owner is pending.
	owner of the land in case of private land;	Fulfilled	Alternatively, concessionaire has applied for permission to tahsildar for sand quarry from the nearby
			canal area.
			Conditionally accepted; subject to submission of applicable permits before using the borrow area.
	ii) Permission from Local Municipalities and	Fulfilled	Concessionaire has obtained permission from Taluk Executive Magistrate, Received from Office of
	Development Authorities;		Tahsildar, Arakalgud Taluk.
			Accepted based on rationale provided by concessionaire, but subject to periodic verification by IE.
8	Permission of State Forest Department for cutting of trees, if any	Fulfilled	Accepted; The same is responsibility of Authority subject to provision of clause 11.4 of CA.
9	Ministry of Finance / RBI		
	i) Approval for foreign investment and foreign loans, if required;	Fulfilled	Concessionaire has represented that there is no foreign investment in this project and no foreign currency loans are proposed at this stage. In view of this no approval has been sought from RBI as none is
			required at this stage. We will seek approval of RBI if at all an external commercial borrowing is proposed in the future. Conditionally accepted, based on the rationale provided by the concessionaire. However, concessionaire shall have the responsibility of informing Authority and IE, and submitting required permits if foreign investments /foreign currency loan is proposed at any stage during concession period.
	 ii) Approval for import of equipment and machinery for construction and operation, if required; 	Fulfilled	Concessionaire has represented that separate request for specific approval shall be obtained as and when machinery is actually purchased. Accepted; subject to periodic verification of the same by IE.
	iii) Exemption of Excise Duty on construction materials, if required;	Fulfilled	The concessionaire has requested for exemption of Excise duty. Conditionally Accepted, subject to verification and certification of quantities & legitimacy by IE in due course.
10	Department of Telecommunication		<u> </u>
	i) Permission / clearance for setting up of wireless system, if required;	Fulfilled	Concessionaire has represented that they don't propose to use wireless system. Hence, permission & clearance is not required. Accepted based on rationale provided by concessionaire. However, concessionaire shall have the sole responsibility of informing the Authority and submitting such permits if such systems are envisaged at any stage during concession period.
	ii) Clearance / permission for the use of optical fibre cables of Department of Telecommunication, if required;	Fulfilled	Concessionaire has represented that they don't propose to use optical fibre cables. Hence, permission & clearance is not required. Accepted based on rationale provided by concessionaire. However, concessionaire shall have the sole responsibility of informing the Authority and submitting such permits if such systems are envisaged at any stage during concession period.

Appendix 3.28 – DMHTL: Summary of approval and licences (3/3)

Sr. No.	Approvals	Permit Status	Management Comments
11	<u>Electricity</u>		-
	i) Permission required from State Electricity Board	Conditionally	Permission from State Pollution Control Board and Permission from State Electricity Board (SEB) is
	(SEB) and Consent from State Pollution Control Board	Fulfilled	pending.
	for installation of Diesel Generator (DG);		Conditionally subject to submission of such permits to KRDCL before the installation of DG.
	ii) Permission for electrical connection, if power source	Fulfilled	Concessionaire has proposed that they will be using DG set.
	is available;		Accepted subject to periodic verification by IE on actual ground conditions during construction.
12	Sewage Lines and Water Mains		
	i) Permission from local Municipalities and	Fulfilled	Concessionaire has obtained permission from Taluk Executive Magistrate, Received from Office of
	Development Authorities		Tahsildar, Arakalgud Taluk.
			Accepted based on rationale provided by concessionaire, but subject to periodic verification by IE.
13	Any other permits or clearances required under	Fulfilled	Accepted subject to periodic verification by IE on actual ground conditions during construction.
	Applicable Laws		
14	Applicable Permits, as required, relating to environmental protection and conservation shall have been procured by the Authority as a Condition	Fulfilled	Accepted subject to periodic verification by IE on actual ground conditions during construction.
	Precedent.		

Appendix 3.29 - DHPTL: Summary of approval and licences (1/3)

I have been provided with the supplementary agreement entered with the Governor of Karnataka, which stated that all listed approvals therein are in place. It is to be noted that I was provided with only few documents (like NOC from Gram Panchayat for installation of crusher plant, mining of minor minerals establishment of camp and shed) to verify this permit status. However, SPV has received PCOD/COD and has also started receiving annuity payments.

Sr. No.	. Approvals	Permit Status	Comments
1	Permission for new quarries from Department of Mines and Geology, State Pollution Control Board, land conversion from State Revenue Department and District Administration. If mining area comes under forest land, permission from State Forest Department	Conditionally fulfilled	Concessionaire has identified two quarries for the project, i.e. (i) Hassan district (private quarry); (ii) Mysore district (government quarry). For Quarry 1 - Permission from Department of Mines & Geology and land conversion permission for development of quarry is pending with the District Commissioner. For Quarry 2 - Permission from Department of Mines & Geology for development of quarry is pending. Supporting documents so far received includes; Quarry 1 — NOC form the Village Panchayat, NOC obtained from the DCFO of Hassan. Quarry 2 — NOC from the Village Panchayat, NOC obtained from DCFO. Conditionally, accepted based on submission of all applicable permits to KRDCL before carrying out quarrying operations.
2	Permission of Village Panchayat and Pollution Control Board for and installation of crushers	Conditionally fulfilled	Concessionaire is installing new crushers in (i) Hassan district (private quarry); (ii) Mysore district (government quarry). Crusher 1 & 2: Permission from PCB is pending. Supporting documents for crusher 1 & 2 includes: NOC from Village Panchayat. Conditionally accepted based on submission of all applicable permits to KRDCL before carrying out crushing operations.
3	License for use of explosive from the office of Explosives controller	Conditionally Fulfilled	Valid license to possess explosives is pending Supporting documents so far received includes; License to transport explosives and Licensee to carry out blasting operations. Conditionally accepted based on submission of all applicable permits to KRDCL before using explosives.
4	Permission for drawing water from bore well / pond / river from Village Panchayat / Irrigation Department as applicable	Conditionally Fulfilled	Permission for drawing water from bore well from Village Panchayat and agreement with private land owner to supply the water from his own borewell is pending. Conditionally fulfilled subject to submission of such permits to KRDCL before drawing of water from any bore well/ pond for the project.
5	License for Inspector of factories or other competent authority for setting up Batching Plant	Conditionally Fulfilled	Permission from PCB, Permission from Village Panchayat, and Permission from Dept of Factory and Boiler are pending. Conditionally fulfilled subject to submission of such permits to KRDCL before the operations of Batching Plants.
6	Consent for Establishment and Operation of Asphalt Plant, WMM Plant and Concrete Batching Plant from State Pollution Control Board	Conditionally Fulfilled	Permission from PCB and Village Panchayat is pending for establishment and operations of Asphalt plant, WMM Plant and Concrete Batching Plant. Conditionally fulfilled subject to submission of Village Panchayat permission to KRDCL before the operations of Asphalt plant and WMM plant.

Appendix 3.29 - DHPTL: Summary of approval and licences (2/3)

Sr. No.	Approvals	Permit Status	Comments
7	Borrow Earth		
	i) Permission required from Village Panchayat and owner of the	Conditionally	Permission from Village Panchayat & Private land owner is pending.
	land in case of private land;	Fulfilled	Alternatively, concessionaire has applied for permission to tahsildar for sand quarry from the nearby canal area.
			Conditionally accepted; subject to submission of applicable permits before using the borrow area.
	ii) Permission from Local Municipalities and Development Authorities;	Fulfilled	Concessionaire has obtained permission from Taluk Executive Magistrate, Received from Office of Tahsildar, Arakalgud Taluk.
			Accepted based on rationale provided by concessionaire, but subject to periodic verification by IE.
8	Permission of State Forest Department for cutting of trees, if any	Fulfilled	Accepted; The same is responsibility of Authority subject to provision of clause 11.4 of CA.
9	Ministry of Finance / RBI		
	i) Approval for foreign investment and foreign loans, if required;	Fulfilled	Concessionaire has represented that there is no foreign investment in this project and no foreign currency loans are proposed at this stage. In view of this no approval has been sought from RBI as none is
			required at this stage. We will seek approval of RBI if at all an external commercial borrowing is proposed in the future. Conditionally accepted, based on the rationale provided by the concessionaire. However, concessionaire shall have the responsibility of informing Authority and IE, and submitting required permits if foreign investments /foreign currency loan is proposed at any stage during concession period.
	 ii) Approval for import of equipment and machinery for construction and operation, if required; 	Fulfilled	Concessionaire has represented that separate request for specific approval shall be obtained as and when machinery is actually purchased. Accepted; subject to periodic verification of the same by IE.
	iii) Exemption of Excise Duty on construction materials, if required;	Fulfilled	The concessionaire has requested for exemption of Excise duty. Conditionally Accepted, subject to verification and certification of quantities & legitimacy by IE in due course.
10	Department of Telecommunication		
	 i) Permission / clearance for setting up of wireless system, if required; 	Fulfilled	Concessionaire has represented that they don't propose to use wireless system. Hence, permission & clearance is not required. Accepted based on rationale provided by concessionaire. However, concessionaire shall have the sole responsibility of informing the Authority and submitting such permits if such systems are envisaged at any stage during concession period.
	ii) Clearance / permission for the use of optical fibre cables of Department of Telecommunication, if required;	Fulfilled	Concessionaire has represented that they don't propose to use optical fibre cables. Hence, permission & clearance is not required. Accepted based on rationale provided by concessionaire. However, concessionaire shall have the sole responsibility of informing the Authority and submitting such permits if such systems are envisaged at any stage during concession period.

Appendix 3.29 - DHPTL: Summary of approval and licences (3/3)

Sr. No.	Approvals	Permit Status	Comments		
11	<u>Electricity</u>				
	i) Permission required from State Electricity Board (SEB) and	Conditionally	Permission from State Electricity Board (SEB) and Consent from		
	Consent from State Pollution Control Board for installation of	Fulfilled	State Pollution Control Board for installation of Diesel Generator is pending.		
	Diesel Generator (DG);		Conditionally subject to submission of such permits to KRDCL before the installation of DG.		
	ii) Permission for electrical connection, if power source is	Fulfilled	Concessionaire has proposed that they will be using DG set.		
	available;		Accepted subject to periodic verification by IE on actual ground conditions during construction.		
12	Sewage Lines and Water Mains				
	i) Permission from local Municipalities and Development	Fulfilled	Concessionaire has obtained permission from Taluk Executive Magistrate, Received from Office of		
	Authorities		Tahsildar, Arakalgud Taluk.		
			Accepted based on rationale provided by concessionaire, but subject to periodic verification by IE.		
13	Any other permits or clearances required under Applicable Laws	Fulfilled	Accepted subject to periodic verification by IE on actual ground conditions during construction.		
14	Applicable Permits, as required, relating to environmental protection and conservation shall have been procured by the Authority as a Condition Precedent.	Fulfilled	Accepted subject to periodic verification by IE on actual ground conditions during construction.		

Appendix 3.30 - DHRTL: Summary of approval and licences (1/3)

I have been provided with the supplementary agreement entered with the Governor of Karnataka, which stated that all listed approvals therein are in place. It is to be noted that I was provided with only few documents (like NOC from Tehsildar, NOC from Gram Panchayat for installation of crusher plant, permission from KSPCB for construction of temporary camp and shed) to verify this permit status. However, SPV has received PCOD/COD and has also started receiving annuity payments.

Sr. No.	Approvals	Permit Status	Comments
1	Permission for new quarries from Department of Mines and Geology, State Pollution Control Board, land conversion from State Revenue Department and District Administration. If mining area comes under forest land, permission from State Forest Department	Conditionally fulfilled	Concessionaire has identified 3 quarries for the project, i.e. (i) Hirebudihal (government quarry); (ii) Hamsabhavi (private quarry); (iii) Kusagar (private quarry). Permission from Department of Mines & Geology and land conversion permission for development of quarry is pending with the District Commissioner. NOC form the Village Panchayat have been received, permission from PCB haveri has been received for Hamsabhavi quarry. Conditionally, accepted based on submission of all applicable permits to KRDCL before carrying out quarrying operations.
2	Permission of Village Panchayat and Pollution Control Board for and installation of crushers	Conditionally fulfilled	Concessionaire is installing new crusher and a mobile crusher near Hamsabhavi. Permission from PCB is pending. Supporting documents for crusher 1 & 2 includes: NOC from Village Panchayat. Conditionally accepted based on submission of all applicable permits to KRDCL before carrying out crushing operations.
3	License for use of explosive from the office of Explosives controller	Conditionally Fulfilled	Valid license to possess explosives, transport explosives and carry out blasting operations is pending. Conditionally accepted based on submission of all applicable permits to KRDCL before using explosives.
4	Permission for drawing water from bore well / pond / river from Village Panchayat / Irrigation Department as applicable	Fulfilled	Agreement with private land owner to supply the water from his own borewell is received.
5	License for Inspector of factories or other competent authority for setting up Batching Plant	Conditionally Fulfilled	Permission from PCB and Village Panchayat is received. Permission from Dept of Factory and Boiler is pending. Conditionally fulfilled subject to submission of such permits to KRDCL before the operations of Batching Plants.
6	Consent for Establishment and Operation of Asphalt Plant, WMM Plant and Concrete Batching Plant from State Pollution Control Board	Fulfilled	Permission from PCB and Village Panchayat for establishment and operations of Asphalt plant, WMM Plant and Concrete Batching Plant have been received.

Appendix 3.30 - DHRTL: Summary of approval and licences (2/3)

Sr. No.	Approvals	Permit Status	Comments
7	Borrow Earth		
	i) Permission required from Village Panchayat and owner of the land in case of private land;	Conditionally Fulfilled	Permission from Village Panchayat & Private land owner is pending. Alternatively, concessionaire has applied for permission to tahsildar for sand quarry from the nearby canal area. Conditionally accepted; subject to submission of applicable permits before using the
	ii) Permission from Local Municipalities and Development Authorities;	Fulfilled	borrow area. Concessionaire has obtained permission from Taluk Executive Magistrate, Received from Office of Tahsildar, Arakalgud Taluk. Accepted based on rationale provided by concessionaire, but subject to periodic verification by IE.
8	Permission of State Forest Department for cutting of trees, if any	Fulfilled	Accepted; The same is responsibility of Authority subject to provision of clause 11.4 of CA.
9	Ministry of Finance / RBI		
	i) Approval for foreign investment and foreign loans, if required;	Fulfilled	Concessionaire has represented that there is no foreign investment in this project and no foreign currency loans are proposed at this stage. In view of this no approval has been sought from RBI as none is required at this stage. We will seek approval of RBI if at all an external commercial borrowing is proposed in the future. Conditionally accepted, based on the rationale provided by the concessionaire. However, concessionaire shall have the responsibility of informing Authority and IE, and submitting required permits if foreign investments /foreign currency loan is proposed at any stage during concession period.
	ii) Approval for import of equipment and machinery for construction and operation, if required;	Fulfilled	Concessionaire has represented that separate request for specific approval shall be obtained as and when machinery is actually purchased. Accepted; subject to periodic verification of the same by IE.
	iii) Exemption of Excise Duty on construction materials, if required;	Fulfilled	The concessionaire has requested for exemption of Excise duty . Conditionally Accepted, subject to verification and certification of quantities & legitimacy by IE in due course.
10	Department of Telecommunication		
	 i) Permission / clearance for setting up of wireless system, if required; 	Fulfilled	Concessionaire has represented that they don't propose to use wireless system. Hence, permission & clearance is not required. Accepted based on rationale provided by concessionaire. However, concessionaire shall have the sole responsibility of informing the Authority and submitting such permits if such systems are envisaged at any stage during concession period.
	ii) Clearance / permission for the use of optical fibre cables of Department of Telecommunication, if required;	Fulfilled	Concessionaire has represented that they don't propose to use optical fibre cables. Hence, permission & clearance is not required. Accepted based on rationale provided by concessionaire. However, concessionaire shall have the sole responsibility of informing the Authority and submitting such permits if such systems are envisaged at any stage during concession period.

Appendix 3.30 - DHRTL: Summary of approval and licences (3/3)

Sr. No.	Approvals	Permit Status	Comments
11	<u>Electricity</u>		
	i) Permission required from State Electricity Board	Conditionally	Permission from State Pollution Control Board for installation of Diesel Generator is
	(SEB) and Consent from State Pollution Control	Fulfilled	received.
	Board for installation of Diesel Generator (DG);		Permission from State Electricity Board (SEB) is pending.
			Conditionally subject to submission of such permits to KRDCL before the installation of DG.
	ii) Permission for electrical connection, if power	Fulfilled	Concessionaire has proposed that they will be using DG set.
	source is available;		Accepted subject to periodic verification by IE on actual ground conditions during construction.
12	Sewage Lines and Water Mains		
	 i) Permission from local Municipalities and Development Authorities 	Fulfilled	Concessionaire has obtained permission from Taluk Executive Magistrate, Received from Office of Tahsildar, Arakalgud Taluk.
			Accepted based on rationale provided by concessionaire, but subject to periodic verification by IE.
13	Any other permits or clearances required under Applicable Laws	Fulfilled	Accepted subject to periodic verification by IE on actual ground conditions during construction.
14	Applicable Permits, as required, relating to environmental protection and conservation shall have been procured by the Authority as a Condition Precedent.	Fulfilled	Accepted subject to periodic verification by IE on actual ground conditions during construction.

Appendix 3.31 – JDTL: Summary of approval and licences (1/2)

Sr. No.	Approvals	Date of Issue	Validity	Issuing Authority
1	Other permits / clearances		-	
	Temporary permit and environmental clearance for soil excavation - Awan	9-Mar-17	-	District Environment Impact Assessment Authority
	Temporary permit and environmental clearance for soil excavation - Ladpur	9-Mar-17	-	District Environment Impact Assessment Authority
	Temporary permit and environmental clearance for soil excavation - Pagara	15-Jun-17	-	District Environment Impact Assessment Authority
2	Permission of State government for drawing water from river/reservoir			
	Water Permission	10-Jun-16	09-Jun-18	Office of Executive Engineer, Water Resource Division, Raghogarh
				Guna
3	Clearing of Pollution control board for Stone Crusher, DLC, RMC			
	Consent to Establish - setting up of industrial plant/activities at village Gader	3-Jun-16	2-Jun-21	M.P. Pollution Control Board - Guna
	Consent to operate - Stone Boulder	14-Feb-17	21-Apr-18	M.P. Pollution Control Board - Guna
	Consent to operate - RMC, Hot Mix, Stone Gitti, WMM	26-Sep-16	31-Jul-17	M.P. Pollution Control Board - Guna
4	Permission of Village Panchayat and Pollution control board for			
	installation of crushers, shed and camp			
	NOC from Village Panchayat	16-Apr-16	-	Gram Panchayat - Khejda Kalan
	NOC from Village Panchayat	28-Jan-17	-	Gram Panchayat - Raghogarh
5	Labour License			
	Labour License (400 workers)	11-Jul-16	10-Jul-17	GOI, Ministry of Labour and Employment

Appendix 3.31 – JDTL: Summary of approval and licences (2/2)

. No	. Approvals	Date of Issue	Validity	Issuing Authority
6	Permission of the State Government for extraction of boulders from			
	<u>quarry</u>			
	Approval for temporary excavation of stone	22-Apr-16	-	Office of the Collector (Minerals), Guna District
	Temporary license for Stone/Ballast Excavation - Awan	20-Apr-17	-	Office of the Collector (Minerals), Guna District
	Temporary license for Stone/Ballast Excavation - Borkheda	20-Apr-17	-	Office of the Collector (Minerals), Guna District
	Temporary license for Stone/Ballast Excavation - Khejda	20-Apr-17	-	Office of the Collector (Minerals), Guna District
	Temporary license for Stone/Ballast Excavation - Ladpur	20-Apr-17	-	Office of the Collector (Minerals), Guna District
	Temporary license for Stone/Ballast Excavation - Pagara	16-Jun-17	-	Office of the Collector (Minerals), Guna District
	Temporary license for Stone/Ballast Excavation - Ramdi	16-Jun-17	-	Office of the Collector (Minerals), Guna District
	NOC for soil excavation	24-May-17	-	Office of the Collector (Minerals), Guna District
	NOC for soil excavation	26-Jan-17	-	Gram Panchayat, Awan
	NOC for stone quarrying	-	-	Gram Panchayat, Panj
	Transportation Permission of stone and soil - Raghogarh	26-Jan-17	-	Gram Panchayat - Raghogarh
	Transportation Permission of stone - Panj	26-Jan-17	-	Gram Panchayat - Panj
	Transportation Permission of stone - Hazratpur	3-May-17	2 months	Office of the Collector (Minerals), Guna District
	Transportation Permission of stone - Borkheda	24-May-17	2 months	Office of the Collector (Minerals), Guna District
	Transportation Permission of stone - Awan	13-Feb-17	2 months	Office of the Collector (Minerals), Guna District
	Transportation Permission of stone - Soti	13-Feb-17	2 months	Office of the Collector (Minerals), Guna District
	Transportation Permission of stone - Borkheda	30-Mar-17	2 months	Office of the Collector (Minerals), Guna District
	Transportation Permission of stone - Sujal Garh	22-Apr-17	2 months	Office of the Collector (Minerals), Guna District
7	License for use of explosives			
	Blasters certificate of competency to Rajbeer Singh restricting to mines having opencast workings only.	1-May-15	-	Board of Mining Examinations, govt. of India
	License is granted to M/s Pitambra Explosive which is valid for nitrate mixture, safety fuse, detonating fuse, detonators.	1-Jan-14	31-Mar-19	Petroleum and Explosives Safety Organisation, Govt. of India
	License is granted to M/s Pitambra Explosive which is valid for nitrate mixture, safety fuse, detonating fuse, detonators.	15-Jan-14	31-Mar-18	Petroleum and Explosives Safety Organisation, Govt. of India
	License is granted to M/s Pitambra Explosive which is valid for nitrate mixture, safety fuse, detonating fuse, detonators.	7-Apr-16	31-Mar-21	Petroleum and Explosives Safety Organisation, Govt. of India

Appendix 3.32 - SUIPL: Summary of approval and licences

Sr. No.	Approvals	Date of Issue	Validity	Issuing Authority
1	Permission of state government for cutting of			
	<u>trees</u>			
	Permission for cutting tress for obstruction in the	3-Jan-08	-	Additional Collector, Mansaur
	widening of the route			

Appendix 4A – Summary of Arbitration Matters (1/4)

Sr. No	SPV	Initiated by	Against	Pending Before	Details of the case	Amount Involved (INR Million)
1	DHPTL	DBL Hassan Periyapatna Toll ways Limited	Kamataka Road Development Corporation Limited	Dispute Resolution Board (DRB)	Background of the case: Notice of invoking Arbitration under clause 44.1.1 of the Concession Agreement dated 16 December 2015 was sent by the SPV on 17 September 2019 for adjudication of the dispute due to numerous/delays/omissions/breaches on part of Authority such as Authority's failure in handing over of encumbrance free ROW, delay in release of performance security, withholding of and deductions from annuity payments, withholding from lump sump payment, deduction of labour welfare fund from Annuity Payment, delay in payment of bonus, damages for occurrence of unusual floods, restoration charges of damages caused by external agencies for laying new utility and others losses were inflicted on the Concessionaire. Current Status: Settled through DRB on 26.08.2022.	146.7
2	DHRTL	. DBL Hirekerur Ranibenur Toll ways Limited	Karnataka Road Development Corporation Limited	Dispute Resolution Board (DRB)	Background of the case: Notice of invoking Arbitration under clause 44.1 of the Concession Agreement dated 16 December 2015 was sent by the SPV on 18 August 2020 for adjudication of the dispute due to numerous/delays/omissions/breaches on part of Authority such as Authority's failure in handing over of encumbrance free ROW, delay in release of performance security, withholding of and deductions from annuity payments, withholding from lump sump payment, deduction of labour welfare fund from Annuity Payment, delay in payment of bonus, damages for occurrence of unusual floods, restoration charges of damages caused by external agencies for laying new utility and others losses were inflicted on the Concessionaire. Current Status: Settled through DRB on 21.07.2022.	97.4
3	DMHTL	Harpanhalli Toll	Karnataka Road Development Corporation Limited	Dispute Resolution Board (DRB)	Background of the case: Notice of invoking Arbitration under clause 44.1 of the Concession Agreement dated 16 December 2015 was sent by the SPV on 18 August 2020 for adjudication of the dispute due to numerous/delays/omissions/breaches on part of Authority such as Authority's failure in handing over of encumbrance free ROW, delay in release of performance security, withholding of and deductions from annuity payments, withholding from lump sump payment, deduction of labour welfare fund from Annuity Payment, delay in payment of bonus, damages for occurrence of unusual floods, restoration charges of damages caused by external agencies for laying new utility and others losses were inflicted on the Concessionaire. Current Status: Settled through DRB on 27.06.2022.	70.5

Appendix 4A – Summary of Arbitration Matters (2/4)

Sr. No S	PV	Initiated by	Against	Pending Before	Details of the case	Amount Involved (INR Million)
4 [DLSHL	DBL Lucknow- Sultanpur Highways Limited	National Highway Authority of India	Mediator/Conciliat or	Background of the case: Notice of Dispute dated 23 June 2016 was sent by the SPV under clause 38.1 of the Concession Agreement dated 24 October 2016 and request to initiate the Conciliation procedure in accordance with the procedure laid down under clause 38.2 in respect of the claims due to delay in execution of Concession Agreement and declaration of Appointed Date, delay in fulfilment of conditions precedent, failure of Authority to provide encumbrance free ROW, delay in payment of Annuity, Bonus and Milestone payments, claim under change in law due to GST,claims due to Change of Scope and deductions from MPC's. Current Status: Settlement Agreement signed on 01.09.2022.	103.40
5 [DTAHL	DBL Tuljapur- Ausa Highways Limited	National Highway Authority of India	Mediator/Conciliat or	Background of the case: Notice of Dispute under Clause 38.1 of the Concession Agreement dated 01 May 2017 was sent by the SPV on 18 March 2020 and request to initiate the Conciliation procedure in accordance with the procedure laid down under Clause 38.2 for claims was made due to delay in execution of Concession Agreement and declaration of Appointed Date, failure of Authority to provide encumbrance free ROW, Payment of Annuity, Bonus and Milestone payments as per revised bid Project cost, delay in release of milestone payment, delay in release of bonus payment, arbitrary de-scoping of avenue plantation work, Change of Scope, Arbitrary deductions made from Annuity payments.	
					<u>Current Status:</u> The Concessionaire has served Notice of Arbitration as per the provisions of Article-38 of Concession Agreement on 06.07.2023. NHAI to appoint its Arbitrator within 30 days.	
6	JDTL	Jalpa Devi Toll ways Limited	National Highway Authority of India	Mediator/Conciliat or	Background of the case: Notice of Dispute under Clause 44.1.1 of the Concession Agreement dated 21 September 2015 was sent by the SPV on 28 November 2020 and request to initiate the procedure in accordance with the procedure laid down under Clause 44.2 for claims was made due to delay in execution of Concession Agreement, delay in providing encumbrance free ROW, Change of Scope, Change in Law and imposition of GST.	
					<u>Current Status:</u> Settlement talks are continuing with NHAI.	
7 [DMSTL	Madhya Pradesh Road Development Corporation	M/s DBL Mundi- Sanawad Tollways Ltd.	District & Sessions Court Bhopal	Background of the case: Concessionaire has claimed that there was an incorrect declaration of the appointed date by the Authority which resulted into revised payment of bonus and accordingly, damages under Clause. 4.2,10.3.2 and Clause 10.3.4, payment of damages due to non handing over of ROW i.e. claim for idling of resources. The Award was issued on 13 November 2015. Filed an application for Execution of Award in the District Court on 29 March 2016.	
					<u>Current Status:</u> The proceedings are pending in the court and the next hearing date is 18 Aug 2023.	
8 D	MYHPL	DBL Mahagaon Yavatmal Highways Private Limited	National Highway Authority of India	Mediator/Conciliat or	Background of the case: Notice of Dispute under Clause 38.1 of the concession agreement dated 09.06.2017 and request to initiate the Conciliation procedure in accordance with the procedure laid down under Clause 38.2 claims due to Delay in execution of concession agreement and declaration of appointed date, failure of Authority to provide encumbrance free ROW, Pyament of Annuity, Bonus and Milestone payments as per revised bid Project cost.	1440
					<u>Current Status</u> : The Concessionaire has served Notice of Arbitration as per the provisions of Article-38 of Concession Agreement on 06.07.2023. NHAI to appoint its Arbitrator within 30 days.	

Appendix 4A – Summary of Arbitration Matters (3/4)

Sr. No	SPV	Initiated by	Against	Pending Before	Details of the case	Amount Involved (INR Million)
9	DYWHPL	DBL Yavatmal Wardha Highways Private Limited	National Highway Authority of India	Mediator/Conciliato r	Background of the case: Notice of Dispute under Clause 38.1 of the concession agreement dated 09.06.2017 and request to initiate the Conciliation procedure in accordance with the procedure laid down under Clause 38.2 claims due to Delay in execution of concession agreement and declaration of appointed date, failure of Authority to provide encumbrance free ROW, Pyament of Annuity, Bonus and Milestone payments as per revised bid Project cost. Current Status: The Concessionaire has served Notice of Arbitration as per the provisions of Article-38 of	620.50
					Concession Agreement on 06.07.2023. NHAI to appoint its Arbitrator within 30 days.	
10	DWBHPL	DBL Wardha Butibori Highways Private Limited	National Highway Authority of India	Mediator/Conciliato r	Background of the case: Notice of Dispute under Clause 38.1 of the concession agreement dated 09.06.2017 and request to initiate the Conciliation procedure in accordance with the procedure laid down under Clause 38.2 claims due to Delay in execution of concession agreement and declaration of appointed date, failure of Authority to provide encumbrance free ROW, Pyament of Annuity, Bonus and Milestone payments as per revised bid Project.	443.40
					<u>Current Status:</u> The Concessionaire has served Notice of Arbitration as per the provisions of Article-38 of Concession Agreement on 06.07.2023. NHAI to appoint its Arbitrator within 30 days.	
11	Sitamau	DBL Sitamau- Suwasara Tollways Ltd	Madhya Pradesh Road Development Corporation	District & Sessions Court Bhopal	Background of the case: The Claimant submitted its claim for the loss of revenue due to shifting of Toll Plaza from KM 19+600 to KM 4+500 KM and another claim on account of cost of construction of new Toll Plaza at the location KM 4+500KM. With regard to Claim 1, the Respondent submitted that the claim is overvalued and is not maintainable because the Respondent never stopped toll collection at KM 4+500. The issues in the Arbitration were as follows: 1) Whether the Claimant is entitled to decide the location of Toll Plaza as per Concession Agreement? 2) & 3) Whether the shifting of Toll Plaza, as envisaged by the Claimant, is permissible as per the provisions of Concession Agreement? and whether the Claimant is entitled to shift the Toll Plaza from KM 4+500 to KM 19+600? In the light of the above issues, the Award by Arbitrators was issued on 20 March 2015 wherein the Arbitrator concluded that the claims submitted by the Claimant are baseless, on wrong assumptions, not supported by any conclusive documents and against the provisions of Concession Agreement and hence, all the claims are rejected except the avoidable expenditure incurred by the Claimant to some extent for construction of two Toll Plazas instead of one. Also, the Arbitrators allowed the Claimant to collect Toll for an extended period of 180 days over and above the period to which he is already entitled to collect but no clarified that no annuity shall be payable on account of extension in the period of Toll Collection. The Claimant not satisfied with the decision of the Arbitration filed an appeal to challenge the award in District Court on 17 June.2015. Current Status: The matter is currently pending and the next hearing date is 29 Sep 2023.	
12	Sitamau	Madhya Pradesh Road Development Corporation	DBL Sitamau- Suwasara Tollways Ltd	District & Sessions Court Bhopal		

Appendix 4A – Summary of Arbitration Matters (4/4)

Sr. No	SPV	Initiated by	Against	Pending Before	Details of the case
13	DMSTL	M/s DBL Mundi Sanawad Toll ways Ltd	M.P.Road Development Corporation Ltd.	Distrit Court	Background of the case: DBL filed the claim amounting to Rs 7.21 Cr on account of Appointed Date declared by the Authority without fulfilling the condition precedents as envisaged in Clause 4.1.2., damages due delay in handing over of vacant ROW within stipulated time and idling of manpower and machinery. Arbitral Tribunal passed the award in favour of DBL amounting to Rs. 5.22 Cr + interest. Application for execution of award is filed by the DBL.
14	DUNTL	M.P.Road Development Corporation Ltd.	M/s DBL Uchera Naagod Toll ways	Distrit Court	Current Status: Currently pending for payment of stamp duty. Next Date of hearing 21 Aug 2023 Background of the case: DBL filed claims pertaining to non handing of vacant ROW, Maintenance cost during development period, COS, delay in fulfilment of condition precedent amounting to Rs 13.85. Award issued by the tribunal in favour of DBL amounting to Rs. 7.88 Cr. Application challenging award in favour of DBL was filed by the MPRDC. Current Status: Currently there is no development in the case, only court hearings are pursuing. Next date of hearing 29 Sep 2023
15	DUNTL	M/s DBL Uchera Naagod Toll ways Limited	M.P.Road Development Corporation Ltd.	Distrit Court	Background of the case: DBL filed claims pertaining to non handing of vacant ROW, Maintenance cost during development period, COS, delay in fulfilment of condition precedent amounting to Rs 13.85. Award issued by the tribunal in favour of DBL amounting to Rs. 7.88 Cr. Application for execution is filed in the District Court. Current Status: Currently there is no development in the case, only court hearings are pursuing. Next date of hearing 11 Aug 2023.
16	DSSTL	M/s DBL Silwani Sultanganj Toll ways Ltd.	M.P.Road Development Corporation Ltd.	Distrit Court	Background of the case: DBL filed the claim of Rs. 15.81 Cr.regarding payment of Bonus and Annuity Payment from 1st COD. Arbitration Tribunal rejected the claims of DBL and passed the Award issued on 10.8.2016 which was in favour of MPRDC. Challenge of award filed by DBL on 9.12.2016 in District Court. Current Status: Currently there is no development in the case, only court hearings are pursuing.
17	DBSTL	M/s DBL Betul Sarni Toll ways Limited	M.P.Road Development Corporation Ltd.	Madhyastham Adhikaran	Background of the case: Non availability of working ROW, non fulfillment of Condition Precedent, discrepancy in payment of Annuty and Bonus, discrepancy in payment of IE remuneration and change in composition of Pavement crust from CTB layer conventional method and interest. DBL claim 67.71 Cr. Current Status: Submission of Affidavit. Next date of hearing 04th Aug 2023.
18	STNTL	M/s DBL Tikamgarh Nowgaon Toll ways Limited	M.P.Road Development Corporation Ltd.	Madhyastham Adhikaran	Background of the case: Change of composition of pavement crust from CTB layer to conventional method and interest. DBL claim amount 13.95 Cr. Current Status: For consideration of the petitioners (DBL) affidavit to prove the remaining denied documents. Next date of hearing 04th Aug 2023.

Appendix 4B - Summary of Tax Assessments

The Investment Manager informed us that all the below open matters are pending at Assessing Officer level. None of the matters are pending at CIT (A), ITAT, High Court or Supreme Court level. The Investment Manager also informed us that as per SASHA, DBL would indemnify the SPVs against any financial losses suffered or incurred in connection with any pending or threatened claims against the SPVs for eight (8) years.

Sr. No.	SPV Name	AY	Section	Date of document submitted to IT authority
1	DBL Nadiad Modasa Tollways Limited	AY 2022-23	143(2)	04-07-2023
2	DBL Mundi Sanawad Tollways Limited	AY 2022-23	143(2)	04-07-2023
3	DBL Jaora Sailana Tollways Limited	AY 2022-23	143(2)	04-07-2023
4	DBL Betul Sarani Tollways Limited	AY 2022-23	143(2)	04-07-2023
5	DBL Patan Rehli Tollways Limited	AY 2022-23	143(2)	04-07-2023
6	Jalpa Devi Tollways Limited	AY 2022-23	143(2)	04-07-2023
7	DBL Lucknow Sultanpur Highways Limited	AY 2022-23	143(2)	30-06-2023
8	DBL Kalmath Zaraph Highways Limited	AY 2022-23	143(2)	30-06-2023
9	DBL Mahagaon Yavatmal Highways Private Limited	AY 2022-23	143(2)	30-06-2023
10	DBL Yavatmal Wardha Highways Private Limited	AY 2022-23	143(2)	30-06-2023
11	DBL Wardha Butibori Highways Private Limited	AY 2022-23	142(1)	07-07-2023
12	DBL Tuljapur Ausa Highways Limited	AY 2022-23	143(2)	30-06-2023
13	DBL Anandapuram Annakapalli Highways Pvt Ltd	AY 2022-23	142(1)	22-06-2023
14	DBL Byrapura Challakere Highways Private Limited	AY 2022-23	143(2)	02-06-2023

Source: Investment Manager

<<End of Report>>

ANNEXURE E

Revenue of the InvIT, project-wise:

Amounts in Lakhs

	FY 21-22		FY 22-23		FY 23-24 (U	_
					September 2	(3)
Name of the entities	Revenue	Revenue	Revenue	Revenue	Revenue	Revenue
	from	(Including	from	(Including	from	(Including
	Operations	other	Operations	other income)	Operations	other
		income)				income)
Kalmath Zarap	5,327.48	5,339.30	8,254.10	8,280.28	3,379.72	3,391.93
Lucknow Sultanpur	8,018.49	8,055.87	16,501.76	16,572.87	8,060.09	8,142.00
Mahagaon Yavatmal	5,403.79	5,431.15	11,545.52	11,577.15	5,503.22	5,541.66
Tuljapur Ausa	4,042.19	4,055.76	4,088.52	4,120.35	9,302.77	9,324.56
Wardha Butibori	5,307.26	5,349.74	10,694.40	10,739.28	5,076.67	5,107.14
Yavatmal Wardha	4,668.17	4,684.46	10,108.29	10,159.33	5,019.15	5,040.40
Jalpa Devi	7,375.40	7,410.04	15,370.12	15,445.64	8,461.36	8,504.88
Suryavanshi	659.42	663.34	777.61	783.60	400.07	402.2
Nadiad	1,805.44	1,840.89	1,541.41	1,570.29	660.18	670.86
Jaora	1,582.22	1,612.48	1,416.21	1,436.94	637.01	650.00
Bankhlafata	1,205.65	1,231.49	1,068.15	1,078.00	476.28	488.46
Mundargi	3,014.71	3,037.95	3,114.17	3,122.13	1,277.26	1,281.24
Hassan	2,241.95	2,249.35	4,726.89	4,751.10	1,745.04	1,757.49
Hirekerur	3,278.48	3,484.84	3,544.71	3,552.76	1,377.71	1,381.74
Sardarpur	517.50	531.98	460.41	474.88	216.69	220.69
Silwani	1,382.83	1,405.53	1,174.69	1,184.87	571.55	575.81
Mundi	1,312.44	1,338.79	1,304.13	1,328.34	651.71	663.92
Sitamau	793.94	809.23	773.85	782.99	363.05	367.73
Uchera	1,498.99	1,526.08	1,421.77	1,445.28	699.53	706.64
Ashoknagar	722.97	741.25	668.13	692.28	312.49	321.91
Betul	2,935.74	2,975.25	2,833.95	2,862.51	1,348.55	1,364.53
Tikamgarh	1,585.88	1,616.90	1547.66	1612.05	770.40	789.88
Hata	1,257.58	1,265.52	1219.90	1227.71	606.34	616.91
Patan	3,286.51	3,342.91	3030.08	3055.54	1443.59	1456.26

Anandapuram	-	-	10795.83	10821.45	6,363.88	6,373.98
Gorhar Khairatunda	-	-	3509.02	3521.57	2,774.74	2,792.21
Sangli Borgaon	-	-	6772.86	6786.11	5,658.98	5,676.45
Bellary Byrapura	-	-	4546.71	4589.10	3,419.96	3,429.46
Chandhikole Bhadrak	-	-	-	-	2171.9	2171.19
Byrapura Challakere	-	-	-	-	2,269.67	2,485.58
Rewa Sidhi	-	-	-	-	1596.53	1596.68

Details of outstanding borrowings and deferred payments of InvIT including any credit rating(s), debt maturity profile, gearing ratios of the InvIT on a consolidated and standalone basis as at the end of the half year

Borrowings & repayment of borrowings:

Standalone: (Rs. in Lakhs)

Particulars	Opening Balance	Addition during the year	Repaid during the year	Closing Balance
Secured Loan	6,09,950.95	1,26,890.91	20,877.30	7,15,964.56

Consolidated: (Rs. in Lakhs)

Particulars	Opening Balance	Addition during the year	Repaid during the year	Closing Balance
Secured Loan	6,09,950.95	1,26,890.91	20,877.30	7,15,964.56
Unsecured Loan	-	-		-

Credit rating:

Shrem InvIT enjoys a long-term debt rating of AAA (Stable) by India Ratings and Research, a Fitch Group company, which signifies highest safety. This inter alia is on account robust cashflow cover, cash pooling benefit and structural features of InvIT.

Debt Maturity Profile:

Sr. No	Financial Year	Amount (Rs in Lakhs)
1	FY 2023-24	21,667.00
2	FY 2024-25	62,456.93
3	FY 2025-26	68,646.26
4	FY 2026-27	65,750.76
5	FY 2027-28	58,119.93
6	FY 2028-29	49,875.02
7	FY 2029-30	47,195.79
8	FY 2030-31	52,392.15
9	FY 2031-32	53,950.64
10	FY 2032-33	68,189.22
11	FY 2033-34	59,380.32
12	FY 2034-35	59,864.74
13	FY 2035-36	35,159.84
14	FY 2036-37	13,315.95
	Total Outstanding	7,15,964.56

GEARING RATIOS OF THE INVIT AS AT THE END OF THE HALF YEAR:

Consolidated

(Rs. in Lakhs)

Particular	Amount	Amount
Enterprise Value		12,83,350
Outstanding Debt (State Bank of India & Union Bank of India)	7,15,965	
Add: Deffered payment	16,682	
Less: Cash & Cash equivalent	(79,513)	
Net Debt at InvIT	6,53,134	6,53,134
Debt to Equity		1:0.51

The total operating expenses of the InvIT along with detailed break-up, including all fees and charges paid to the Investment Manager and any other parties, if any during the year:

OPERATING EXPENSES OF INVIT:

(Rs. in Lakhs)

	(Its. III Lawis)				
Sr. No.	Particular	Half Year ended	Year ended		
		September 30,	March 31, 2023		
		2023	,		
		2023			
(i)	Audit Fees	5.00	13.10		
· /					
(ii)	Legal & professional fees	97.47	982.22		
(iii)	Rent, Rates & Taxes	0.02	0.62		
<i>(</i> : \)) A C 11	0.70	12.07		
(iv)	Miscellaneous	0.79	12.07		
(v)	Other supportive expenses				
()	Other supportive expenses	_	-		
(vi)	Registration & Stamp Duty	0	1.67		
(11)	registration & Stamp Buty	o o	1.07		
(vii)	Insurance Expenses	2.00	4.28		
` ′	-				
(viii)	Interest on Statutory dues	-	-		
		40.00	• • • • •		
(ix)	Listing Fees	10.00	28.00		
()	L M E	000 22	1 247 00		
(x)	Investment Manager Fees	809.33	1,247.90		

Litigation involving the Associates of the Sponsor, Investment Manager and Project Manager, including the common associates of the Sponsor, the Investment Manager and the Project Manager.

Details of litigation involving the Associates of the Sponsor, is given here below:

- i. Vilas Shankar Dagade ("Complainant") filed an application before the Chief Judicial Magistrate, Pune, against Shrem Trading LLP and others ("Respondent"), for Rs. 2,47,50,000/-, pursuant to section 138 of the Negotiable Instruments Act, 1881. The Respondents had entered into an agreement for purchase of land parcel for a project near Pune. The Complainant were required to comply with some obligations and payment of balance consideration had to me made thereupon. Post-dated cheques were given in good faith. The Complainants wrongfully deposited the cheques and filed proceedings under sec 138 r/w 141 of Negotiable Instruments Act, 1881. The matter was being heard by the court and the Hon'ble court had directed the Respondents to deposit the amount claimed along with the interest. As per Order of Hon'ble court, the Respondents has made full payment on 24th February, 2023 by issuance of Demand Draft after deducting the advance of Rs. 50 lakh paid to the Complainant along with Pro-rata Interest but the same was not being accepted by the Complainant. Shrem Trading LLP and others, have challenged the Order pursuant to which, amount paid in District and Session Court, Pune. The matter is pending.
- ii. Ganesh Bandal and others ("Complainant") filed an application before the Chief Judicial Magistrate, Pune, against Shrem Trading LLP and others ("Respondent"). Respondent has purchased land from Bandal family i.e. complainant. The said land is now under dispute between Bandal family. The matter is being heard and currently pending.
- iii. The Authorities under the Benami Transactions (Prohibition) Act, 1988 ("Authorities") have filed a petition against Mr. Pravin Kumar Ostwal and Mr. Nitan Chhatwal ("Respondents") for the property related matter. The Respondents have approached the Appellate Tribunal for quashing the petition. The matter is currently pending.
- iv. Milan Ratilal Dodhia ("Petitioner") has filed a petition against Nitan Chhatwal, Smita Chhatwal and Hitesh Chhatwal ("Respondents") before the Metropolitan Magistrates Court, Vikhroli. The Respondents have approached the Magistrate Court for quashing the aforementioned petition on the ground that the matter has been wrongly filed against them. The matter is currently pending.

Further to above, during the half year ended 30th September,2023 the following matters were disposed of.

i. Vrushali Vilas Dagade ("Complainant") has filed an application before the Chief Judicial Magistrate, Pune, against Shrem Trading LLP and others ("Respondent"), for Rs. 1,98,000/, pursuant to section 138 of the Negotiable Instruments Act, 1881. The Respondents had entered into an agreement for purchase of land parcel for a project near Pune. The complainant were required to comply with some obligations and payment of balance consideration had to me made thereupon. Post-dated cheques were given in good faith. The Complainants wrongfully deposited the cheques and filed proceedings under sec 138 r/w 141 of Negotiable Instruments Act, 1881. The matter was being heard by the court and the Hon'ble court had directed the Respondents to deposit the amount claimed along with the

interest. The Respondents has made full payment on 24th February, 2023 by issuance of Demand Draft as per Order of Hon'ble court. The matter is disposed of as per Final Order Dated 31.08.2023.

- ii. Vilas Shankar Dagade ("Complainant") filed an application before the Chief Judicial Magistrate, Pune, against Shrem Trading LLP and others ("Respondent"), for Rs. 1,36,62,000/-, pursuant to section 138 of the Negotiable Instruments Act, 1881. The Respondents i.e. the sponsors had entered into an agreement for purchase of land parcel for a project near Pune. The Complainant were required to comply with some obligations and payment of balance consideration had to me made thereupon. Post-dated cheques were given in good faith. The Complainants wrongfully deposited the cheques and filed proceedings under sec 138 r/w 141 of Negotiable Instruments Act, 1881. The matter was being heard by the court and the Hon'ble court had directed the Respondents to deposit the amount claimed along with the interest. The Respondents has made full payment on 24th February, 2023 by issuance of Demand Draft as per Order of Hon'ble court. The matter is disposed of as per Final Order Dated 31.08.2023.
- Vilas Shankar Dagade ("Complainant") filed an application before the Chief Judicial Magistrate, Pune, against Shrem Trading LLP and others ("Respondent"), for Rs. 84,15,000/-, pursuant to section 138 of the Negotiable Instruments Act, 1881. The Respondents had entered into an agreement for purchase of land parcel for a project near Pune. The Complainant were required to comply with some obligations and payment of balance consideration had to me made thereupon. Post-dated cheques were given in good faith. The Complainants wrongfully deposited the cheques and filed proceedings under sec 138 r/w 141 of Negotiable Instruments Act, 1881. The matter was being heard by the court and the Hon'ble court had directed the Respondents to deposit the amount claimed along with the interest. The Respondents has made full payment on 24th February, 2023 by issuance of Demand Draft as per Order of Hon'ble court. The matter is disposed of as per Final Order Dated 31.08.2023.
- iv. Sunita Shankar Dagade ("Complainant") filed an application before the Chief Judicial Magistrate, Pune, against Shrem Trading LLP and others ("Respondent"), for Rs. 12.87,000/, pursuant to section 138 of the Negotiable Instruments Act, 1881. The Respondents had entered into an agreement for purchase of land parcel for a project near Pune. The Complainant were required to comply with some obligations and payment of balance consideration had to me made thereupon. Post-dated cheques were given in good faith. The Complainants wrongfully deposited the cheques and filed proceedings under sec 138 r/w 141 of Negotiable Instruments Act, 1881. The matter was being heard by the court and the Hon'ble court had directed the Respondents to deposit the amount claimed along with the interest. The Respondents has made full payment on 24th February, 2023 by issuance of Demand Draft as per Order of Hon'ble court. The matter is disposed of as per Final Order Dated 31.08.2023.
- v. Dhanashri Dagade ("Complainant") filed an application before the Chief Judicial Magistrate, Pune, against Shrem Trading LLP and others ("Respondent"), for Rs. 1,98,000/-, pursuant to section 138 of the Negotiable Instruments Act, 1881. The Respondents had entered into an agreement for purchase of land parcel for a project near Pune. The Complainant were required to comply with some obligations and payment of balance consideration had to me made thereupon. Post-dated cheques were given in good faith. The Complainants wrongfully deposited the cheques and filed proceedings under sec 138 r/w 141 of Negotiable Instruments Act, 1881. The matter was being heard by the court and the

Hon'ble court had directed the Respondents to deposit the amount claimed along with the interest. The Respondents has made full payment on 24th February, 2023 by issuance of Demand Draft as per Order of Hon'ble court. The matter is disposed of as per Final Order Dated 31.08.2023.

Risk Factors:

We have identified certain risk factors broadly mentioned below:

Risks relating to the Trust's business and industry:

- a. The Special Purpose Vehicles (SPVs/Project SPVs) have entered into concession agreements which contain certain onerous provisions and any failure to comply with such concession agreements could result in adverse consequences including penalties and the substitution of the concessionaire.
- b. In addition, the concession agreements also contain clauses which will allow a concessioning authority to step in, in place of a Project SPVs, in the event of a suspension or termination of the concession agreement. Further, in case of Project SPVs that have been granted concessions by the NHAI, according to the circular dated January 29, 2014 issued by the NHAI, the NHAI or the lenders of such Projects may substitute a Project SPV in the event that the Project SPV is in "financial default"; that is, for example, if the NHAI or the lenders of such Project have a reason to believe that a Project SPV is likely to face financial distress and is likely to default in its obligations under the terms of the relevant concession agreement. The NHAI may also impose a penalty on the defaulting Project SPV.
- c. Further, collection of tolls is subject to the regulations/policies issued by the Government.
- d. In the event that any change in law under a Project's concession agreement imposes a financial burden on the affected Project SPV, the Project SPV may be entitled to approach the relevant concessioning authority to amend its concession agreement or seek compensation such that the Project SPV is placed in its former financial condition. If compensation is sought under such provisions in the concession agreements, there is no assurance that the affected Project SPV will receive such compensation from the relevant concessioning authority in the amounts claimed, in a timely manner, or at all. This could have an adverse effect on the InvIT's financial performance.
- e. The form of the concession agreement has evolved in the previous decade and there is limited guidance available on the interpretation of the terms and conditions contained in such concession agreements. In addition, certain terms of the concession agreements are ambiguous and untested and accordingly, their interpretation by the relevant concessioning authorities may differ from that of the Project SPVs. In the event that the interpretation of the concession agreements is unfavorable to the Project SPVs, their business, financial condition and results of operations may be adversely affected.
- f. Every business is subject to inflation and interest rate risks, and we are not an exception.
- g. The Projects' revenues from tolls are subject to significant fluctuations due to changes in traffic volumes and the mix of traffic and a decline in traffic volumes could adversely affect their business prospects, financial condition, results of operations and their ability to make distributions.
- h. Leakage of the tolls collected on the toll-linked Projects may adversely affect the relevant Project SPVs' revenues and earnings.
- i. The Project SPVs have a limited period to operate the Projects as the concession periods granted to the Project SPVs are fixed.
- j. The Project SPVs, which are responsible for the operation and maintenance of the Projects under the respective concession agreements, may be directed by the relevant concessioning authority to undertake, and the Project SPVs will be obliged to perform, additional construction work.

- k. Newly constructed roads or existing alternative routes may compete with the Projects and result in the diversion of vehicular traffic and a reduction of tolls that the Project SPVs can collect.
- 1. The current insurance coverage for the Projects may not protect the Project SPVs from all forms of losses and liabilities associated with their businesses.
- m. The cost of repairing and refurbishing existing equipment for operating, maintaining and monitoring the Projects could be significant and could adversely affect the results of operations, cash flows and financial condition of the Project SPVs.
- n. The business and financial performance of the Trust, the operations of the Projects and any future projects that the Trust may acquire, are significantly dependent on the policies of, and relationships with, various government entities in India and could be affected if there are adverse changes in such policies or relationships.
- o. The Project SPVs, parties to the Trust and their respective associates are involved in legal proceedings, which if determined against such parties, may have an adverse effect on the reputation, business and results of operations of the Trust.
- p. The Project SPVs depend on the O&M Contractor to operate and maintain the Projects. Any delay, default or unsatisfactory performance by the O&M Contractor could adversely affect the Project SPVs' ability to effectively operate or maintain the Projects.
- q. The results of operations of the Project SPVs could be adversely affected by strikes, work stoppages or increased wage demands by the employees of the O&M Contractor or other sub-contractors.
- r. The use of additional leverage by the Investment Manager and the Trust are subject to risks.
- s. The actual performance of the Trust is subject to significant business, regulatory, and tax risks, uncertainties and contingencies that could cause actual results to differ materially.

Risks relating to our organization and structure:

- a. Changes in government regulation could adversely affect our profitability, prospects, results of operations and ability to make distributions to our Unitholders.
- b. We depend on the Investment Manager, the Project Manager, and the Trustee to manage our business and assets, and our financial condition, results of operations and cash flows and our ability to make distributions may be harmed if the Investment Manager, Project Manager, or the Trustee fail to perform satisfactorily. The rights of the Trust and the rights of the Unitholders to recover claims against the Project Manager, the Investment Manager or the Trustee may be limited.
- c. Information and the other rights of Unitholders under Indian law may differ from such rights available to equity shareholders of an Indian company or under the laws of other jurisdictions.
- d. The Trust has a limited number of listed peers undertaking similar lines of business for comparison of performance and therefore investors must rely on their own examination of the Trust for the purposes of investment in the Issue.
- e. The regulatory framework governing infrastructure investment trusts in India is relatively new and the interpretation and enforcement thereof involve uncertainties, which may have a material adverse effect on the ability of certain categories of investors to invest in the Units, our business, financial condition and results of operations and our ability to make distributions to the Unitholders.
- f. The reporting requirements and other obligations of infrastructure investment trusts are still evolving. Accordingly, the level of ongoing disclosures made to and the protection granted to our Unitholders may be more limited than those made to or available to

shareholders of a company that has listed its equity shares upon a recognised stock exchange in India.

Risks relating to the Units:

- a. The sale or possible sale of a substantial number of Units by the Sponsor in the public market following the lapse of its lock-in requirement as prescribed under the InvIT Regulations could adversely affect the price of the Units.
- b. The Units are being traded on the Stock Exchange since a limited period may not result in an active or liquid market for the Units.
- c. Market and economic conditions may affect the market price and demand for the Units.
- d. Any future issuance of Units by us may dilute investors' Unitholding. The sale or possible sale of a substantial number of Units by the Sponsor or another significant Unitholder could adversely affect the price of the Units.
- e. Rights of Unitholders under Indian law may be more limited than under the laws of other jurisdictions.

Risks relating to Indian Economy:

- a. We are exposed to risks associated with the road sector in India.
- b. Our performance and growth are dependent on the factors affecting the Indian economy.
- c. We may be exposed to variations in foreign exchange rates.
- d. A decline in India's foreign exchange reserves may reduce liquidity and increase interest rates in India, which could have an adverse impact on us.
- e. Change in social, economic, and political conditions of the country or/ and natural disasters could have a negative effect on our business.
- f. Any downgrading of India's debt rating by rating agencies could have a negative impact on our business.
- g. Financial instability in other countries may cause increased volatility in Indian financial markets.
- h. Significant differences exist between Ind AS and other accounting principles, such as IFRS, Indian GAAP and U.S. GAAP, which may be material to investors' assessments of our financial condition, result of operations and cash flows.
- i. Fluctuations in the exchange rate of the Indian Rupee with respect to the U.S. Dollar or other currencies could affect the foreign currency equivalent of the value of the Units and any distributions.

Risks relating to Taxation:

- a. Changes in legislation or the rules relating to tax regimes could materially and adversely affect our business, prospects and results of operations.
- b. Investors may be subject to Indian taxes arising out of capital gains on the sale of Units and on any dividend or interest component of any returns from the Units.
- c. The Trust and the Project SPVs may be subject to certain tax-related risks under the provisions of the IT Act.
- d. The Project SPVs enjoy certain benefits under Section 80-IA of the Income Tax Act in relation to the Project SPVs and any change in these tax benefits applicable to the Trust may adversely affect its results of operations.
- e. The income of the Trust in relation to which pass through status is not granted under the IT Act may be chargeable to Indian taxes.
- f. Depreciation may not be claimed on the capitalized cost of a road constructed on a BOT basis.